SFC

Internet-Draft

Intended status: Standards Track

Expires: August 16, 2014

M. Boucadair C. Jacquenet France Telecom R. Parker Affirmed Networks D. Lopez Telefonica I+D J. Guichard C. Pignataro Cisco Systems, Inc. February 12, 2014

Service Function Chaining: Framework & Architecture draft-boucadair-sfc-framework-02

Abstract

IP networks rely more and more on the combination of advanced functions (besides the basic routing and forwarding functions) for the delivery of added value services. This document defines a reference architecture and a framework to enforce Service Function Chaining (SFC) with minimum requirements on the physical topology of the network.

Requirements Language

The key words "MUST", "MUST NOT", "REQUIRED", "SHALL", "SHALL NOT", "SHOULD", "SHOULD NOT", "RECOMMENDED", "MAY", and "OPTIONAL" in this document are to be interpreted as described in RFC 2119 [RFC2119].

Status of This Memo

This Internet-Draft is submitted in full conformance with the provisions of BCP 78 and BCP 79.

Internet-Drafts are working documents of the Internet Engineering Task Force (IETF). Note that other groups may also distribute working documents as Internet-Drafts. The list of current Internet-Drafts is at http://datatracker.ietf.org/drafts/current/.

Internet-Drafts are draft documents valid for a maximum of six months and may be updated, replaced, or obsoleted by other documents at any time. It is inappropriate to use Internet-Drafts as reference material or to cite them other than as "work in progress."

This Internet-Draft will expire on August 16, 2014.

Copyright Notice

Copyright (c) 2014 IETF Trust and the persons identified as the document authors. All rights reserved.

This document is subject to BCP 78 and the IETF Trust's Legal Provisions Relating to IETF Documents

(http://trustee.ietf.org/license-info) in effect on the date of publication of this document. Please review these documents carefully, as they describe your rights and restrictions with respect to this document. Code Components extracted from this document must include Simplified BSD License text as described in Section 4.e of the Trust Legal Provisions and are provided without warranty as described in the Simplified BSD License.

Table of Contents

<u>1</u> .	Intr	roduction	<u>3</u>
1	<u>.1</u> .	On the Proliferation of Service Functions	<u>3</u>
1	<u>.2</u> .	Scope	<u>4</u>
1	<u>.3</u> .	Objectives	<u>4</u>
<u>1</u>	<u>.4</u> .	Assumptions	4
<u>1</u>	<u>.5</u> .	Rationale	<u>5</u>
<u>2</u> .	Terr	minology	<u>6</u>
<u>3</u> .		ctional Elements	7
<u>4</u> .	SFC	Provisioning	8
4	<u>.1</u> .	Assign Service Function Identifiers	8
4	<u>.2</u> .	Service Function Locator	8
4	<u>.3</u> .	Service Function Discovery	8
4	<u>.4</u> .	Building Service Function Maps	9
4	.5.	Building Service Function Chaining (SFC) Policy Tables .	9
<u>5</u> .	The	ory Of Operation	<u>11</u>
<u>5</u>	<u>.1</u> .	SFC Boundary Node	11
<u>5</u>	.2.	SFC Classifier	<u>11</u>
5	.3.	SFC Ingress Node	12
5	.4.	SFC Egress Node	13
5	<u>.5</u> .	SF Node	13
5	.6.	Intermediate Nodes	14
<u>6</u> .	Frag	gmentation Considerations	14
7.		ferentiated Services	14
8.	ECN	(Explicit Congestion Notification) Considerations	14
9.		ign Considerations	14
9		Transmit A SFC Map Index In A Packet	15
		.1. SFC Map Index	
9		Steer Paths To Cross Specific SF Nodes	
		loyment Considerations	
		Generic Requirements	

Boucadair, et al. Expires August 16, 2014 [Page 2]

	<u>LO.2</u> .	Deployment Models	 <u>16</u>
	10.2	<u>.1</u> . 1.1. Proxy Node for Legacy Service Functions	 <u>16</u>
1	L0.3.	On Service Function Profiles (a.k.a., Contexts)	 <u>17</u>
1	<u>LO.4</u> .	SF Node is also a Classifier	 <u>18</u>
1	LO.5.	SFs within the Same Subnet	 <u>19</u>
1	<u>LO.6</u> .	Service Function Loops	 <u>19</u>
1	<u>LO.7</u> .	Lightweight SFC Policy Table	 <u>20</u>
1	<u>10.8</u> .	Liveness Detection Of SFs By The PDP	 <u>21</u>
<u>11</u> .	. IANA	Considerations	 <u>21</u>
<u>12</u>	. Secur	rity Considerations	 <u>21</u>
<u>13</u>	. Contr	ributors	 <u>22</u>
<u>14</u>	. Ackno	owledgments	 <u>22</u>
<u> 15</u>	. Refer	rences	 <u>22</u>
1	<u>L5.1</u> .	Normative References	 <u>22</u>
1	<u> 15.2</u> .	Informative References	 22

1. Introduction

1.1. On the Proliferation of Service Functions

IP networks rely more and more on the combination of advanced functions (besides the basic routing and forwarding functions) for the delivery of added value services. Typical examples of such functions include firewall (e.g., [RFC6092]), DPI (Deep Packet Inspection), LI (Lawful Intercept) module, NAT44 [RFC3022], NAT64 [RFC6146], DS-Lite AFTR [RFC6333], NPTv6 [RFC6296], HOST_ID injection, HTTP Header Enrichment function, TCP tweaking and optimization function, transparent caching, charging function, load-balancer, etc.

Such advanced functions are denoted SF (Service Function) in this document.

The dynamic enforcement of a SF-derived, adequate forwarding policy for packets entering a network that supports such advanced Service Functions has become a key challenge for operators and service providers. SF-inferred differentiated forwarding is ensured by tweaking the set of Service Functions to be invoked. How to bind a flow of packets that share at least one common characteristic to a forwarding plane is policy-based, and subject to the set of SF functions that need to be solicited for the processing of this specific flow.

Service Providers need to rationalize their service delivery logics and master its underlying complexity.

Boucadair, et al. Expires August 16, 2014 [Page 3]

The overall problem space is described in [I-D.ietf-sfc-problem-statement]. A companion document that lists a set of requirements is available at [I-D.boucadair-sfc-requirements].

1.2. Scope

This document defines a framework to enforce Service Function Chaining (SFC) with minimum requirements on the physical topology of the network. The proposed solution allows for differentiated forwarding: packets are initially classified at the entry point of an SFC-enabled network, and are then forwarded according to the ordered set of SF functions that need to be activated to process these packets in the SFC-enabled domain.

This document does not make any assumption on the deployment context. The proposed framework covers both fixed and mobile networks (e.g., to rationalize the proliferation of advanced features at the Gi Interface [RFC6459]).

Considerations related to the chaining of Service Functions that span domains owned by multiple administrative entities is out of scope. Note, a single administrative entity may manage multiple domains.

1.3. Objectives

The main objectives of the proposed framework are listed below:

- o Create service-inferred forwarding planes.
- o Efficiently master the chained activation of Service functions, regardless of the network topology and routing policies.
- o Allow packets to be forwarded to the required Service Functions without changing the network topology or overlay transports necessary for packet delivery to/from Service Functions.
- o Allow for differentiated packet forwarding by selecting the set of Service functions to be invoked.
- o Allow to easily change the sequentiality of the activation of Service functions to be invoked.
- o Allow to easily change the set of Service functions to be invoked.
- o Ease management (including withdrawal) of Service functions and minimize any subsequent topology update.
- o Automate the overall process of generating and enforcing policies to accommodate a set of network connectivity service objectives.

1.4. Assumptions

The following assumptions are made:

Boucadair, et al. Expires August 16, 2014 [Page 4]

- o Not all SFs can be characterized with a standard definition in terms of technical description, detailed specification, configuration, etc.
- o There is no global nor standard list of SFs enabled in a given administrative domain. The set of SFs varies as a function of the service to be provided and according to the networking environment.
- o There is no global nor standard SF chaining logic. The ordered set of SFs that need to be activated to deliver a given connectivity service is specific to each administrative entity.
- o The chaining of SFs and the criteria to invoke some of them are specific to each administrative entity that operates the SFenabled network (also called administrative domain).
- o SF chaining logic and related policies should not be exposed outside a given administrative domain.
- o Several SF chaining logics can be simultaneously enforced within an administrative domain to meet various business requirements.
- o No assumption is made on how FIBs and RIBs of involved nodes are populated.
- o How to bind the traffic to a given SF chaining is policy-based.

1.5. Rationale

Given the assumptions listed in Section 1.4, the rationale of the framework is as follows:

- o The framework separates the dynamic provisioning of required SF functions from packet handling operations (e.g., forwarding decisions).
- o The technical characterization of each SF is not required to design the SFC architecture and SFC operations.
- o No IANA registry is required to store the list of SFs. In particular, assignment of identifiers, header fields, or any other indication of the Service Function Chain, are all strictly local in scope. An identifier assigned in one administrative domain will not indicate the same set of SFs in another administrative domain.
- o No IANA registry is required to store the SF chaining candidates. The set of SFCs are local to each administrative domain, and are as such not global.
- o No specific SF chaining is assumed. The description of SF chains is an information that will be processed by the nodes that participate to the delivery of a network service. The set of listed/chained SF functions is generated by each administrative entity operating the network.
- o SF handling is policy-based: SF chains can be updated or deleted, new SFs can be added without any impact on existing SFs, etc. In

Boucadair, et al. Expires August 16, 2014 [Page 5]

- particular, this design is compliant with the global framework discussed in [I-D.sin-sdnrg-sdn-approach].
- o For the sake of efficiency, policy enforcement is automated (but policies can be statically enforced, for example).
- o To minimize fragmentation, a minimal set of information needs to be signaled (possibly in data packets).
- o Advanced features (e.g., load balancing) are also described and may be configured according to policies that can be service-specific. Policy decisions are made by a Policy Decision Point [RFC2753] and the solicited enforcement points are responsible for applying these decisions, whatever the objective to achieve.
- o SFs can be embedded in nodes that intervene in the transport service or supported by dedicated nodes (e.g., dedicated servers). The decision to implement one of these two models (or a combination thereof) is deployment-specific and it is orthogonal to the overall procedure.
- o Multiple SFC-enabled domains can be deployed within the same administrative domain. Nodes are provisioned with the policy table of the SFC-enabled domain they belong to.
- o The overall consistency of the differentiated forwarding policy is ensured by the PDP.
- o The PDP can be responsible to enforce other policies than those described in the SFC Policy Tables.

Terminology

This document makes use of the following terms:

- o SF (Service Function): refers to a function which is enabled in the network operated by an administrative entity. One or many Service Functions can be involved in the delivery of added-value services. A non-exhaustive list of Service Functions include: firewall (e.g., [RFC6092]), DPI (Deep Packet Inspection), LI (Lawful Intercept) module, NAT44 [RFC3022], NAT64 [RFC6146], DS-Lite AFTR [RFC6333], NPTv6 [RFC6296], HOST_ID injection, HTTP Header Enrichment function, TCP optimizer, load-balancer, etc. This document does not make any assumption in the OSI Layer on which the Service Function acts on; the exact definition of each Service Function is deployment-specific.
- o SFC-enabled domain: denotes a network (or a region thereof) that implements SFC.
- o SF Identifier: is a unique identifier that unambiguously identifies a SF within a SFC-enabled domain. SF Identifiers are assigned, configured and managed by the administrative entity that operates the SFC-enabled domain. SF identifiers can be structured as strings; other formats can be used. SF Identifiers are not

Boucadair, et al. Expires August 16, 2014 [Page 6]

required to be globally unique nor be exposed to or used by another SF-enabled domain.

- o SF Map: refers to an ordered list of SF identifiers. Each SF Map is identified with a unique identifier called SF Map Index.
- o SFC Policy Table: is a table containing a list of SF Maps, SFC classification rules and Locators for all SF Nodes. A SFC Policy Table may contain a default SF Map.
- o SF Locator: A SF Node identifier used to reach the said SF node. A locator is typically an IP address or a FQDN.
- o Legacy Node (Node for short): refers to any node that is not a SF Node nor a SFC Boundary Node. This node can be located within a SFC-enabled domain or outside a SFC-enabled domain.
- o SF Proxy Node: a Network Element along the data path, to enforce SFC functions on behalf of legacy SF nodes.

3. Functional Elements

The following functional elements are defined in this document:

- o SFC Boundary Node (or Boundary Node): denotes a node that connects one SFC-enabled domain to a node either located in another SFCenabled domain or in a domain that is SFC-unaware.
- o SFC Egress Node (or Egress Node): denotes a SFC Boundary Node that handles traffic which leaves the SFC-enabled domain the Egress Node belongs to.
- o SFC Ingress Node (or Ingress Node): denotes a SFC Boundary Node that handles traffic which enters the SFC-enabled domain the ingress Node belongs to.
- o SF Node: denotes any node within an SFC-enabled domain that embeds one or multiple SFs.
- o SFC Classifier (or Classifier): an entity that classifiers packets for service chaining according to classification rules defined in a SFC Policy Table. Packets are then marked with the corresponding SF Map Index. SFC Classifier is embedded in a SFC boundary (Ingress) Node. A SFC Classifier may be considered as a Service Function, and therefore be uniquely identified by a dedicated SF Identifier.

Boucadair, et al. Expires August 16, 2014 [Page 7]

4. SFC Provisioning

It is out of scope of this document to discuss SF-specific policy enforcement; only SFC considerations are elaborated.

4.1. Assign Service Function Identifiers

The administrative entity that operates a SFC-enabled domain maintains a local repository that lists the enabled SFs. This administrative entity assigns a unique SF identifier for each SF type.

SF identifiers are structured as character strings. SF identifiers are case-sensitive.

The main constraint on the format is that two SFs MUST be assigned with different SF identifiers if they do not provide the exact same function, or do provide the same function but are unable to differentiation packets based on policies provisioned to the SF using an appropriate mechanism.

4.2. Service Function Locator

A SF may be embedded in one or several SF Nodes. The SF locator is typically the IP address or the FQDN to reach a given SF.

The use of an IP address is RECOMMENDED to avoid any extra complexity related to the support of name resolution capabilities in SF Nodes. Resolution capabilities are supported by the PDP (Policy Decision Point). In the rest of the document, we assume a SF locator is structured as an IP address (IPv4 or IPv6).

A SF can be reached by one or more locators. When multiple SF locators are in use, the locator to be used to reach a given SF can be driven by the PDP, a SF in a SFC, result of a load-balancing heuristic, etc.

4.3. Service Function Discovery

The local repository that lists the enabled SFs within an SFC-enabled domain may be built as a direct input from the administrative entity, or they may be discovered dynamically through appropriate protocol discovery means.

Whichever method is selected by the administrative entity is a local decision and is therefore outside the scope of this document. Any Service Function Discovery solution must comply with the requirements identified in [I-D.boucadair-sfc-requirements].

4.4. Building Service Function Maps

Added-value services delivered to the end-user rely on the invocation of several SFs. For each of these services, the administrative entity that operates an SFC-enabled domain builds one or several SF Maps. Each of these maps characterizes the list of SFs to be invoked with their exact invocation order.

Each SF Map is unambiguously identified with a unique identifier called the SF Map Index. The SF Map Index MUST be described as an unsigned integer.

Distinct chains can be applied for inbound and outbound traffic. The directionality of traffic is not included as an attribute of the SF Map, but it may be implicitly described by using two SF Maps installed and maintained in the SFC Policy Table. In such case, incoming packets would be marked with Index_1 for example, while outgoing packets would be forwarded according to a distinct SF Map identified with Index 2.

An example of SF Map to handle IPv6 traffic destined to an IPv4 remote server is defined as follows:

```
{15, {IPv6_Firewall, HOST_ID_Inject, NAT64}}.
```

To handle incoming packets destined to the same IPv6 host, the following SF Map can be defined:

```
{10, {IPv4_Firewall, NAT64}}.
```

4.5. Building Service Function Chaining (SFC) Policy Tables

A PDP (Policy Decision Point, [RFC2753]) is the central entity which is responsible for maintaining SFC Policy Tables (Figure 1), and enforcing appropriate policies in SF Nodes and SFC Boundary Nodes (Figure 1). PDP-made decisions can be forwarded to the participating nodes by using a variety of protocols (e.g., NETCONF [RFC6241]).

One or multiple SFC-enabled domains may be under the responsibility of the same PDP. Delimiting the scope of each SFC-enabled domain is under the responsibility of the administrative entity that operates the SF-enabled network.

Boucadair, et al. Expires August 16, 2014 [Page 9]

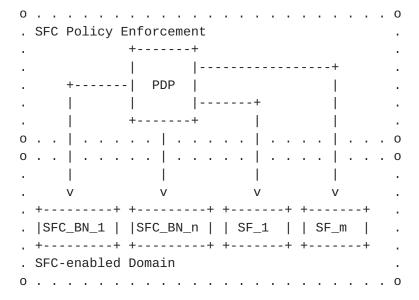


Figure 1: SFC Policy Enforcement Scheme.

The SF Node MUST be provisioned with the following information:

- o Local SF Identifier(s): This information is required for an SF to identify itself within an SF Map.
- o List of SF Maps: The PDP may configure the full list (default mode) or only as subset of SF Maps in which SF(s) supported by the SF Node is involved (see Section 10.7).
- o List of SF Locators: The PDP may configure the full list of locators (default mode) or only the locators of next hop SFs of SF Maps in which SF(s) supported by the local SF node is involved (see Section 10.7).

[DISCUSSION NOTE: Discuss if we maintain both forms of the SFC Policy table (full and lite) or select only one of them.]

Likewise, the SFC Boundary Node MUST be provisioned with the following information:

- o List of SF Maps
- o List of SF Locators
- o List of SF Map Classification Rules (see Section 5.2).

In addition to the SFC Policy Table, other SF-specific policies can be installed by the PDP (e.g., configure distinct user profiles, activate specific traffic filters, configure traffic conditioners, etc.).

Policies managed by the PDP may be statically instantiated or dynamically triggered by external means (e.g., a AAA server).

Boucadair, et al. Expires August 16, 2014 [Page 10]

In the event of any update (e.g., define a new SF Map, delete an SF Map, add a new SF Locator, update classification policy), the PDP MUST forward the updated policy configuration information in all relevant SF Nodes and SFC Boundary Nodes.

Distributing the load among several SF Nodes supporting the same SF can be driven by the PDP. Indeed, the PDP can generate multiple classification rules and SF Maps to meet some load-balancing objectives.

Load balancing may also be achieved locally by an SF Node. If the SF Node, SF Classifier, or SF Boundary Node has a table that provides the SF locator(s) of SF Nodes that provide a particular SF then it is possible to make that local load balancing decision.

The processing of packets by the nodes that belong to a SFC-enabled domain does not necessarily require any interaction with the PDP, depending on the nature of the SF supported by the nodes and the corresponding policies to be enforced. For example, traffic conditioning capabilities [RFC2475] are typical SF functions that may require additional solicitation of the PDP for the SF node to decide what to do with some out-of-profile traffic.

5. Theory Of Operation

The behavior of each node of a SFC-enabled domain is specified in the following sections. We assume that the provisioning operations discussed in <u>Section 4</u> have been successful (i.e., SF functions have been adequately configured according to the SFC-specific policy to be enforced).

<u>5.1</u>. SFC Boundary Node

SFC Boundary Nodes act both as a SFC Ingress Node and as a SFC Egress Node for the respective directions of the traffic.

Traffic enters a SFC-enabled domain at a SFC Ingress Node ($\underbrace{\text{Section 5.3}}$) and exits the domain at a SFC Egress Node ($\underbrace{\text{Section 5.4}}$).

5.2. SFC Classifier

The SFC Classifier classifies packets based on (some of) the contents of the packet. Particularly, it classifies packets based on the possible combination of one or more header fields, such as source address, destination address, DS field, protocol ID, source port and destination port numbers, and any other information.

Boucadair, et al. Expires August 16, 2014 [Page 11]

Each SF Map Classification Rule MUST be bound to one single SF Map (i.e., the classification rule must include only one SF Map Index).

5.3. SFC Ingress Node

When a packet is received through an interface of the SFC Ingress Node that connects to the outside of the SFC domain, the Ingress Node MUST:

- o Inspect the received packet and check whether any existing SF Map Index is included in the packet.
 - * The SFC Ingress Node SHOULD be configurable with a parameter to indicate whether received SF Map Index is to be preserved or striped. The default behavior is to strip any received SF Map Index.
 - * Unless explicitly configured to trust SF Map index, The SFC Ingress Node MUST strip any existing SF Map Index if the packet is received from an SFC-enabled domain that has not explicitly been designated as "trusted".
- o Check whether the received packet matches an existing classification rule (see Section 5.2).
- o If no rule matches, forward the packet to the next hop according to legacy forwarding behavior (e.g., based upon the IP address conveyed in the DA field of the header).
- o If a rule matches, proceed with the following operations:
 - * Retrieve the locator of the first SF as indicated in the SF Map entry the rule matches. If multiple locators are available, the selection can be based on local criteria (e.g., the closest /best path).
 - * Check whether the corresponding SF node is an immediate (L3) neighbor.
 - + If so, update the packet with the SF Map Index of SF Map entry it matches and then forward the packet to the corresponding SF Node.
 - + If not, (1) encapsulate the original packet into a new one that will be forwarded to the corresponding SF node, (2) update the encapsulated packet with the SF Map Index of SF Map entry it matches, and (3) forward the packet to the next hop to reach the first SF node.

As a result of this process, the packet will be sent to an SF Node or an Intermediate Node.

5.4. SFC Egress Node

When a packet is received through an interface that connects the SFC Egress Node to its SFC domain, the Egress Node MUST:

- o Strip any existing SF Map Index.
- o Forward the packet according to legacy forwarding policies.

5.5. SF Node

This section assumes the default behavior is each SF Node does not embed a Classifier as discussed in Section 10.4.

When a packet is received by a SF Node, the SF Node MUST:

- o Check whether the packet conveys a SF Map Index.
- o If no SF Map Index is included, forward the packet according to legacy forwarding policies.
- o If the packet conveys a SF Map Index,
 - * Retrieve the corresponding SF Map from the SFC Policy Table. If no entry is found in the table, forward the packet according to legacy forwarding policies.

[DISCUSSION NOTE: Another design choice is to drop the packet and send a notification to the PDP. The justification for avoiding to drop the packet is that an SF can be part of the forwarding path of an SFC to which it does not belong to.]

- * If an entry is found in the SFC Policy Table, check whether the local SF Identifier is present in the SF Map:
 - + If not, forward the packet according to legacy forwarding policies.

[DISCUSSION NOTE: One would argue the packet should be dropped. The justification for avoiding to drop the packet is that an SF can be part of the forwarding path of an SFC to which it does not belong to + the SF node is provisioned with the full SFC Policy Table.]

+ If so, the packet is decapsulated (if needed) and then presented as an input to the local SF. In case several SFs are co-located in the same node, the packet is processed by all SFs indicated in the SF Map. Once the packet is successfully handled by local SF(s), the packet is forwarded to the next SF Node in the list or to an intermediate node (if the local SF Node is the last element in the SF Map). If the local SF node is not the last one in the SF Map, it

Boucadair, et al. Expires August 16, 2014 [Page 13]

retrieves the next SF Node from the list, retrieve its locator for the SFC Policy Table, and forwards the packet to the next hop. If the local SF Node is the last element in the SF Map, it forwards the packet to the next hop according to legacy forwarding policies.

5.6. Intermediate Nodes

An Intermediate Node is any node that does not support any Service Function and which is located within a SFC-enabled domain.

No modification is required to intermediate nodes to handle incoming packets. In particular, routing and forwarding are achieved using legacy procedures.

6. Fragmentation Considerations

If adding the Service Chaining Header would result in a fragmented packet, the classifier should include a Service Chaining Header in each fragment. Doing so would prevent SF Nodes to dedicate resource to handle fragments.

7. Differentiated Services

When encapsulating an IP packet, the Ingress Node and each SF Node SHOULD use its Diffserv Codepoint (DSCP, [RFC2474]) to derive the DSCP (or MPLS Traffic-Class Field) of the encapsulated packet.

Generic considerations related to Differentiated Services and tunnels are further detailed in $[{\tt RFC2983}]$.

8. ECN (Explicit Congestion Notification) Considerations

When encapsulating an IP packet, the Ingress Node and each SF Node SHOULD follow [RFC6040] for ECN re-marking purposes.

9. Design Considerations

This section discusses two main protocol issues to be handled in order to deploy SFC.

A detailed design analysis is documented in [I-D.boucadair-sfc-design-analysis].

9.1. Transmit A SFC Map Index In A Packet

9.1.1. SFC Map Index

A SF Map Index is an integer that points to a SF Map.

In order to avoid all nodes of a SFC-enabled domain to be SF-aware, this specification recommends to undertake classifiers at boundary nodes while intermediate nodes forward the packets according to the SF Map Index conveyed in the packet (SF Node) or according to typical forwarding policies (any SF-unaware node).

An 8-bit field would be sufficient to accommodate deployment contexts that assume a reasonable set of SF Maps. A 16-bit (or 32-bit) field would be more flexible (e.g., to accommodate the requirement discussed in <u>Section 10.3</u>).

9.1.2. Where To Store SFC Map Indexes In A Packet?

SF Map Indexes can be conveyed in various locations of a packet:

- o At L2 level
- o Define a new IP option or a new IPv6 extension header
- o Use IPv6 Flow Label
- o Use MPLS Label
- o Re-use an existing field (e.g., DS field)
- o TCP option
- o GRE Key
- o Define a new shim
- o Etc.

9.2. Steer Paths To Cross Specific SF Nodes

A SFC Ingress Node or a SF Node MUST be able to forward a packet that matches an existing SF Map to the relevant next hop SF Node. The locator of the next SF is retrieved from the SFC Policy Table. In case the next SF Node in the list is not an immediate (L3) neighbor, a solution to force the packet to cross that SF Node MUST be supported.

10. Deployment Considerations

<u>10.1</u>. Generic Requirements

The following deployment considerations should be taken into account:

o Avoid inducing severe path stretch compared to the path followed if no SF is involved.

Boucadair, et al. Expires August 16, 2014 [Page 15]

- o Minimize path computation delays: due to the enforcement of classification rules in all participating nodes, misconception of Service function chaining, inappropriate choice of nodes elected to embed Service functions, etc., must be avoided.
- o Avoid SF invocation loops: the design of SF chainings should minimize as much as possible SF invocation loops. In any case, forwarding loops must be avoided.

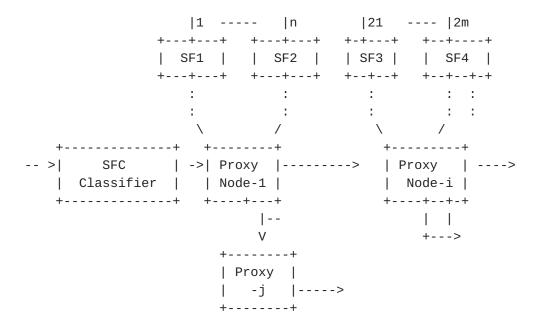
10.2. Deployment Models

Below are listed some deployment model examples:

- A full marking mechanism: Ingress nodes perform the classification and marking functions. Then, involved SF Nodes process received packets according to their marking.
- 2. SF node mechanism, in which every SF Node embeds also a classifier, and the ingress node only decides the first node to forward to. Packets are forwarded at each node according to local policies. No marking is required when all SFs are colocated with a classifier. This model suffers from some limitations (see Section 10.4).
- 3. A router-based mechanism: All SF Nodes forward packets once processed to their default router. This default routes is responsible for deciding how the packet should be progressed at each step in the chain. One or multiple routers can be involved in the same Service Function Chain.
- 4. A combination thereof.

<u>10.2.1</u>. **1.1**. Proxy Node for Legacy Service Functions

It is not uncommon to have multiple legacy service nodes located in close vicinity with a service chain proxy node, or one to two links away. The following figure depicts typical network architecture for chaining those service nodes that are not aware of service layer encapsulation.



Various deployment options can be envisaged:

- 1. Upgrade legacy service nodes to support required SFC functionalities.
- 2. Enable Proxy Service Nodes to involve these legacy nodes in instantiated SFCs.
- 3. Exclude legacy service nodes from a SFC domain.

It is up to the responsibility of each Service Provider to decide which option to deploy within its networks.

10.3. On Service Function Profiles (a.k.a., Contexts)

Service Functions may often enforce multiple differentiated policy sets. These policy sets may be coarsely-grained or fine-grained. An example of coarsely-grained policy sets would be an entity that performs HTTP content filtering where one policy set may be appropriate for child users whereas another is appropriate for adult users. An example of finely-grained policy sets would be PCEF (3GPP Policy Control Enforcement Function) that has a large number of differentiated QoS and charging profiles that are mapped on a persubscriber basis.

The Service Function Chaining mechanism directly support coarselygrained differentiated policy sets and indirectly support finelygrained differentiated policy sets.

From a Service Function Chaining perspective, each coarsely-grained policy set for a Service Function will be considered as a distinct logical instance of that Service Function. Consider the HTTP content filtering example where one physical or virtual entity provides both child and adult content filtering. The single entity is represented as two distinct logical Service Functions, each with their own Service Function Identifier from a chaining perspective. The two (logical) Service Functions may share the same IP address or may have distinct IP addresses.

Finely-grained policy sets, on the other hand, would unacceptably explode the number of distinct Service Chains that were required with an administrative domain. For this reason, Service Functions that utilize finely-grained policy sets are represented as a single Service Function that has its own internal classification mechanism in order to determine which of its differentiated policy sets to apply. Doing so avoids from increasing the size of the SFC Policy Table.

The threshold, in terms of number of policies, between choosing the coarsely-grained policy or finely-grained policy technique is left to the administrative entity managing a given domain.

[DISCUSSION NOTE: This section will be updated to reflect the conclusions of the discussions from the design analysis draft.]

10.4. SF Node is also a Classifier

If SF Nodes are also configured to behave as Classifiers, the SF Map Index is not required to be explicitly signalled in each packet. Concretely, the SFC Policy Table maintained by the SF Node includes classification rules. These classification rules are enforced to determine whether the local SF must be involved. If an incoming packet matches at least one classification rule pointing to an SF Map in which the SF Identifier is listed, the SF Node retrieves the next hop SF from the SF Map indicated in the classification rule.

The packet is then handled by the local SF, and the SF Node subsequently forwards the packet to the next hop SF. If not, the packet is forwarded to the next hop according to a typical IP forwarding policy.

Let us consider the example shown in Figure 2. The local SF Node embeds SFa. Once classification rules and the SF Maps are checked, the SF Node concludes SFa must be invoked only when a packet matches Rules 1 and 3. If a packet matches Rule 1, the next SF is SFC. If a packet matches Rule 3, the next SF is SFh.

Boucadair, et al. Expires August 16, 2014 [Page 18]

```
SFC Policy Table
+----+
|Local SF Identifier: SFa
+----+
|Classification Rules
| Rule 1: If DEST=IP1; then SFC_MAP_INDEX1
| Rule 2: If DEST=IP2; then SFC_MAP_INDEX2
| Rule 3: IF DEST=IP3; then SFC_MAP_INDEX3
+----+
|SF Maps
| SFC_MAP_INDEX1: {SFa, SFc}
| SFC_MAP_INDEX2: {SFd, SFb}
| SFC_MAP_INDEX3: {SFa, SFh}
```

Figure 2: SFC Policy Table Example.

10.5. SFs within the Same Subnet

SF Nodes may be enabled in a SFC-enabled domain so that each of them has a direct L3 adjacency with other SF Nodes. In such configuration, no encapsulation scheme is required to exchange traffic between these nodes.

10.6. Service Function Loops

SF Nodes use the SFC Policy Table to detect whether the local SF was already applied to the received packet (i.e., detect SF Loop). The SF Node MUST invoke the local SF only if the packet is received from a SFC Boundary Node or a SF Node having an identifier listed before the local SF in the SF Map matched by the packet. SF Loop detection SHOULD be a configurable feature.

Figure 3 shows an example of a SFC Policy Table of a SF Node embedding SFa. Assume a packet received from Locb that matches Rule 2. SFa must not be invoked because SFb is listed after SFa (see the SF Map list). That packet will be forwarded without invoking SFa.

Boucadair, et al. Expires August 16, 2014 [Page 19]

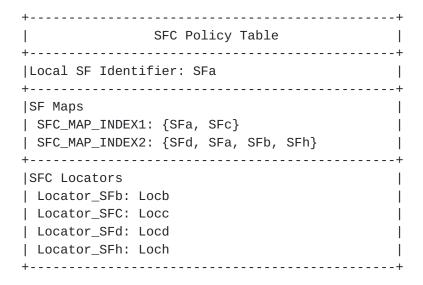


Figure 3: Dealing With SF Loops.

10.7. Lightweight SFC Policy Table

If SF loop detection is not activated in an SFC-enabled domain, the PDP may provision SF nodes with a "lightweight" SFC Policy Table. A lightweight SFC Policy Table is a subset of the full SFC Policy Table that includes:

- o Only the SF Maps in which the local SF is involved.
- o Only the next hop SF instead of the full SF chain.

An example of a lightweight SFC Policy Table is shown in Figure 4.

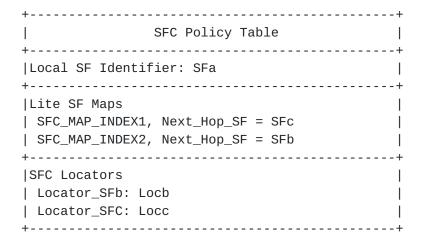


Figure 4: Lightweight SFC Policy Table.

10.8. Liveness Detection Of SFs By The PDP

The ability of the PDP to check the liveness of each SF invoked in a service chain has several advantages, including:

- o Enhanced status reporting by the PDP (i.e., an operational status for any given service chain derived from liveness state of its SFs).
- o Ability to support various resiliency policies (i.e., bypass SF Node, use alternate SF Node, use alternate chain, drop traffic, etc.).
- o Ability to support load balancing capabilities to solicit multiple SF instances that provide equivalent functions.

In order to determine the liveness of any particular SF Node, standard protocols such as ICMP or BFD (both single-hop [RFC5881]) and multi-hop [RFC5883]) may be utilized between the PDP and the SF Nodes.

Because an SF Node can be responsive from a reachability standpoint (e.g., IP level) while the function its provides may be broken (e.g., a NAT module may be down), additional means to assess whether an SF is up and running are required. These means may be service-specific (e.g., [RFC6849], [I-D.tsou-softwire-bfd-ds-lite]).

For more sophisticated load-balancing support, protocols that allow for both liveness determination and the transfer of applicationspecific data, such as SNMP and NETCONF may be utilized between the PDP and the SF Nodes.

11. IANA Considerations

This document does not require any IANA actions.

12. Security Considerations

Means to protect SFC Boundary Nodes and SF Nodes against various forms of DDoS attacks MUST be supported. For example, mutual PDP and SF node authentication should be supported. Means to protect SF nodes against malformed, poorly configured (deliberately or not) SFC Policy Tables should be supported.

SFC Boundary Nodes MUST strip any existing SF Map Index when handling an incoming packet. A list of authorized SF Map Indexes are configured in the SFC elements.

NETCONF-related security considerations are discussed in [RFC6146].

Boucadair, et al. Expires August 16, 2014 [Page 21]

Means to prevent SF loops should be supported.

Nodes involved in the same SFC-enabled domain MUST be provisioned with the same SFC Policy Table. Possible table inconsistencies may result in forwarding errors.

13. Contributors

The following individuals contributed to the document:

Parviz Yegani
Juniper Networks
1194 N. Mathilda Ave.
Sunnyvale, CA 94089
USA
Email: pyegani@juniper.net

Paul Quinn Cisco Systems, Inc. USA

Email: paulq@cisco.com

Linda Dunbar
Huawei Technologies
1700 Alma Drive, Suite 500
Plano, TX 75075, USA
Phone: (469) 277 5840
Email: ldunbar@huawei.com

14. Acknowledgments

Many thanks to D. Abgrall, D. Minodier, Y. Le Goff, D. Cheng, R. White, and B. Chatras for their review and comments.

15. References

15.1. Normative References

[RFC2119] Bradner, S., "Key words for use in RFCs to Indicate Requirement Levels", <u>BCP 14</u>, <u>RFC 2119</u>, March 1997.

15.2. Informative References

[I-D.boucadair-sfc-design-analysis]

Boucadair, M., Jacquenet, C., Parker, R., and L. Dunbar, "Service Function Chaining: Design Considerations, Analysis & Recommendations", draft-boucadair-sfc-design-analysis-02 (work in progress), February 2014.

[I-D.boucadair-sfc-requirements]

Boucadair, M., Jacquenet, C., Jiang, Y., Parker, R., Pignataro, C., and K. Kengo, "Requirements for Service Function Chaining", draft-boucadair-sfc-requirements-03 (work in progress), February 2014.

[I-D.ietf-sfc-problem-statement]

Quinn, P. and T. Nadeau, "Service Function Chaining Problem Statement", <u>draft-ietf-sfc-problem-statement-00</u> (work in progress), January 2014.

[I-D.sin-sdnrg-sdn-approach]

Boucadair, M. and C. Jacquenet, "Software-Defined Networking: A Perspective From Within A Service Provider", draft-sin-sdnrg-sdn-approach-09 (work in progress), January 2014.

[I-D.tsou-softwire-bfd-ds-lite]

Tsou, T., Li, B., Zhou, C., Schoenwaelder, J., Penno, R., and M. Boucadair, "DS-Lite Failure Detection and Failover", <u>draft-tsou-softwire-bfd-ds-lite-06</u> (work in progress), February 2014.

- [RFC2474] Nichols, K., Blake, S., Baker, F., and D. Black,
 "Definition of the Differentiated Services Field (DS
 Field) in the IPv4 and IPv6 Headers", RFC 2474, December
 1998.
- [RFC2753] Yavatkar, R., Pendarakis, D., and R. Guerin, "A Framework for Policy-based Admission Control", <u>RFC 2753</u>, January 2000.
- [RFC2983] Black, D., "Differentiated Services and Tunnels", RFC 2983, October 2000.
- [RFC3022] Srisuresh, P. and K. Egevang, "Traditional IP Network
 Address Translator (Traditional NAT)", RFC 3022, January
 2001.

Boucadair, et al. Expires August 16, 2014 [Page 23]

- [RFC5881] Katz, D. and D. Ward, "Bidirectional Forwarding Detection (BFD) for IPv4 and IPv6 (Single Hop)", RFC 5881, June 2010.
- [RFC5883] Katz, D. and D. Ward, "Bidirectional Forwarding Detection (BFD) for Multihop Paths", <u>RFC 5883</u>, June 2010.
- [RFC6040] Briscoe, B., "Tunnelling of Explicit Congestion Notification", <u>RFC 6040</u>, November 2010.
- [RFC6092] Woodyatt, J., "Recommended Simple Security Capabilities in Customer Premises Equipment (CPE) for Providing Residential IPv6 Internet Service", RFC 6092, January 2011.
- [RFC6146] Bagnulo, M., Matthews, P., and I. van Beijnum, "Stateful NAT64: Network Address and Protocol Translation from IPv6 Clients to IPv4 Servers", RFC 6146, April 2011.
- [RFC6241] Enns, R., Bjorklund, M., Schoenwaelder, J., and A. Bierman, "Network Configuration Protocol (NETCONF)", RFC 6241, June 2011.
- [RFC6296] Wasserman, M. and F. Baker, "IPv6-to-IPv6 Network Prefix Translation", <u>RFC 6296</u>, June 2011.
- [RFC6333] Durand, A., Droms, R., Woodyatt, J., and Y. Lee, "Dual-Stack Lite Broadband Deployments Following IPv4 Exhaustion", <u>RFC 6333</u>, August 2011.
- [RFC6459] Korhonen, J., Soininen, J., Patil, B., Savolainen, T., Bajko, G., and K. Iisakkila, "IPv6 in 3rd Generation Partnership Project (3GPP) Evolved Packet System (EPS)", RFC 6459, January 2012.
- [RFC6849] Kaplan, H., Hedayat, K., Venna, N., Jones, P., and N.
 Stratton, "An Extension to the Session Description
 Protocol (SDP) and Real-time Transport Protocol (RTP) for
 Media Loopback", RFC 6849, February 2013.

Authors' Addresses

Mohamed Boucadair France Telecom Rennes 35000 France

EMail: mohamed.boucadair@orange.com

Christian Jacquenet France Telecom Rennes 35000 France

EMail: christian.jacquenet@orange.com

Ron Parker Affirmed Networks Acton, MA USA

EMail: Ron_Parker@affirmednetworks.com

Diego R. Lopez Telefonica I+D Don Ramon de la Cruz, 82 Madrid 28006 Spain

Phone: +34 913 129 041 EMail: diego@tid.es

Jim Guichard Cisco Systems, Inc. **USA**

EMail: jguichar@cisco.com

Carlos Pignataro Cisco Systems, Inc. **USA**

EMail: cpignata@cisco.com