ADD Internet-Draft Intended status: Standards Track Expires: September 10, 2020 M. Boucadair Orange T. Reddy McAfee D. Wing Citrix N. Cook Open-Xchange March 9, 2020

# DNS-over-HTTPS and DNS-over-TLS Server Discovery and Deployment Considerations for Home and Mobile Networks draft-btw-add-home-03

# Abstract

This document discusses DoT/DoH deployment considerations for home networks. It particularly sketches the required steps to use DoT/DoH capabilities provided by local networks.

One of the goals of this document is to assess to what extent existing tools can be used to provide a DoT/DoH service. As an outcome, new DHCP and Router Advertisement Options are specified in order to convey a DNS Authentication Domain Name.

Status of This Memo

This Internet-Draft is submitted in full conformance with the provisions of  $\underline{BCP 78}$  and  $\underline{BCP 79}$ .

Internet-Drafts are working documents of the Internet Engineering Task Force (IETF). Note that other groups may also distribute working documents as Internet-Drafts. The list of current Internet-Drafts is at <u>https://datatracker.ietf.org/drafts/current/</u>.

Internet-Drafts are draft documents valid for a maximum of six months and may be updated, replaced, or obsoleted by other documents at any time. It is inappropriate to use Internet-Drafts as reference material or to cite them other than as "work in progress."

This Internet-Draft will expire on September 10, 2020.

# Copyright Notice

Copyright (c) 2020 IETF Trust and the persons identified as the document authors. All rights reserved.

Boucadair, et al. Expires September 10, 2020

[Page 1]

This document is subject to <u>BCP 78</u> and the IETF Trust's Legal Provisions Relating to IETF Documents (<u>https://trustee.ietf.org/license-info</u>) in effect on the date of publication of this document. Please review these documents carefully, as they describe your rights and restrictions with respect to this document. Code Components extracted from this document must include Simplified BSD License text as described in Section 4.e of the Trust Legal Provisions and are provided without warranty as described in the Simplified BSD License.

# Table of Contents

$\underline{1}$ . Introduction	<u>2</u>
<u>2</u> . Terminology	<u>4</u>
$\underline{3}$ . Sample Deployment Scenarios	<u>4</u>
<u>4</u> . DNS Reference Identifier Option	<u>6</u>
<u>4.1</u> . DHCPv6 DNS Reference Identifier Option	
<u>4.2</u> . DHCP DNS Reference Identifier Option	
<u>4.3</u> . RA DNS Reference Identifier Option	<u>8</u>
5. Locating DoH/DoT Servers	<u>9</u>
<u>5.1</u> . DoT/DoH Auto-Upgrade	<u>11</u>
	<u>12</u>
$\underline{6}$ . DoT and DoH DNS-SD Considerations	<u>12</u>
$\underline{7}$ . Hosting DoH/DoT Forwarder in the CPE	<u>13</u>
<u>8</u> . Security Considerations	<u>14</u>
9. IANA Considerations	<u>16</u>
	<u>16</u>
	<u>16</u>
·	<u>16</u>
	<u>17</u>
	<u>17</u>
<u>11</u> . References	<u>17</u>
	<u>17</u>
Appendix A. Customized DHCP Configuration	<u>20</u>
Authors' Addresses	<u>21</u>

# **1**. Introduction

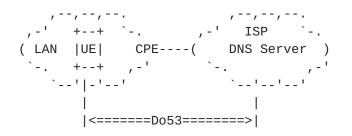
Internet Service Providers (ISPs) traditionally provide DNS resolvers to their customers. Typically, ISPs deploy the following mechanisms to advertise a list of DNS Recursive DNS server(s) to their customers:

- o Protocol Configuration Options in cellular networks [TS.24008].
- o DHCP [RFC2132] (Domain Name Server Option) or DHCPv6 [RFC8415][RFC3646] (OPTION\_DNS\_SERVERS).

o IPv6 Router Advertisement [<u>RFC4861</u>][RFC8106] (Type 25 (Recursive DNS Server Option)).

The communication between a customer's device (a.k.a., User Equipment (UE)) (possibly via Customer Premises Equipment (CPE)) and an ISPsupplied DNS resolver takes place by using cleartext DNS messages (Do53, [<u>I-D.ietf-dnsop-terminology-ter</u>]). Some examples are depicted in Figure 1. In the case of cellular networks, connectivity can be provided to a UE or to a CPE. Do53 mechanisms used within the Local Area Network (LAN) are similar in both fixed and cellular CPE-based broadband service offerings.

(a) Fixed Networks



(b) Cellular Networks

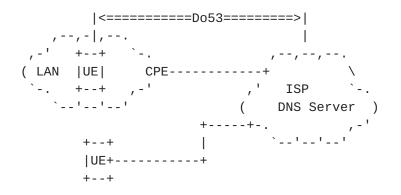


Figure 1: Sample Legacy Deployments

ISPs use DNS to provide additional services such as (but not limited to) malware filtering, parental control, or VoD (Video on Demand) optimization. DNS is also a central component for mastering the quality of experience for current latency-sensitive services, but also emerging ones (such as those services that pertain to the Ultra Reliability and Low Latency Communications (uRLLC) or Enhanced Mobile Broadband (eMBB).

For example, the latency targets set in the context of 5G are 1ms (uRLLC) and 4ms (eMBB). An ISP will be able to address such

demanding latency requirements assuming the corresponding services rely upon resources (network, compute, storage) that are located as close to the user as possible (e.g., by means of Edge Computing techniques and resources). Such latency requirements are likely to be addressed by means of optimized designs (DNS, in particular), too.

Relying upon local DNS resolvers will therefore contribute to meet the aforementioned service requirements. The use of external resolvers is likely to induce an extra service delay which exceeds by far the service target.

This document focuses on the support of DNS-over-HTTPS (DoH) [<u>RFC8484</u>] or DNS-over-TLS (DoT) [<u>RFC7858</u>] in local networks. In particular, the document describes how a local DoH/DoT server can be discovered and used by connected hosts. This document specifies options that allow DNS clients to discover local DoT/DoH servers. In particular, <u>Section 4</u> describes DHCP, DHCPv6, and RA options to convey the Authentication Domain Name (ADN, defined in [<u>RFC8310</u>]).

Some ISPs rely upon external resolvers (e.g., outsourced service or public resolvers); these ISPs provide their customers with the IP addresses of these resolvers. These addresses are typically configured on CPEs using the same mechanisms listed above. Likewise, users can modify the default DNS configuration of their CPEs (e.g., supplied by their ISP) to configure their favorite DNS servers. This document permits such deployments.

## 2. Terminology

The key words "MUST", "MUST NOT", "REQUIRED", "SHALL", "SHALL NOT", "SHOULD", "SHOULD NOT", "RECOMMENDED", "NOT RECOMMENDED", "MAY", and "OPTIONAL" in this document are to be interpreted as described in <u>BCP</u> <u>14</u> [<u>RFC2119</u>][RFC8174] when, and only when, they appear in all capitals, as shown here.

This document makes use of the terms defined in [<u>RFC8499</u>] and [<u>I-D.ietf-dnsop-terminology-ter</u>].

'DOH/DOT' refers to DNS-over-HTTPS and/or DNS-over-TLS.

# 3. Sample Deployment Scenarios

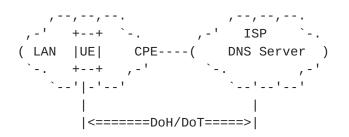
ISPs have developed an expertise in managing service-specific configuration information (e.g., CPE WAN Management Protocol [TR-069]). For example, these tools may be used to provision the authentication domain name information (ADN) to managed CPEs if DoH/

DoT is supported by a local network similar to what is depicted in Figure 2.

DoH-capable (or DoT) clients establish the DoH (or DoT) session with the discovered DNS server.

If a DNS client supports both DoT and DoH, the client try to establish DoH/DoT sessions with the discovered DNS server to determine whether these servers support DoH and/or DoT (<u>Section 5</u>). Alternatively, the DNS client may discover whether the DNS server in the local network supports DoH/DoT by using the mechanism discussed in <u>Section 6</u>.

(a) Fixed Networks



(b) Cellular Networks

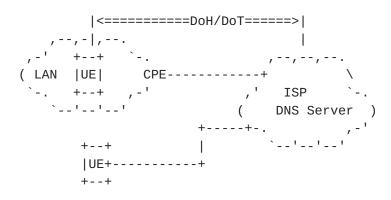


Figure 2: DoH/DoT in the WAN

Figure 2 shows the scenario where the CPE relays the list of DoT/DoH servers it learns for the network by using mechanisms like DHCP or a specific Router Advertisement message. In such context, direct DoH/ DoT sessions will be established between a host serviced by a CPE and an ISP-supplied DoT/DoH server (see the example depicted in Figure 3 for a DoH/DoT-capable host).

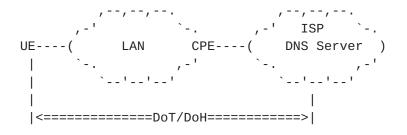


Figure 3: Direct DoH/DoT Sessions

Figure 4 shows a deployment where the CPE embeds a caching DNS forwarder. The CPE advertises itself as the default DNS server to the hosts it serves. The CPE relies upon DHCP or RA to advertise itself to internal hosts as the default DoT/DoH/Do53 server. When receiving a DNS request it cannot handle locally, the CPE forwards the request to an upstream DoH/DoT/Do53 resolver. Such deployment is required for IPv4 service continuity purposes (e.g., [I-D.ietf-v6ops-rfc7084-bis]) or for supporting advanced services within the home (e.g., malware filtering, parental control, Manufacturer Usage Description (MUD, [RFC8520] to only allow intended communications to and from an IoT device)). When the CPE behaves as a DNS forwarder, DNS communications can be decomposed into two legs:

o The leg between an internal host and the CPE.

o The leg between the CPE and an upstream DNS resolver.

An ISP that offers DoH/DoT to its customers may enable DoH/DoT in both legs as shown in Figure 4. Additional considerations related to this deployment are discussed in <u>Section 7</u>.

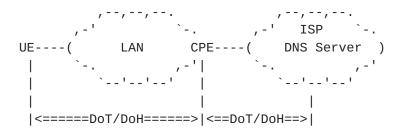


Figure 4: Proxied DoH/DoT Sessions

### 4. DNS Reference Identifier Option

This section describes how a DNS client can discover the ADN of local DoH/DoT server(s) using DHCP (Sections 4.1 and 4.2) and Neighbor Discovery protocol (Section 4.3).

Internet-Draft

As reported in <u>Section 1.7.2 of [RFC6125]</u>:

"few certification authorities issue server certificates based on IP addresses, but preliminary evidence indicates that such certificates are a very small percentage (less than 1%) of issued certificates".

In order to allow for PKIX-based authentication between a DNS client and a DoH/DoT server while accommodating the current best practices for issuing certificates, this document allows for configuring an authentication domain name to be presented as a reference identifier for DNS authentication purposes.

The DNS client establishes a DoH/DoT session with the discovered DNS IP address(es) (Section 5) and uses the mechanism discussed in Section 8 of [RFC8310] to authenticate the DNS server certificate using the authentication domain name conveyed in the DNS Reference Identifier.

If the DNS Reference Identifier is discovered by a host using both RA and DHCP, the rules discussed in <u>Section 5.3.1 of [RFC8106]</u> MUST be followed.

#### 4.1. DHCPv6 DNS Reference Identifier Option

The DHCPv6 DNS Reference Identifier option is used to configure an authentication domain name of the DoH/DoT server. The format of this option is shown in Figure 5.

Figure 5: DHCPv6 DNS Reference Identifier Option

The fields of the option shown in Figure 5 are as follows:

- o Option-code: OPTION\_V6\_DNS\_RI (TBA1, see Section 9.1)
- o Option-length: Length of the Authentication Domain Name field in octets.

 Authentication Domain Name: A fully qualified domain name of the DoH/DoT server. This field is formatted as specified in <u>Section 10 of [RFC8415]</u>.

An example of the Authentication Domain Name encoding is shown in Figure 6. This example conveys the FQDN "doh1.example.com.".

+----+ | 0x04 | d | o | h | 1 | 0x07 | e | x | a | +----+ | m | p | 1 | e | 0x03 | c | o | m | 0x00 | +----+

Figure 6: An example of the authentication-domain-name Encoding

### **4.2**. DHCP DNS Reference Identifier Option

The DHCP DNS Reference Identifier option is used to configure an authentication domain name of the DoH/DoT server. The format of this option is illustrated in Figure 7.

The values s1, s2, s3, etc. represent the domain name labels in the domain name encoding.

Figure 7: DHCP DNS Reference Identifier Option

The fields of the option shown in Figure 7 are as follows:

- o Code: OPTION\_V4\_DNS\_RI (TBA2, see <u>Section 9.2</u>).
- o Length: Includes the length of the Authentication Domain Name field in octets.
- o Authentication Domain Name: The domain name of the DoH/DoT server. This field is formatted as specified in <u>Section 10 of [RFC8415]</u>.

#### 4.3. RA DNS Reference Identifier Option

The IPv6 Router Advertisement (RA) DNS Reference Identifier option is used to configure an authentication domain name of the DoH/DoT server. The format of this option is illustrated in Figure 8.

0 1 2 3 0 1 2 3 4 5 6 7 8 9 0 1 2 3 4 5 6 7 8 9 0 1 2 3 4 5 6 7 8 9 0 1 Type | Length | Reserved Lifetime Authentication Domain Name 

Figure 8: RA DNS Reference Identifier Option

The fields of the option shown in Figure 8 are as follows:

- o Type: 8-bit identifier of the DNS Reference Identifier Option as assigned by IANA (TBA3, see <u>Section 9.3</u>).
- o Length: 8-bit unsigned integer. The length of the option (including the Type and Length fields) is in units of 8 octets.
- o Reserved: This field is unused. It MUST be initialized to zero by the sender and MUST be ignored by the receiver.
- o Lifetime: 32-bit unsigned integer. The maximum time in seconds (relative to the time the packet is received) over which the authentication domain name MAY be used as a DNS Reference Identifier.

The value of Lifetime SHOULD by default be at least 3 \* MaxRtrAdvInterval, where MaxRtrAdvInterval is the maximum RA interval as defined in [RFC4861].

A value of all one bits (0xffffffff) represents infinity.

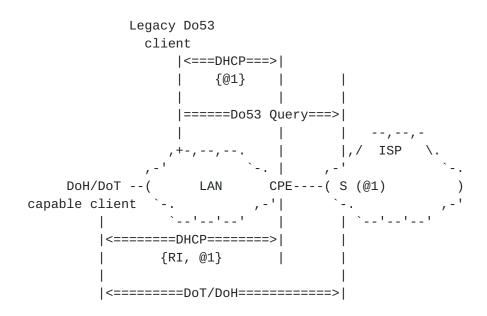
A value of zero means that the DNS Reference Identifier MUST no longer be used.

o Authentication Domain Name: The domain name of the DoH/DoT server. This field is formatted as specified in <u>Section 10 of [RFC8415]</u>.

#### 5. Locating DoH/DoT Servers

A CPE or a host relies upon discovery mechanisms (such as PCO, DHCP, or RA) to retrieve DoH/DoT servers' reachability information. In the various scenarios sketched in Section 3, Do53, DoH, and DoT may terminate on the same IP address (or distinct IP addresses as depicted in Figure 10). Terminating Do53/DoH/DoT on the same or distinct IP addresses is deployment-specific.

From an IP reachability standpoint, DoH/DoT servers SHOULD be located by their address literals rather than their names. This avoids adding a dependency on another server to resolve the DoH/DoT name. Concretely, if Do53/DoH/DoT terminate on same IP addresses, existing discovery mechanisms [RFC2132][RFC3646][RFC8106] can be leveraged to learn the IP addresses of DoT/DoH servers while an authentication domain name is supplied by one of the options discussed in <u>Section 4</u>. An example is depicted in Figure 9.




Legend:

- \* S: DNS server
- \* {@1}: IP address of S; returned in a DHCP Domain Name Server option
- \* RI: DNS Reference Identifier

Figure 9: Locating DoH/DoT/Do53 (Same DNS Server)

Boucadair, et al. Expires September 10, 2020 [Page 10]



Legend:

- \* S1: Do53 server
- \* S2: DoH/DoT server
- \* @1: IP address of S1
- \* @1: IP address of S2
- \* RI: DNS Reference Identifier

Figure 10: Locating DoH/DoT/Do53 (Distinct Servers)

The following sub-sections discusses the conditions under which discovered DoT/DoH server can be used.

## **<u>5.1</u>**. DoT/DoH Auto-Upgrade

Additional considerations are discussed below for the use of DoH and DoT servers provided by local networks:

- o If the DNS server's IP address discovered by using DHCP/RA is preconfigured in the OS or Browser as a verified resolver (e.g., part of an auto-upgrade program such as [<u>Auto-upgrade</u>]), the DNS client auto-upgrades to use the pre-configured DoH/DoT server tied to the discovered DNS server IP address. In such a case the DNS client will perform additional check out of band, such as confirming that the Do53 IP address and the DoH server are owned and operated by the same organisation.
- o Similarly, if the ADN conveyed in DHCP/RA (<u>Section 4</u>) is preconfigured in the OS or browser as a verified resolver, the DNS client auto-upgrades to establish a DoH/DoT session with the ADN.

In such case, the DNS client matches the domain name in the DNS Reference Identifier DHCP/RA option with the 'DNS-ID' identifier type within subjectAltName entry in the server certificate conveyed in the TLS handshake.

# 5.2. Other Deployment Options

Some deployment options to securely configure hosts are discussed below. These options are provided for the sake of completeness.

- o If Device Provisioning Protocol (DPP) [DPP] is used, the configurator can securely configure devices in the home network with the local DoT/DoH server using DPP. If the DoT/DoH servers use raw public keys [RFC7250], the Subject Public Key Info (SPKI) pin set [RFC7250] of raw public keys may be encoded in a QR code. The configurator (e.g., mobile device) can scan the QR code and provision SPKI pin set in OS/Browser. The configurator can inturn securely configure devices (e.g., thermostat) in the home network with the SPKI pin set using DPP.
- o If a CPE is co-located with security services within the home network, the CPE can use WPA-PSK but with unique pre-shared keys for different endpoints to deal with security issues. In such networks, [I-D.reddy-dprive-bootstrap-dns-server] may be used to securely bootstrap endpoint devices with the authentication domain name and DNS server certificate of the local network's DoH/DoT server.

The OS would not know if the WPA pre-shared-key is the same for all clients or a unique pre-shared key is assigned to the host. Hence, the user has to indicate to the system that a unique preshared key is assigned to trigger the bootstrapping procedure.

If the device joins a home network using a single shared password among all the attached devices, a compromised device can host a fake access point, and the device cannot be securely bootstrapped with the home network's DOH/DoT server.

### 6. DoT and DoH DNS-SD Considerations

As an alternative to probing discovered DNS servers in order to check (1) whether they support DoT and/or DoH, and (2) whether customized port numbers are used (instead of 443/853 port numbers), a DNS client MAY use DNS-based Service Discovery (DNS-SD) [<u>RFC6763</u>].

DNS-SD defines a set of naming rules for certain DNS record types that they use for advertising and discovering services. <u>Section 4.1</u>

of [<u>RFC6763</u>] specifies that a service instance name in DNS-SD has the following structure:

<Instance> . <Service> . <Domain>

The <Domain> portion specifies the authentication domain name (<u>Section 4</u>). The <Service> portion of the DNS service instance name MUST be "\_domain-s.\_tcp" (<u>Section 6 of [RFC7858]</u>) or "\_doh.\_tcp" (<u>Section 9.4</u>). If no DNS-SD records can be retrieved by the DNS client, it MUST wait a time period that is appropriate for the encountered error (e.g., NXDOMAIN, timeout, etc.).

If DoH is supported by the DNS server, the DNS client may request the URI resource record type [RFC7553] using the domain name discovered using DNS Reference Identifier DHCP/RA option (Section 4) to use the HTTPS URI scheme (Section 3 of [RFC8484]).

#### 7. Hosting DoH/DoT Forwarder in the CPE

The following mechanisms can be used to host a DoH/DoT forwarder in the CPE:

ACME: If a CPE is co-located with security services (e.g., malware filtering, parental control, MUD), the ISP can assign a unique FQDN (e.g., cpe1.example.com) and a domain-validated public certificate to the DoH/DoT forwarder hosted on the CPE. Automatic Certificate Management Environment (ACME) [RFC8555] can be used to automate certificate management functions such as domain validation procedure, certificate issuance and certificate revocation.

Alternatively, the security service provider can assign a unique FQDN to the managed CPE. DNS requests to the forwarder are sent to the internal IP address, not the external one. The DoH/DoT forwarder will act like a private DoT/DoH server only be accessible from within the home network.

Redirection: An ISP-managed CPE can be configured with the ISP's DoH/DoT resolver IP addresses and ADN, which it will communicate to internal hosts using DHCP/RA. Upon joining the network, a DoH/ DoT client follows the procedure specified in <u>Section 5.1</u> to upgrade to DoT/DoH.

Once the DoH session is established, the ISP DoH/DoT server uses HTTP redirection (<u>Section 6.4.4 in [RFC7231]</u>) to redirect the DNS client to the DoH forwarder hosted on the CPE (e.g., cpe1-internal.example.net). The DNS client either uses Do53 or opportunistic privacy profile (<u>Section 7.2 of [RFC8310]</u>) to

resolve the domain name in the redirected URI and eventually establishes DoH session with the DoH forwarder in the CPE reachable on the LAN interface. A simplified example is illustrated in Figure 11.

PKIX authentication [<u>RFC6125</u>] based upon the domain name in the redirected URI will detect rogue DNS servers.

A DNS client that successfully connects to a redirected DoH server may choose to locally cache the server host IP addresses in order to not have to repeat the Do53 query.

--,--,-ISP DoH/DoT --( LAN CPE----( S (@1) ,-'| capable client `\_\_'\_\_' |<=====DHCP=====>| {RI, @1} |<======DoH======>| |<-----303 (See Other)-----|</pre> |---->| Query---->| <----CPE's LAN @-----|</pre> |<=====DoH=====>| Legend: \* S: DoH/DoT server \* @1: IP address of S

Figure 11: A Simplified Example of Redirection to the DNS Forwarder in the CPE

#### **8**. Security Considerations

An attacker can get a domain name, domain-validated public certificate from a CA, host a DoT/DoH server and claim the best DNS privacy preservation policy. Also, an attacker within the home network can use the public IP address, get an 'IP address'-validated public certificate from a CA, host a DoT/DoH server and claim the best DNS privacy preservation policy.

Because DHCP/RA messages are not encrypted or protected against modification in any way, their content can be spoofed or modified by compromised devices within the home network. An attacker can spoof

DoH/DoT in Home and Mobile

the DHCP/RA response to provide the attacker's DoT/DoH server. Note that such an attacker can launch other attacks as discussed in <u>Section 22 of [RFC8415]</u>. Furthermore, if the browser or the OS is pre-configured with a list of DNS servers and some of which perform malware filtering while others do not, an attacker can prevent contacting the preferred filtering DNS servers causing a downgrade attack to a non-filtering DNS server, which the attacker can leverage to deliver malware.

The primary attacks against the methods described in <u>Section 6</u> are the ones that would lead to impersonation of a DNS server and spoofing the DNS response to indicate that the DNS server does not support DoH or DoT. To protect against DNS-vectored attacks, secured DNS (DNSSEC) can be used to ensure the validity of the received DNS records received. Impersonation of a DOH/DoT server is prevented by validating the certificate presented by the DoH/DoT server. If DHCP/ RA conveys an ADN, but the DNS-SD lookup indicates that the DNS server does not support DOH/DoT, the DNS client can detect the DNS response is spoofed.

The use of DoH/DoT also depends on the user's policies. For example, the user may indicate his/her consent to use (or not) the locallydiscovered DoH/DoT server or request to review human-readable privacy policy information of a selected DNS server to assess whether that DNS server performs DNS-based content filtering (e.g., [<u>I-D.reddy-dprive-dprive-privacy-policy</u>]). The DNS client is assumed to adhere to these policies. This document does not make any assumption about the structure of such policies nor mandates specific requirements. Such policies and their handling is out of scope.

DoH/DoT servers discovered using insecure discovery mechanisms like DHCP/RA are used by a DNS client if the insecurely discovered DoH/DoT server is pre-configured in the OS or the browser. <u>Section 5.1</u> identifies a set of deployment options under which DHCP/RA RI options can be used.

If the insecurely discovered DoH/DoT server is not pre-configured in the OS or browser, the client may validate the signatory (e.g., cryptographically attested by the ISP). However, as discussed above, the use of policies to select servers is out of scope of this document.

DoT/DoH sessions with rogue servers spoofing the IP address of a DNS server will fail because the DNS client will fail to authenticate that rogue server based upon PKIX authentication [<u>RFC6125</u>] based upon the authentication domain name in the Reference Identifier Option. DNS clients that ignore authentication failures and accept spoofed

Boucadair, et al. Expires September 10, 2020 [Page 15]

certificates will be subject to attacks (e.g., redirect to malicious servers, intercept sensitive data).

TCP connections received outside the home network MUST be discarded by the DoH/DoT forwarder in the CPE. This behavior adheres to REQ#8 in [<u>RFC6092</u>]; it MUST apply for both IPv4 and IPv6.

### 9. IANA Considerations

## 9.1. DHCPv6 Option

IANA is requested to assign the following new DHCPv6 Option Code in the registry maintained in: <u>https://www.iana.org/assignments/dhcpv6-parameters/dhcpv6-parameters.xhtml#dhcpv6-parameters-2</u>.

++   Value   Description     ++	Client   ORO	Singleton   Option	Reference   
TBA1   OPTION_V6_DNS_RI ++	Yes	Yes	[ThisDocument]

# 9.2. DHCP Option

IANA is requested to assign the following new DHCP Option Code in the registry maintained in: <u>https://www.iana.org/assignments/bootp-dhcp-parameters.xhtml#options</u>.

1 5 1	Data     Length	Meaning	Reference   
TBA2   OPTION_V4_DNS_RI       	 	authentication domain name	[ThisDocument]         

# 9.3. RA Option

IANA is requested to assign the following new IPv6 Neighbor Discovery Option type in the "IPv6 Neighbor Discovery Option Formats" subregistry under the "Internet Control Message Protocol version 6 (ICMPv6) Parameters" registry maintained in <a href="http://www.iana.org/assignments/icmpv6-parameters/">http://www.iana.org/assignments/icmpv6-parameters/</a> <a href="http://www.iana.org/assignments/icmpv6-parameters-5">icmpv6-parameters/</a>

++	++
Type   Description	Reference
++	++
TBA3   DNS Reference Identifier Option	
	, ,

## 9.4. Service Name

IANA is requested to allocate the following service name from the registry available at: <a href="https://www.iana.org/assignments/service-names-port-numbers.xhtml">https://www.iana.org/assignments/service-names-port-numbers.xhtml</a>.

Service Name:	doh
Port Number:	N/A
Transport Protocol(s):	ТСР
Description:	DNS-over-HTTPS
Assignee:	IESG <iesg@ietf.org></iesg@ietf.org>
Contact:	<pre>IETF Chair <chair@ietf.org></chair@ietf.org></pre>
Reference:	[ThisDocument]

#### <u>10</u>. Acknowledgements

Many thanks to Christian Jacquenet for the review.

Thanks to Tommy Jensen, Stephen Farrell, and Martin Thomson for the comments.

#### **<u>11</u>**. References

### <u>**11.1</u>**. Normative References</u>

- [RFC2119] Bradner, S., "Key words for use in RFCs to Indicate Requirement Levels", <u>BCP 14</u>, <u>RFC 2119</u>, DOI 10.17487/RFC2119, March 1997, <<u>https://www.rfc-editor.org/info/rfc2119</u>>.
- [RFC2132] Alexander, S. and R. Droms, "DHCP Options and BOOTP Vendor Extensions", <u>RFC 2132</u>, DOI 10.17487/RFC2132, March 1997, <<u>https://www.rfc-editor.org/info/rfc2132</u>>.
- [RFC4861] Narten, T., Nordmark, E., Simpson, W., and H. Soliman, "Neighbor Discovery for IP version 6 (IPv6)", <u>RFC 4861</u>, DOI 10.17487/RFC4861, September 2007, <<u>https://www.rfc-editor.org/info/rfc4861</u>>.
- [RFC6763] Cheshire, S. and M. Krochmal, "DNS-Based Service Discovery", <u>RFC 6763</u>, DOI 10.17487/RFC6763, February 2013, <<u>https://www.rfc-editor.org/info/rfc6763</u>>.

- [RFC7858] Hu, Z., Zhu, L., Heidemann, J., Mankin, A., Wessels, D., and P. Hoffman, "Specification for DNS over Transport Layer Security (TLS)", <u>RFC 7858</u>, DOI 10.17487/RFC7858, May 2016, <<u>https://www.rfc-editor.org/info/rfc7858</u>>.
- [RFC8106] Jeong, J., Park, S., Beloeil, L., and S. Madanapalli, "IPv6 Router Advertisement Options for DNS Configuration", <u>RFC 8106</u>, DOI 10.17487/RFC8106, March 2017, <<u>https://www.rfc-editor.org/info/rfc8106</u>>.
- [RFC8174] Leiba, B., "Ambiguity of Uppercase vs Lowercase in <u>RFC</u> 2119 Key Words", <u>BCP 14</u>, <u>RFC 8174</u>, DOI 10.17487/RFC8174, May 2017, <<u>https://www.rfc-editor.org/info/rfc8174</u>>.
- [RFC8310] Dickinson, S., Gillmor, D., and T. Reddy, "Usage Profiles for DNS over TLS and DNS over DTLS", <u>RFC 8310</u>, DOI 10.17487/RFC8310, March 2018, <<u>https://www.rfc-editor.org/info/rfc8310</u>>.
- [RFC8415] Mrugalski, T., Siodelski, M., Volz, B., Yourtchenko, A., Richardson, M., Jiang, S., Lemon, T., and T. Winters, "Dynamic Host Configuration Protocol for IPv6 (DHCPv6)", <u>RFC 8415</u>, DOI 10.17487/RFC8415, November 2018, <<u>https://www.rfc-editor.org/info/rfc8415</u>>.
- [RFC8484] Hoffman, P. and P. McManus, "DNS Queries over HTTPS (DoH)", <u>RFC 8484</u>, DOI 10.17487/RFC8484, October 2018, <<u>https://www.rfc-editor.org/info/rfc8484</u>>.

# **<u>11.2</u>**. Informative References

[Auto-upgrade]

The Unicode Consortium, "DoH providers: criteria, process for Chrome", <docs.google.com/document/ d/128i2YTV2C7T6Gr3I-81zlQ-\_Lprnsp24qzy\_20Z1Psw/edit>.

[DPP] The Wi-Fi Alliance, "Device Provisioning Protocol Specification", <<u>https://www.wi-</u> fi.org/download.php?file=/sites/default/files/private/ Device\_Provisioning\_Protocol\_Specification\_v1.1\_1.pdf>.

[I-D.ietf-dnsop-terminology-ter]

Hoffman, P., "Terminology for DNS Transports and Location", <u>draft-ietf-dnsop-terminology-ter-01</u> (work in progress), February 2020.

[I-D.ietf-v6ops-rfc7084-bis]

Palet, J., "Basic Requirements for IPv6 Customer Edge Routers", <u>draft-ietf-v6ops-rfc7084-bis-04</u> (work in progress), June 2017.

[I-D.reddy-dprive-bootstrap-dns-server]

Reddy.K, T., Wing, D., Richardson, M., and M. Boucadair, "A Bootstrapping Procedure to Discover and Authenticate DNS-over-(D)TLS and DNS-over-HTTPS Servers", <u>draft-reddy-</u> <u>dprive-bootstrap-dns-server-07</u> (work in progress), February 2020.

[I-D.reddy-dprive-dprive-privacy-policy]

Reddy.K, T., Wing, D., Richardson, M., and M. Boucadair, "DNS Server Privacy Statement and Filtering Policy with Assertion Token", <u>draft-reddy-dprive-dprive-privacy-</u> <u>policy-03</u> (work in progress), March 2020.

- [RFC3646] Droms, R., Ed., "DNS Configuration options for Dynamic Host Configuration Protocol for IPv6 (DHCPv6)", <u>RFC 3646</u>, DOI 10.17487/RFC3646, December 2003, <<u>https://www.rfc-editor.org/info/rfc3646</u>>.
- [RFC6092] Woodyatt, J., Ed., "Recommended Simple Security Capabilities in Customer Premises Equipment (CPE) for Providing Residential IPv6 Internet Service", <u>RFC 6092</u>, DOI 10.17487/RFC6092, January 2011, <<u>https://www.rfc-editor.org/info/rfc6092</u>>.
- [RFC6125] Saint-Andre, P. and J. Hodges, "Representation and Verification of Domain-Based Application Service Identity within Internet Public Key Infrastructure Using X.509 (PKIX) Certificates in the Context of Transport Layer Security (TLS)", <u>RFC 6125</u>, DOI 10.17487/RFC6125, March 2011, <<u>https://www.rfc-editor.org/info/rfc6125</u>>.
- [RFC7231] Fielding, R., Ed. and J. Reschke, Ed., "Hypertext Transfer Protocol (HTTP/1.1): Semantics and Content", <u>RFC 7231</u>, DOI 10.17487/RFC7231, June 2014, <<u>https://www.rfc-editor.org/info/rfc7231</u>>.
- [RFC7250] Wouters, P., Ed., Tschofenig, H., Ed., Gilmore, J., Weiler, S., and T. Kivinen, "Using Raw Public Keys in Transport Layer Security (TLS) and Datagram Transport Layer Security (DTLS)", <u>RFC 7250</u>, DOI 10.17487/RFC7250, June 2014, <<u>https://www.rfc-editor.org/info/rfc7250</u>>.

- [RFC7553] Faltstrom, P. and O. Kolkman, "The Uniform Resource Identifier (URI) DNS Resource Record", <u>RFC 7553</u>, DOI 10.17487/RFC7553, June 2015, <https://www.rfc-editor.org/info/rfc7553>.
- [RFC7969] Lemon, T. and T. Mrugalski, "Customizing DHCP Configuration on the Basis of Network Topology", <u>RFC 7969</u>, DOI 10.17487/RFC7969, October 2016, <<u>https://www.rfc-editor.org/info/rfc7969</u>>.
- [RFC8499] Hoffman, P., Sullivan, A., and K. Fujiwara, "DNS Terminology", <u>BCP 219</u>, <u>RFC 8499</u>, DOI 10.17487/RFC8499, January 2019, <<u>https://www.rfc-editor.org/info/rfc8499</u>>.
- [RFC8520] Lear, E., Droms, R., and D. Romascanu, "Manufacturer Usage Description Specification", <u>RFC 8520</u>, DOI 10.17487/RFC8520, March 2019, <<u>https://www.rfc-editor.org/info/rfc8520</u>>.
- [RFC8555] Barnes, R., Hoffman-Andrews, J., McCarney, D., and J. Kasten, "Automatic Certificate Management Environment (ACME)", <u>RFC 8555</u>, DOI 10.17487/RFC8555, March 2019, <<u>https://www.rfc-editor.org/info/rfc8555</u>>.
- [TR-069] The Broadband Forum, "CPE WAN Management Protocol", December 2018, <<u>https://www.broadband-</u> forum.org/technical/download/TR-069.pdf>.
- [TS.24008]

3GPP, "Mobile radio interface Layer 3 specification; Core network protocols; Stage 3 (Release 16)", December 2019, <<u>http://www.3gpp.org/DynaReport/24008.htm</u>>.

### Appendix A. Customized DHCP Configuration

In deployment where DoH/DoT/Do53 are not co-located, an ISP may return a list of servers that is composed of DoH (and/or DoT) and Do53 servers. A host that is also DoH-capable (and/or DoT-capable), will try to establish a DoH (and/or DoT) session to that list. DoT and/or DoH are supported if the client succeeds to establish a session.

Let's consider that the DoH server is reachable at 2001:db8:122:300::2 while the Do53 server is reachable at 2001:db8:122:300::1. The DHCP server will then return a list that includes both 2001:db8:122:300::1 and 2001:db8:122:300::2 to a requesting DNS client. That list is passed to the DNS client. A

legacy Do53 client will select 2001:db8:122:300::1 while a DoH client will select 2001:db8:122:300::2.

Alternatively, the DHCP server may return a customized DNS configuration ([RFC7969]) as a function of the requested DHCP options. For example, if the DHCP client does not include a DNS Reference Identifier option in its request, the DHCP server will return the IP address of the Do53 server (2001:db8:122:300::1). If a DNS Reference Identifier option is present in the request, the DHCP server returns the IP address(es) of the DoH server (2001:db8:122:300::2) (or 2001:db8:122:300::2 and 2001:db8:122:300::1 in this order).

# Authors' Addresses

Mohamed Boucadair Orange Rennes 35000 France

Email: mohamed.boucadair@orange.com

Tirumaleswar Reddy McAfee, Inc. Embassy Golf Link Business Park Bangalore, Karnataka 560071 India

Email: TirumaleswarReddy\_Konda@McAfee.com

Dan Wing Citrix Systems, Inc. USA

Email: dwing-ietf@fuggles.com

Neil Cook Open-Xchange UK

Email: neil.cook@noware.co.uk