CoRE Working Group
Internet-Draft
Intended status: Standards Track

Expires: April 23, 2014

C. Bormann
Universitaet Bremen TZI
Z. Shelby, Ed.
Sensinode
October 20, 2013

Blockwise transfers in CoAP draft-ietf-core-block-13

Abstract

CoAP is a RESTful transfer protocol for constrained nodes and networks. Basic CoAP messages work well for the small payloads we expect from temperature sensors, light switches, and similar building-automation devices. Occasionally, however, applications will need to transfer larger payloads -- for instance, for firmware updates. With HTTP, TCP does the grunt work of slicing large payloads up into multiple packets and ensuring that they all arrive and are handled in the right order.

CoAP is based on datagram transports such as UDP or DTLS, which limits the maximum size of resource representations that can be transferred without too much fragmentation. Although UDP supports larger payloads through IP fragmentation, it is limited to 64 KiB and, more importantly, doesn't really work well for constrained applications and networks.

Instead of relying on IP fragmentation, this specification extends basic CoAP with a pair of "Block" options, for transferring multiple blocks of information from a resource representation in multiple request-response pairs. In many important cases, the Block options enable a server to be truly stateless: the server can handle each block transfer separately, with no need for a connection setup or other server-side memory of previous block transfers.

In summary, the Block options provide a minimal way to transfer larger representations in a block-wise fashion.

Status of This Memo

This Internet-Draft is submitted in full conformance with the provisions of $\underline{\mathsf{BCP}}$ 78 and $\underline{\mathsf{BCP}}$ 79.

Internet-Drafts are working documents of the Internet Engineering Task Force (IETF). Note that other groups may also distribute working documents as Internet-Drafts. The list of current Internet-Drafts is at http://datatracker.ietf.org/drafts/current/.

Internet-Drafts are draft documents valid for a maximum of six months and may be updated, replaced, or obsoleted by other documents at any time. It is inappropriate to use Internet-Drafts as reference material or to cite them other than as "work in progress."

This Internet-Draft will expire on April 23, 2014.

Copyright Notice

Copyright (c) 2013 IETF Trust and the persons identified as the document authors. All rights reserved.

This document is subject to BCP 78 and the IETF Trust's Legal Provisions Relating to IETF Documents

(http://trustee.ietf.org/license-info) in effect on the date of publication of this document. Please review these documents carefully, as they describe your rights and restrictions with respect to this document. Code Components extracted from this document must include Simplified BSD License text as described in Section 4.e of the Trust Legal Provisions and are provided without warranty as described in the Simplified BSD License.

Table of Contents

<u>1</u> . Int	roduction		3
<u>2</u> . Blo	ock-wise transfers		4
<u>2.1</u> .	The Block Options		5
<u>2.2</u> .	Structure of a Block Option		6
<u>2.3</u> .	Block Options in Requests and Responses		8
<u>2.4</u> .	Using the Block2 Option		9
<u>2.5</u> .	Using the Block1 Option		11
<u>2.6</u> .	Combining Blockwise Transfers with the Observe Option		12
<u>2.7</u> .	Combining Block1 and Block2		<u>13</u>
<u>2.8</u> .	Combining Block2 with Multicast		<u>13</u>
<u>3</u> . Exa	amples		<u>13</u>
<u>3.1</u> .	Block2 Examples		<u>14</u>
<u>3.2</u> .	Block1 Examples		<u>16</u>
<u>3.3</u> .	Combining Block1 and Block2		18
<u>3.4</u> .	Combining Observe and Block2		<u>19</u>
<u>4</u> . The	e Size Options		22
<u>5</u> . HTT	TP Mapping Considerations		23
<u>6</u> . IAN	IA Considerations		<u>24</u>
<u>7</u> . Sec	curity Considerations		25
<u>7.1</u> .	Mitigating Resource Exhaustion Attacks		26
<u>7.2</u> .	Mitigating Amplification Attacks		26
8. Ack	knowledgements		27
9. Ref	erences		<u>27</u>
<u>9.1</u> .	Normative References		<u>27</u>

<u>9.2</u> .	Informative	References									28
Authors	' Addresses										28

1. Introduction

The CoRE WG is tasked with standardizing an Application Protocol for Constrained Networks/Nodes, CoAP. This protocol is intended to provide RESTful [REST] services not unlike HTTP [RFC2616], while reducing the complexity of implementation as well as the size of packets exchanged in order to make these services useful in a highly constrained network of themselves highly constrained nodes.

This objective requires restraint in a number of sometimes conflicting ways:

- o reducing implementation complexity in order to minimize code size,
- o reducing message sizes in order to minimize the number of fragments needed for each message (in turn to maximize the probability of delivery of the message), the amount of transmission power needed and the loading of the limited-bandwidth channel,
- o reducing requirements on the environment such as stable storage, good sources of randomness or user interaction capabilities.

COAP is based on datagram transports such as UDP, which limit the maximum size of resource representations that can be transferred without creating unreasonable levels of IP fragmentation. In addition, not all resource representations will fit into a single link layer packet of a constrained network, which may cause adaptation layer fragmentation even if IP layer fragmentation is not required. Using fragmentation (either at the adaptation layer or at the IP layer) to enable the transport of larger representations is possible up to the maximum size of the underlying datagram protocol (such as UDP), but the fragmentation/reassembly process burdens the lower layers with conversation state that is better managed in the application layer.

The present specification defines a pair of CoAP options to enable _block-wise_ access to resource representations. The Block options provide a minimal way to transfer larger resource representations in a block-wise fashion. The overriding objective is to avoid the need for creating conversation state at the server for block-wise GET requests. (It is impossible to fully avoid creating conversation state for POST/PUT, if the creation/replacement of resources is to be atomic; where that property is not needed, there is no need to create server conversation state in this case, either.)

In summary, this specification adds a pair of Block options to CoAP that can be used for block-wise transfers. Benefits of using these options include:

- o Transfers larger than what can be accommodated in constrainednetwork link-layer packets can be performed in smaller blocks.
- o No hard-to-manage conversation state is created at the adaptation layer or IP layer for fragmentation.
- o The transfer of each block is acknowledged, enabling retransmission if required.
- o Both sides have a say in the block size that actually will be used.
- o The resulting exchanges are easy to understand using packet analyzer tools and thus quite accessible to debugging.
- o If needed, the Block options can also be used (without changes) to provide random access to power-of-two sized blocks within a resource representation.

The key words "MUST", "MUST NOT", "REQUIRED", "SHALL", "SHALL NOT", "SHOULD", "SHOULD NOT", "RECOMMENDED", "MAY", and "OPTIONAL" in this document are to be interpreted as described in RFC 2119, BCP 14 [RFC2119] and indicate requirement levels for compliant CoAP implementations.

In this document, the term "byte" is used in its now customary sense as a synonym for "octet".

Where bit arithmetic is explained, this document uses the notation familiar from the programming language C, except that the operator "**" stands for exponentiation.

2. Block-wise transfers

As discussed in the introduction, there are good reasons to limit the size of datagrams in constrained networks:

- o by the maximum datagram size (~ 64 KiB for UDP)
- o by the desire to avoid IP fragmentation (MTU of 1280 for IPv6)
- o by the desire to avoid adaptation layer fragmentation (60-80 bytes for 6LoWPAN [RFC4919])

When a resource representation is larger than can be comfortably transferred in the payload of a single CoAP datagram, a Block option can be used to indicate a block-wise transfer. As payloads can be sent both with requests and with responses, this specification provides two separate options for each direction of payload transfer. In identifying these options, we use the number 1 to refer to the transfer of the resource representation that pertains to the request, and the number 2 to refer to the transfer of the resource representation for the response.

In the following, the term "payload" will be used for the actual content of a single CoAP message, i.e. a single block being transferred, while the term "body" will be used for the entire resource representation that is being transferred in a block-wise fashion. The Content-Format option applies to the body, not to the payload, in particular the boundaries between the blocks may be in places that are not separating whole units in terms of the structure, encoding, or content-coding used by the Content-Format.

In most cases, all blocks being transferred for a body will be of the same size. The block size is not fixed by the protocol. To keep the implementation as simple as possible, the Block options support only a small range of power-of-two block sizes, from 2**4 (16) to 2**10 (1024) bytes. As bodies often will not evenly divide into the powerof-two block size chosen, the size need not be reached in the final block (but even for the final block, the chosen power-of-two size will still be indicated in the block size field of the Block option).

2.1. The Block Options

Type C U N R Nam	e Format Length Default	ĺ
23 C U - - Blo	ck2 uint	I
	ck1 uint	•

Table 1: Block Option Numbers

Both Block1 and Block2 options can be present both in request and response messages. In either case, the Block1 Option pertains to the request payload, and the Block2 Option pertains to the response payload.

Hence, for the methods defined in [I-D.ietf-core-coap], Block1 is useful with the payload-bearing POST and PUT requests and their responses. Block2 is useful with GET, POST, and PUT requests and their payload-bearing responses (2.01, 2.02, 2.04, 2.05 -- see section "Payload" of [I-D.ietf-core-coap]).

Where Block1 is present in a request or Block2 in a response (i.e., in that message to the payload of which it pertains) it indicates a block-wise transfer and describes how this block-wise payload forms part of the entire body being transferred ("descriptive usage"). Where it is present in the opposite direction, it provides additional control on how that payload will be formed or was processed ("control usage").

Implementation of either Block option is intended to be optional. However, when it is present in a CoAP message, it MUST be processed (or the message rejected); therefore it is identified as a critical option. It MUST NOT occur more than once.

2.2. Structure of a Block Option

Three items of information may need to be transferred in a Block (Block1 or Block2) option:

- o The size of the block (SZX);
- o whether more blocks are following (M);
- o the relative number of the block (NUM) within a sequence of blocks with the given size.

The value of the Block Option is a variable-size (0 to 3 byte) unsigned integer (uint, see Appendix A of [I-D.ietf-core-coap]). This integer value encodes these three fields, see Figure 1. (Due to the CoAP uint encoding rules, when all of NUM, M, and SZX happen to be zero, a zero-byte integer will be sent.)

```
0 1 2 3 4 5 6 7
+-+-+-+-+-+-+
| NUM |M| SZX |
+-+-+-+-+-+-+
              1
0 1 2 3 4 5 6 7 8 9 0 1 2 3 4 5
NUM
               |M| SZX |
1
0 1 2 3 4 5 6 7 8 9 0 1 2 3 4 5 6 7 8 9 0 1 2 3
```



Figure 1: Block option value

The block size is encoded using a three-bit unsigned integer (0 for 2**4 to 6 for 2**10 bytes), which we call the "SZX" ("size exponent"); the actual block size is then "2**(SZX + 4)". SZX is transferred in the three least significant bits of the option value (i.e., "val & 7" where "val" is the value of the option).

The fourth least significant bit, the M or "more" bit ("val & 8"), indicates whether more blocks are following or the current block-wise transfer is the last block being transferred.

The option value divided by sixteen (the NUM field) is the sequence number of the block currently being transferred, starting from zero. The current transfer is therefore about the "size" bytes starting at byte "NUM \ll (SZX + 4)".

Implementation note: As an implementation convenience, "(val & ~0xF) << (val & 7)", i.e., the option value with the last 4 bits masked out, shifted to the left by the value of SZX, gives the byte position of the block being transferred.

More specifically, within the option value of a Block1 or Block2 Option, the meaning of the option fields is defined as follows:

NUM: Block Number, indicating the block number being requested or provided. Block number 0 indicates the first block of a body (i.e., starting with the first byte of the body).

M: More Flag (not last block). For descriptive usage, this flag, if unset, indicates that the payload in this message is the last block in the body; when set it indicates that there are one or more additional blocks available. When a Block2 Option is used in a request to retrieve a specific block number ("control usage"), the M bit MUST be sent as zero and ignored on reception. (In a Block1 Option in a response, the M flag is used to indicate atomicity, see below.)

SZX: Block Size. The block size is represented as three-bit unsigned integer indicating the size of a block to the power of two. Thus block size = $2^{**}(SZX + 4)$. The allowed values of SZX are 0 to 6, i.e., the minimum block size is $2^{**}(0+4) = 16$ and the maximum is $2^{**}(6+4) = 1024$. The value 7 for SZX (which would indicate a block size of 2048) is reserved, i.e. MUST NOT be sent and MUST lead to a 4.00 Bad Request response code upon reception in a request.

There is no default value for the Block1 and Block2 Options. Absence of one of these options is equivalent to an option value of 0 with respect to the value of NUM and M that could be given in the option, i.e. it indicates that the current block is the first and only block of the transfer (block number 0, M bit not set). However, in contrast to the explicit value 0, which would indicate an SZX of 0 and thus a size value of 16 bytes, there is no specific explicit size implied by the absence of the option -- the size is left unspecified. (As for any uint, the explicit value 0 is efficiently indicated by a zero-length option; this, therefore, is different in semantics from the absence of the option.)

2.3. Block Options in Requests and Responses

The Block options are used in one of three roles:

- o In descriptive usage, i.e., a Block2 Option in a response (such as a 2.05 response for GET), or a Block1 Option in a request (a PUT or POST):
 - * The NUM field in the option value describes what block number is contained in the payload of this message.
 - * The M bit indicates whether further blocks need to be transferred to complete the transfer of that body.
 - * The block size given by SZX MUST match the size of the payload in bytes, if the M bit is set. (SZX does not govern the payload size if M is unset). For Block2, if the request suggested a larger value of SZX, the next request MUST move SZX down to the size given in the response. (The effect is that, if the server uses the smaller of (1) its preferred block size and (2) the block size requested, all blocks for a body use the same block size.)
- o A Block2 Option in control usage in a request (e.g., GET):
 - * The NUM field in the Block2 Option gives the block number of the payload that is being requested to be returned in the response.
 - * In this case, the M bit has no function and MUST be set to zero.

- * The block size given (SZX) suggests a block size (in the case of block number 0) or repeats the block size of previous blocks received (in the case of a non-zero block number).
- o A Block1 Option in control usage in a response (e.g., a 2.xx response for a PUT or POST request):
 - * The NUM field of the Block1 Option indicates what block number is being acknowledged.
 - * If the M bit was set in the request, the server can choose whether to act on each block separately, with no memory, or whether to handle the request for the entire body atomically, or any mix of the two.
 - + If the M bit is also set in the response, it indicates that this response does not carry the final response code to the request, i.e. the server collects further blocks from the same endpoint and plans to implement the request atomically (e.g., acts only upon reception of the last block of payload). In this case, the response MUST NOT carry a Block2 option.
 - + Conversely, if the M bit is unset even though it was set in the request, it indicates the block-wise request was enacted now specifically for this block, and the response carries the final response to this request (and to any previous ones with the M bit set in the response's Block1 Option in this sequence of block-wise transfers); the client is still expected to continue sending further blocks, the request method for which may or may not also be enacted per-block.
 - * Finally, the SZX block size given in a control Block1 Option indicates the largest block size preferred by the server for transfers toward the resource that is the same or smaller than the one used in the initial exchange; the client SHOULD use this block size or a smaller one in all further requests in the transfer sequence, even if that means changing the block size (and possibly scaling the block number accordingly) from now on.

Using one or both Block options, a single REST operation can be split into multiple CoAP message exchanges. As specified in [<u>I-D.ietf-core-coap</u>], each of these message exchanges uses their own CoAP Message ID.

2.4. Using the Block2 Option

When a request is answered with a response carrying a Block2 Option with the M bit set, the requester may retrieve additional blocks of the resource representation by sending further requests with the same options and a Block2 Option giving the block number and block size desired. In a request, the client MUST set the M bit of a Block2 Option to zero and the server MUST ignore it on reception.

To influence the block size used in a response, the requester also uses the Block2 Option, giving the desired size, a block number of zero and an M bit of zero. A server MUST use the block size indicated or a smaller size. Any further block-wise requests for blocks beyond the first one MUST indicate the same block size that was used by the server in the response for the first request that gave a desired size using a Block2 Option.

Once the Block2 Option is used by the requester and a first response has been received with a possibly adjusted block size, all further requests in a single block-wise transfer SHOULD ultimately use the same size, except that there may not be enough content to fill the last block (the one returned with the M bit not set). (Note that the client may start using the Block2 Option in a second request after a first request without a Block2 Option resulted in a Block2 option in the response.) The server SHOULD use the block size indicated in the request option or a smaller size, but the requester MUST take note of the actual block size used in the response it receives to its initial request and proceed to use it in subsequent requests. The server behavior MUST ensure that this client behavior results in the same block size for all responses in a sequence (except for the last one with the M bit not set, and possibly the first one if the initial request did not contain a Block2 Option).

Block-wise transfers can be used to GET resources the representations of which are entirely static (not changing over time at all, such as in a schema describing a device), or for dynamically changing resources. In the latter case, the Block2 Option SHOULD be used in conjunction with the ETag Option, to ensure that the blocks being reassembled are from the same version of the representation: The server SHOULD include an ETag option in each response. If an ETag option is available, the client's reassembler, when reassembling the representation from the blocks being exchanged, MUST compare ETag Options. If the ETag Options do not match in a GET transfer, the requester has the option of attempting to retrieve fresh values for the blocks it retrieved first. To minimize the resulting inefficiency, the server MAY cache the current value of a representation for an ongoing sequence of requests. (The server may identify the sequence by the combination of the requesting end-point and the URI being the same in each block-wise request.) Note well that this specification makes no requirement for the server to

establish any state; however, servers that offer quickly changing resources may thereby make it impossible for a client to ever retrieve a consistent set of blocks.

2.5. Using the Block1 Option

In a request with a request payload (e.g., PUT or POST), the Block1 Option refers to the payload in the request (descriptive usage).

In response to a request with a payload (e.g., a PUT or POST transfer), the block size given in the Block1 Option indicates the block size preference of the server for this resource (control usage). Obviously, at this point the first block has already been transferred by the client without benefit of this knowledge. Still, the client SHOULD heed the preference indicated and, for all further blocks, use the block size preferred by the server or a smaller one. Note that any reduction in the block size may mean that the second request starts with a block number larger than one, as the first request already transferred multiple blocks as counted in the smaller size.

To counter the effects of adaptation layer fragmentation on packet delivery probability, a client may want to give up retransmitting a request with a relatively large payload even before MAX_RETRANSMIT has been reached, and try restating the request as a block-wise transfer with a smaller payload. Note that this new attempt is then a new message-layer transaction and requires a new Message ID. (Because of the uncertainty whether the request or the acknowledgement was lost, this strategy is useful mostly for idempotent requests.)

In a blockwise transfer of a request payload (e.g., a PUT or POST) that is intended to be implemented in an atomic fashion at the server, the actual creation/replacement takes place at the time the final block, i.e. a block with the M bit unset in the Block1 Option, is received. In this case, all success responses to non-final blocks carry the response code 2.31 (Continue). If not all previous blocks are available at the server at the time of processing the final block, the transfer fails and error code 4.08 (Request Entity Incomplete) MUST be returned. A server MAY also return a 4.08 error code for any (final or non-final) Block1 transfer that is not in sequence; clients that do not have specific mechanisms to handle this case therefore SHOULD always start with block zero and send the following blocks in order.

The error code 4.13 (Request Entity Too Large) can be returned at any time by a server that does not currently have the resources to store blocks for a block-wise request payload transfer that it would intend to implement in an atomic fashion. (Note that a 4.13 response to a request that does not employ Block1 is a hint for the client to try sending Block1, and a 4.13 response with a smaller SZX in its Block1 option than requested is a hint to try a smaller SZX.)

The Block1 option provides no way for a single endpoint to perform multiple concurrently proceeding block-wise request payload transfer (e.g., PUT or POST) operations to the same resource. Starting a new block-wise sequence of requests to the same resource (before an old sequence from the same endpoint was finished) simply overwrites the context the server may still be keeping. (This is probably exactly what one wants in this case - the client may simply have restarted and lost its knowledge of the previous sequence.)

2.6. Combining Blockwise Transfers with the Observe Option

The Observe Option provides a way for a client to be notified about changes over time of a resource [I-D.ietf-core-observe]. Resources observed by clients may be larger than can be comfortably processed or transferred in one CoAP message. The following rules apply to the combination of blockwise transfers with notifications.

Observation relationships always apply to an entire resource; the Block2 option does not provide a way to observe a single block of a resource.

As with basic GET transfers, the client can indicate its desired block size in a Block2 Option in the GET request establishing or renewing the observation relationship. If the server supports blockwise transfers, it SHOULD take note of the block size and apply it as a maximum size to all notifications/responses resulting from the GET request (until the client is removed from the list of observers or the entry in that list is updated by the server receiving a new GET request for the resource from the client).

When sending a 2.05 (Content) notification, the server only sends the first block of the representation. The client retrieves the rest of the representation as if it had caused this first response by a GET request, i.e., by using additional GET requests with Block2 options containing NUM values greater than zero. (This results in the transfer of the entire representation, even if only some of the blocks have changed with respect to a previous notification.)

As with other dynamically changing resources, to ensure that the blocks being reassembled are from the same version of the representation, the server SHOULD include an ETag option in each response, and the reassembling client MUST compare the ETag options (Section 2.4).

See <u>Section 3.4</u> for examples.

2.7. Combining Block1 and Block2

In PUT and particularly in POST exchanges, both the request body and the response body may be large enough to require the use of blockwise transfers. First, the Block1 transfer of the request body proceeds as usual. In the exchange of the last slice of this blockwise transfer, the response carries the first slice of the Block2 transfer (NUM is zero). To continue this Block2 transfer, the client continues to send requests similar to the requests in the Block1 phase, bute leaves out the Block1 options and includes a Block2 request option with non-zero NUM.

Block2 transfers that retrieve the response body for a request that used Block1 MUST be performed in sequential order.

2.8. Combining Block2 with Multicast

A client can use the Block2 option in a multicast GET request with NUM = 0 to aid in limiting the size of the response.

Similarly, a response to a multicast GET request can use a Block2 option with NUM = 0 if the representation is large, or to further limit the size of the response.

In both cases, the client retrieves any further blocks using unicast exchanges; in the unicast requests, the client SHOULD heed any block size preferences indicated by the server in the response to the multicast request.

Other uses of the Block options in conjunction with multicast messages are for further study.

3. Examples

This section gives a number of short examples with message flows for a block-wise GET, and for a PUT or POST. These examples demonstrate the basic operation, the operation in the presence of retransmissions, and examples for the operation of the block size negotiation.

In all these examples, a Block option is shown in a decomposed way indicating the kind of Block option (1 or 2) followed by a colon, and then the block number (NUM), more bit (M), and block size exponent (2**(SZX+4)) separated by slashes. E.g., a Block2 Option value of 33 would be shown as 2:2/0/32), or a Block1 Option value of 59 would be shown as 1:3/1/128.

3.1. Block2 Examples

The first example (Figure 2) shows a GET request that is split into three blocks. The server proposes a block size of 128, and the client agrees. The first two ACKs contain 128 bytes of payload each, and third ACK contains between 1 and 128 bytes.

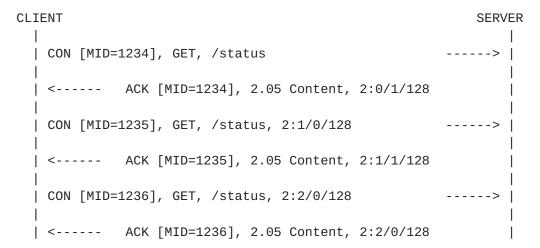


Figure 2: Simple blockwise GET

In the second example (Figure 3), the client anticipates the blockwise transfer (e.g., because of a size indication in the linkformat description [RFC6690]) and sends a size proposal. All ACK messages except for the last carry 64 bytes of payload; the last one carries between 1 and 64 bytes.

```
CLIENT
                                                    SERVER
 | CON [MID=1234], GET, /status, 2:0/0/64 -----> |
 | <----- ACK [MID=1234], 2.05 Content, 2:0/1/64</pre>
 | CON [MID=1235], GET, /status, 2:1/0/64 -----> |
 | <----- ACK [MID=1235], 2.05 Content, 2:1/1/64</pre>
 CON [MID=1238], GET, /status, 2:4/0/64 -----> |
 | <---- ACK [MID=1238], 2.05 Content, 2:4/1/64</pre>
 | CON [MID=1239], GET, /status, 2:5/0/64 -----> |
 | <----- ACK [MID=1239], 2.05 Content, 2:5/0/64</pre>
```

Figure 3: Blockwise GET with early negotiation

In the third example (Figure 4), the client is surprised by the need for a blockwise transfer, and unhappy with the size chosen unilaterally by the server. As it did not send a size proposal initially, the negotiation only influences the size from the second message exchange onward. Since the client already obtained both the first and second 64-byte block in the first 128-byte exchange, it goes on requesting the third 64-byte block ("2/0/64"). None of this is (or needs to be) understood by the server, which simply responds to the requests as it best can.




Figure 4: Blockwise GET with late negotiation

In all these (and the following) cases, retransmissions are handled by the CoAP message exchange layer, so they don't influence the block operations (Figure 5, Figure 6).

```
CLIENT
                                      SERVER
 | CON [MID=1234], GET, /status
                                 ----> |
 | <---- ACK [MID=1234], 2.05 Content, 2:0/1/128</pre>
```

```
| (timeout)
| CON [MID=1235], GET, /status, 2:2/0/64 -----> |
| <----- ACK [MID=1235], 2.05 Content, 2:2/1/64</pre>
| CON [MID=1238], GET, /status, 2:5/0/64 -----> |
| <----- ACK [MID=1238], 2.05 Content, 2:5/0/64</pre>
```

Figure 5: Blockwise GET with late negotiation and lost CON

```
CLIENT
                                                   SFRVFR
 | CON [MID=1234], GET, /status -----> |
 | <----- ACK [MID=1234], 2.05 Content, 2:0/1/128</pre>
 | CON [MID=1235], GET, /status, 2:2/0/64 -----> |
 ////////////////////////////////tent, 2:2/1/64
 | (timeout)
 | CON [MID=1235], GET, /status, 2:2/0/64 -----> |
 | <---- ACK [MID=1235], 2.05 Content, 2:2/1/64</pre>
 | CON [MID=1238], GET, /status, 2:5/0/64 -----> |
 | <----- ACK [MID=1238], 2.05 Content, 2:5/0/64</pre>
```

Figure 6: Blockwise GET with late negotiation and lost ACK

3.2. Block1 Examples

The following examples demonstrate a PUT exchange; a POST exchange looks the same, with different requirements on atomicity/idempotence. Note that, similar to GET, the responses to the requests that have a more bit in the request Block1 Option are provisional and carry the response code 2.31 (Continue); only the final response tells the client that the PUT did succeed.

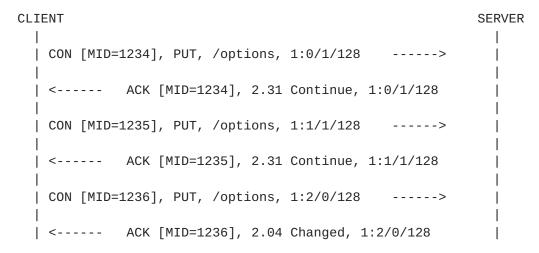


Figure 7: Simple atomic blockwise PUT

A stateless server that simply builds/updates the resource in place (statelessly) may indicate this by not setting the more bit in the response (Figure 8); in this case, the response codes are valid separately for each block being updated. This is of course only an acceptable behavior of the server if the potential inconsistency present during the run of the message exchange sequence does not lead to problems, e.g. because the resource being created or changed is not yet or not currently in use.

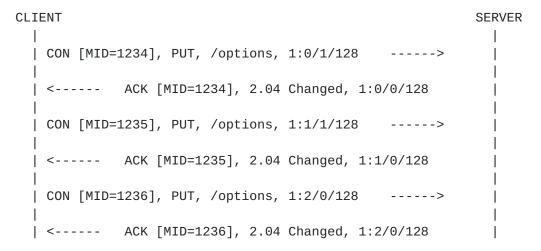


Figure 8: Simple stateless blockwise PUT

Finally, a server receiving a blockwise PUT or POST may want to indicate a smaller block size preference (Figure 9). In this case, the client SHOULD continue with a smaller block size; if it does, it MUST adjust the block number to properly count in that smaller size.

CLIENT SERVER

```
| CON [MID=1234], PUT, /options, 1:0/1/128 ----->
| <---- ACK [MID=1234], 2.04 Changed, 1:0/1/32</pre>
| CON [MID=1235], PUT, /options, 1:4/1/32 ----->
| <---- ACK [MID=1235], 2.04 Changed, 1:4/1/32</pre>
CON [MID=1236], PUT, /options, 1:5/1/32 ----->
| <---- ACK [MID=1235], 2.04 Changed, 1:5/1/32</pre>
| CON [MID=1237], PUT, /options, 1:6/0/32 ----->
| <----- ACK [MID=1236], 2.04 Changed, 1:6/0/32</pre>
```

Figure 9: Simple atomic blockwise PUT with negotiation

3.3. Combining Block1 and Block2

Block options may be used in both directions of a single exchange. The following example demonstrates a blockwise POST request, resulting in a separate blockwise response.

```
CLIENT
                                                         SERVER
  CON [MID=1234], POST, /soap, 1:0/1/128 ----->
  | <----- ACK [MID=1234], 2.31 Continue, 1:0/1/128</pre>
  | CON [MID=1235], POST, /soap, 1:1/1/128 ----->
  | <----- ACK [MID=1235], 2.31 Continue, 1:1/1/128</pre>
  | CON [MID=1236], POST, /soap, 1:2/0/128 ----->
  | <----- ACK [MID=1236], 2.04 Changed, 2:0/1/128, 1:2/0/128 |</pre>
  | CON [MID=1237], POST, /soap, 2:1/0/128 ----->
  | (no payload for requests with Block2 with NUM != 0)
  (could also do late negotiation by requesting e.g. 2:2/0/64)
  | <----- ACK [MID=1237], 2.04 Changed, 2:1/1/128</pre>
  | CON [MID=1238], POST, /soap, 2:2/0/128 ----->
  | <----- ACK [MID=1238], 2.04 Changed, 2:2/1/128</pre>
```

```
| CON [MID=1239], POST, /soap, 2:3/0/128 ----->
| <----- ACK [MID=1239], 2.04 Changed, 2:3/0/128</pre>
```

Figure 10: Atomic blockwise POST with blockwise response

This model does provide for early negotiation input to the Block2 blockwise transfer, as shown below.

```
CLIENT
                                                          SERVER
  | CON [MID=1234], POST, /soap, 1:0/1/128 ----->
  | <----- ACK [MID=1234], 2.31 Continue, 1:0/1/128</pre>
  | CON [MID=1235], POST, /soap, 1:1/1/128 ----->
  | <---- ACK [MID=1235], 2.31 Continue, 1:1/1/128</pre>
  CON [MID=1236], POST, /soap, 1:2/0/128, 2:0/0/64 ----->
  | <----- ACK [MID=1236], 2.04 Changed, 1:2/0/128, 2:0/1/64 |</pre>
  | CON [MID=1237], POST, /soap, 2:1/0/64 ----->
  | (no payload for requests with Block2 with NUM != 0)
  | <---- ACK [MID=1237], 2.04 Changed, 2:1/1/64</pre>
  CON [MID=1238], POST, /soap, 2:2/0/64 ---->
  | <----- ACK [MID=1238], 2.04 Changed, 2:2/1/64</pre>
  | CON [MID=1239], POST, /soap, 2:3/0/64 ----->
  | <----- ACK [MID=1239], 2.04 Changed, 2:3/0/64</pre>
```

Figure 11: Atomic blockwise POST with blockwise response, early negotiation

3.4. Combining Observe and Block2

In the following example, the server first sends a direct response (Observe sequence number 62350) to the initial GET request (the resulting blockwise transfer is as in Figure 4 and has therefore been left out). The second transfer is started by a 2.05 notification that contains just the first block (Observe sequence number 62354); the client then goes on to obtain the rest of the blocks.

```
CLIENT SERVER
 +--->| Header: GET 0x41011636
 | GET |
             Token: 0xfb
 | Uri-Path: status-icon
      | Observe: (empty)
 |<----+ Header: 2.05 0x61451636
| 2.05 | Token: 0xfb
           Block2: 0/1/128
      | Observe: 62350
             ETag: 6f00f38e
      | Payload: [128 bytes]
  | (Usual GET transfer left out)
  | (Notification of first block:)
 |<----+ Header: 2.05 0x4145af9c
 | 2.05 | Token: 0xfb
| Block2: 0/1/128
      | Observe: 62354
             ETag: 6f00f392
       | Payload: [128 bytes]
 +- - ->|
           Header: 0x6000af9c
  | (Retrieval of remaining blocks)
 +--->|
           Header: GET 0x41011637
 | GET |
             Token: 0xfc
  | Uri-Path: status-icon
      | Block2: 1/0/128
 |<----+ Header: 2.05 0x61451637
  | 2.05 |
           Token: 0xfc
 | Block2: 1/1/128
| ETag: 6f00f392
| Payload: [128 bytes]
 +--->|
           Header: GET 0x41011638
  | GET |
             Token: 0xfc
  | Uri-Path: status-icon
      | Block2: 2/0/128
 |<----+ Header: 2.05 0x61451638
| 2.05 | Token: 0xfc
  | Block2: 2/0/128
```

```
ETag: 6f00f392
| Payload: [53 bytes]
```

Figure 12: Observe sequence with blockwise response

In the following example, the client also uses early negotiation to limit the block size to 64 bytes.

```
CLIENT SERVER
           Header: GET 0x41011636
 +--->
            Token: 0xfb
 | GET |
 | Uri-Path: status-icon
      | Observe: (empty)
           Block2: 0/0/64
      |<----+ Header: 2.05 0x61451636
           Token: 0xfb
 2.05 |
           Block2: 0/1/64
      | Observe: 62350
             ETag: 6f00f38e
      | Max-Age: 60
          Payload: [64 bytes]
   | (Usual GET transfer left out)
     | (Notification of first block:)
 |<----+ Header: 2.05 0x4145af9c
            Token: 0xfb
 2.05 |
           Block2: 0/1/64
       | Observe: 62354
            ETag: 6f00f392
          Payload: [64 bytes]
 +- - ->| Header: 0x6000af9c
      | (Retrieval of remaining blocks)
         Header: GET 0x41011637
 +---->|
 | GET |
            Token: 0xfc
        Uri-Path: status-icon
      | Block2: 1/0/64
 <---+
           Header: 2.05 0x61451637
 2.05 |
            Token: 0xfc
 | Block2: 1/1/64
```

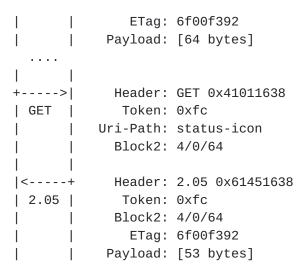


Figure 13: Observe sequence with early negotiation

4. The Size Options

In many cases when transferring a large resource representation block by block, it is advantageous to know the total size early in the process. Some indication may be available from the maximum size estimate attribute "sz" provided in a resource description [RFC6690]. However, the size may vary dynamically, so a more up-to-date indication may be useful.

This specification defines two CoAP Options, Size1 for indicating the size of the representation transferred in requests, and Size2 for indicating the size of the representation transferred in responses.

The Size2 Option may be used for two purposes:

- o in a request, to ask the server to provide a size estimate along with the usual response ("size request"). For this usage, the value MUST be set to 0.
- o in a response carrying a Block2 Option, to indicate the current estimate the server has of the total size of the resource representation, measured in bytes ("size indication").

Similarly, the Size1 Option may be used for two purposes:

- o in a request carrying a Block1 Option, to indicate the current estimate the client has of the total size of the resource representation, measured in bytes ("size indication").
- o in a 4.13 response, to indicate the maximum size that would have been acceptable [I-D.ietf-core-coap], measured in bytes.

Apart from conveying/asking for size information, the Size options have no other effect on the processing of the request or response. If the client wants to minimize the size of the payload in the resulting response, it should add a Block2 option to the request with a small block size (e.g., setting SZX=0).

The Size Options are "elective", i.e., a client MUST be prepared for the server to ignore the size estimate request. The Size Options MUST NOT occur more than once.

I	Туре	C	U	I	N		R		Name		Format	I	Length		+ Default +
Ì	60	1	I	ĺ	Х				Size1		uint		0-4 B		(none)
Ì	28			ĺ	Χ	I			Size2		uint		0-4 B		 (none)

Table 2: Size Option Numbers

Implementation Notes:

- o As a quality of implementation consideration, blockwise transfers for which the total size considerably exceeds the size of one block are expected to include size indications, whenever those can be provided without undue effort (preferably with the first block exchanged). If the size estimate does not change, the indication does not need to be repeated for every block.
- o The end of a blockwise transfer is governed by the M bits in the Block Options, _not_ by exhausting the size estimates exchanged.
- o As usual for an option of type uint, the value 0 is best expressed as an empty option (0 bytes). There is no default value.
- o The Size Options are neither critical nor unsafe, and are marked as No-Cache-Key.

5. HTTP Mapping Considerations

In this subsection, we give some brief examples for the influence the Block options might have on intermediaries that map between CoAP and HTTP.

For mapping CoAP requests to HTTP, the intermediary may want to map the sequence of block-wise transfers into a single HTTP transfer. E.g., for a GET request, the intermediary could perform the HTTP request once the first block has been requested and could then

fulfill all further block requests out of its cache. A constrained implementation may not be able to cache the entire object and may use a combination of TCP flow control and (in particular if timeouts occur) HTTP range requests to obtain the information necessary for the next block transfer at the right time.

For PUT or POST requests, there is more variation in how HTTP servers might implement ranges. Some WebDAV servers do, but in general the COAP-to-HTTP intermediary will have to try sending the payload of all the blocks of a block-wise transfer within one HTTP request. If enough buffering is available, this request can be started when the last CoAP block is received. A constrained implementation may want to relieve its buffering by already starting to send the HTTP request at the time the first CoAP block is received; any HTTP 408 status code that indicates that the HTTP server became impatient with the resulting transfer can then be mapped into a CoAP 4.08 response code (similarly, 413 maps to 4.13).

For mapping HTTP to CoAP, the intermediary may want to map a single HTTP transfer into a sequence of block-wise transfers. If the HTTP client is too slow delivering a request body on a PUT or POST, the CoAP server might time out and return a 4.08 response code, which in turn maps well to an HTTP 408 status code (again, 4.13 maps to 413). HTTP range requests received on the HTTP side may be served out of a cache and/or mapped to GET requests that request a sequence of blocks overlapping the range.

(Note that, while the semantics of CoAP 4.08 and HTTP 408 differ, this difference is largely due to the different way the two protocols are mapped to transport. HTTP has an underlying TCP connection, which supplies connection state, so a HTTP 408 status code can immediately be used to indicate that a timeout occurred during transmitting a request through that active TCP connection. The CoAP 4.08 response code indicates one or more missing blocks, which may be due to timeouts or resource constraints; as there is no connection state, there is no way to deliver such a response immediately; instead, it is delivered on the next block transfer. Still, HTTP 408 is probably the best mapping back to HTTP, as the timeout is the most likely cause for a CoAP 4.08. Note that there is no way to distinguish a timeout from a missing block for a server without creating additional state, the need for which we want to avoid.)

6. IANA Considerations

This draft adds the following option numbers to the CoAP Option Numbers registry of [I-D.ietf-core-coap]:

+	+	++
Number	'	Reference
23	•	[RFCXXXX]
27	 Block1	
28	 Size2	
 60	 Size1	 [RFCXXXX]
+	+	++

Table 3: CoAP Option Numbers

This draft adds the following response code to the CoAP Response Codes registry of [I-D.ietf-core-coap]:

++		+		+
	Description 	•	Reference	•
	Continue	•	[RFCXXXX]	•
	Request Entity Incomplete	•		

Table 4: CoAP Response Codes

7. Security Considerations

Providing access to blocks within a resource may lead to surprising vulnerabilities. Where requests are not implemented atomically, an attacker may be able to exploit a race condition or confuse a server by inducing it to use a partially updated resource representation. Partial transfers may also make certain problematic data invisible to intrusion detection systems; it is RECOMMENDED that an intrusion detection system (IDS) that analyzes resource representations transferred by CoAP implement the Block options to gain access to entire resource representations. Still, approaches such as transferring even-numbered blocks on one path and odd-numbered blocks on another path, or even transferring blocks multiple times with different content and obtaining a different interpretation of temporal order at the IDS than at the server, may prevent an IDS from seeing the whole picture. These kinds of attacks are well understood from IP fragmentation and TCP segmentation; CoAP does not add fundamentally new considerations.

Where access to a resource is only granted to clients making use of a specific security association, all blocks of that resource MUST be

subject to the same security checks; it MUST NOT be possible for unprotected exchanges to influence blocks of an otherwise protected resource. As a related consideration, where object security is employed, PUT/POST should be implemented in the atomic fashion, unless the object security operation is performed on each access and the creation of unusable resources can be tolerated.

A stateless server might be susceptible to an attack where the adversary sends a Block1 (e.g., PUT) block with a high block number: A naive implementation might exhaust its resources by creating a huge resource representation.

Misleading size indications may be used by an attacker to induce buffer overflows in poor implementations, for which the usual considerations apply.

7.1. Mitigating Resource Exhaustion Attacks

Certain blockwise requests may induce the server to create state, e.g. to create a snapshot for the blockwise GET of a fast-changing resource to enable consistent access to the same version of a resource for all blocks, or to create temporary resource representations that are collected until pressed into service by a final PUT or POST with the more bit unset. All mechanisms that induce a server to create state that cannot simply be cleaned up create opportunities for denial-of-service attacks. Servers SHOULD avoid being subject to resource exhaustion based on state created by untrusted sources. But even if this is done, the mitigation may cause a denial-of-service to a legitimate request when it is drowned out by other state-creating requests. Wherever possible, servers should therefore minimize the opportunities to create state for untrusted sources, e.g. by using stateless approaches.

Performing segmentation at the application layer is almost always better in this respect than at the transport layer or lower (IP fragmentation, adaptation layer fragmentation), e.g. because there is application layer semantics that can be used for mitigation or because lower layers provide security associations that can prevent attacks. However, it is less common to apply timeouts and keepalive mechanisms at the application layer than at lower layers. Servers MAY want to clean up accumulated state by timing it out (cf. response code 4.08), and clients SHOULD be prepared to run blockwise transfers in an expedient way to minimize the likelihood of running into such a timeout.

7.2. Mitigating Amplification Attacks

[I-D.ietf-core-coap] discusses the susceptibility of CoAP end-points for use in amplification attacks.

A CoAP server can reduce the amount of amplification it provides to an attacker by offering large resource representations only in relatively small blocks. With this, e.g., for a 1000 byte resource, a 10-byte request might result in an 80-byte response (with a 64-byte block) instead of a 1016-byte response, considerably reducing the amplification provided.

Acknowledgements

Much of the content of this draft is the result of discussions with the $[\underline{\text{I-D.ietf-core-coap}}]$ authors, and via many CoRE WG discussions.

Charles Palmer provided extensive editorial comments to a previous version of this draft, some of which the authors hope to have covered in this version. Esko Dijk reviewed a more recent version, leading to a number of further editorial improvements, a solution to the 4.13 ambiguity problem, and the section about combining Block and multicast. Markus Becker proposed getting rid of an ill-conceived default value for the Block2 and Block1 options.

Kepeng Li, Linyi Tian, and Barry Leiba wrote up an early version of the Size Option, which has informed this draft. Klaus Hartke wrote some of the text describing the interaction of Block2 with Observe. Matthias Kovatsch provided a number of significant simplifications of the protocol.

9. References

9.1. Normative References

[I-D.ietf-core-coap]

Shelby, Z., Hartke, K., and C. Bormann, "Constrained Application Protocol (CoAP)", <u>draft-ietf-core-coap-18</u> (work in progress), June 2013.

[I-D.ietf-core-observe]

Hartke, K., "Observing Resources in CoAP", <u>draft-ietf-core-observe-11</u> (work in progress), October 2013.

- [RFC2119] Bradner, S., "Key words for use in RFCs to Indicate Requirement Levels", <u>BCP 14</u>, <u>RFC 2119</u>, March 1997.

9.2. Informative References

[REST] Fielding, R., "Architectural Styles and the Design of Network-based Software Architectures", Ph.D. Dissertation, University of California, Irvine, 2000, http://www.ics.uci.edu/~fielding/pubs/dissertation/fielding_dissertation.pdf>.

[RFC4919] Kushalnagar, N., Montenegro, G., and C. Schumacher, "IPv6
 over Low-Power Wireless Personal Area Networks (6LoWPANs):
 Overview, Assumptions, Problem Statement, and Goals", RFC
 4919, August 2007.

[RFC6690] Shelby, Z., "Constrained RESTful Environments (CoRE) Link Format", RFC 6690, August 2012.

Authors' Addresses

Carsten Bormann Universitaet Bremen TZI Postfach 330440 Bremen D-28359 Germany

Phone: +49-421-218-63921 Email: cabo@tzi.org

Zach Shelby (editor) Sensinode Kidekuja 2 Vuokatti 88600 Finland

Phone: +358407796297

Email: zach@sensinode.com