Network Working Group Internet-Draft

Intended status: Standards Track

Expires: April 25, 2013

J. Bournelle L. Morand Orange Labs S. Decugis **INSIDE** Secure Q. Wu Huawei G. Zorn Network Zen October 22, 2012

# Diameter Support for the EAP Re-authentication Protocol (ERP) draft-ietf-dime-erp-14.txt

#### Abstract

The EAP Re-authentication Protocol (ERP) defines extensions to the Extensible Authentication Protocol (EAP) to support efficient reauthentication between the peer and an EAP Re-authentication (ER) server through a compatible authenticator. This document specifies Diameter support for ERP. It defines a new Diameter ERP application to transport ERP messages between an ER authenticator and the ER server, and a set of new AVPs that can be used to transport the cryptographic material needed by the re-authentication server.

## Status of This Memo

This Internet-Draft is submitted in full conformance with the provisions of BCP 78 and BCP 79.

Internet-Drafts are working documents of the Internet Engineering Task Force (IETF). Note that other groups may also distribute working documents as Internet-Drafts. The list of current Internet-Drafts is at <a href="http://datatracker.ietf.org/drafts/current/">http://datatracker.ietf.org/drafts/current/</a>.

Internet-Drafts are draft documents valid for a maximum of six months and may be updated, replaced, or obsoleted by other documents at any time. It is inappropriate to use Internet-Drafts as reference material or to cite them other than as "work in progress."

This Internet-Draft will expire on April 25, 2013.

# Copyright Notice

Copyright (c) 2012 IETF Trust and the persons identified as the document authors. All rights reserved.

This document is subject to BCP 78 and the IETF Trust's Legal Provisions Relating to IETF Documents

(<a href="http://trustee.ietf.org/license-info">http://trustee.ietf.org/license-info</a>) in effect on the date of publication of this document. Please review these documents carefully, as they describe your rights and restrictions with respect to this document. Code Components extracted from this document must include Simplified BSD License text as described in Section 4.e of the Trust Legal Provisions and are provided without warranty as described in the Simplified BSD License.

## Table of Contents

<u>1</u> .	Introduction	<u>3</u>
<u>2</u> .	Terminology	<u>3</u>
2	<u>1</u> . Requirements Language	<u>4</u>
<u>3</u> .	Assumptions	<u>4</u>
<u>4</u> .	Protocol Overview	<u>4</u>
<u>5</u> .	Bootstrapping the ER Server	<u>5</u>
<u>5</u>	$\underline{ t 1}$ . Bootstrapping During the Initial EAP authentication	<u>6</u>
<u>5</u>	2. Bootstrapping During the First Re-authentication	8
<u>6</u> .	Re-Authentication	<u>10</u>
<u>7</u> .	Application Id	<u>11</u>
<u>8</u> .	AVPs	<u>12</u>
8	<u>1</u> . ERP-RK-Request AVP	12
	2. ERP-Realm AVP	
	3. Key AVP	
	8.3.1. Key-Type AVP	12
	8.3.2. Keying-Material AVP	
	8.3.3. Key-Name AVP	
	8.3.4. Key-Lifetime AVP	
9.	Result-Code AVP Values	
	1. Permanent Failures	
	Contributors	
	Acknowledgements	
	IANA Considerations	
	2.1. Diameter Application Identifier	
	2.2. New AVPs	
	2.3. New Permanent Failures Result-Code AVP Values	
	Security Considerations	
	Normative References	

#### 1. Introduction

Cao, et al. [RFC6696] defines the EAP Re-authentication Protocol (ERP). It consists of the following steps:

### Bootstrapping

A root key for re-authentication is derived from the Extended Master Session Key (EMSK) created during EAP authentication [RFC5295]. This root key is transported from the EAP server to the FR server.

#### Re-authentication

A one-round-trip exchange between the peer and the ER server, resulting in mutual authentication. To support the EAP reauthentication functionality, ERP defines two new EAP codes - EAP-Initiate and EAP-Finish.

This document defines how Diameter transports the ERP messages during the re-authentication process. For this purpose, we define a new Application Identifier for ERP, and re-use the Diameter EAP commands (DER/DEA).

This document also discusses the distribution of the root key during bootstrapping, in conjunction with either the initial EAP authentication (implicit bootstrapping) or the first ERP exchange (explicit bootstrapping). Security considerations for this key distribution are detailed in Salowey, et al. [RFC5295].

## 2. Terminology

This document uses terminology defined in Aboba, et al. [RFC3748], Salowey, et al. [RFC5295], Cao, et al. [RFC6696], and Eronen, Hiller & Zorn [RFC4072].

The re-athentication Domain-Specific Root Key (rDSRK) is a reauthentication Root Key (rRK, [RFC6696]) derived from the DSRK instead of the EMSK.

"Root key" (RK) or "bootstrapping material" refer to the rRK or rDSRK derived from an EMSK, depending on the location of the ER server in home or foreign domain.

We use the notation "ERP/DER" and "ERP/DEA" in this document to refer to Diameter-EAP-Request and Diameter-EAP-Answer commands with the Application Id set to CDiameter ERP Application
Section 12.1; the same commands are denoted "EAP/DER" and "EAP/DEA" when the

Application Id in the message is set to <Diameter EAP Application> RFC4072

### **2.1**. Requirements Language

The key words "MUST", "MUST NOT", "REQUIRED", "SHALL", "SHALL NOT", "SHOULD", "SHOULD NOT", "RECOMMENDED", "MAY", and "OPTIONAL" in this document are to be interpreted as described in [RFC2119].

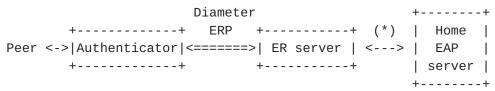
## Assumptions

This document assumes the existence of at most one logical ER server entity in a domain. If several physical servers are deployed for robustness, a replication mechanism must be deployed to synchronize the ERP state (e.g., root keys) between these servers. This replication mechanism is out of the scope of this document. If multiple ER servers are deployed in the domain, we assume that they can be used interchangeably. If multiple ER servers are deployed across the domains, we assume only one ER server that is near to the peer is getting involved in the ERP.

Also this document assumes the existence of at most one EAP server entity in the home domain. In case of multiple physical home EAP servers in the same domain, if the ER server wants to reach the same home EAP server, the ER server may cache the Destination-Host AVP corresponding to the home EAP server it requests.

### 4. Protocol Overview

The following figure shows the components involved in ERP, and their interactions.



(\*) Diameter EAP application, explicit bootstrapping scenario only.

Figure 1: Diameter ERP Overview.

The ER server is located either in the home domain (same as EAP server) or in the visited domain (same as authenticator, when it differs from the home domain).

When the peer initiates an ERP exchange, the authenticator creates a Diameter-EAP-Request (DER) message [RFC4072]. The Application Id of the message is set to that of the Diameter ERP application

<u>Section 12.1</u> in the message. The generation of the ERP/DER message is detailed in <u>Section 6</u>.

If there is an ER server in the same domain as the authenticator (i.e., the local domain), Diameter routing MUST be configured so that this ERP/DER message reaches that server, even if the Destination-Realm is not the same as local domain.

If there is no local ER server, the message is routed according to its Destination-Realm AVP content, extracted from the realm component of the keyName-NAI attribute. As specified in RFC 6696, this realm is the home domain of the peer in the case of bootstrapping exchange ('B' flag is set in ERP message) or the domain of the bootstrapped ER server otherwise .

If no ER server is available in the home domain either, the ERP/DER message cannot be delivered, and an error DIAMETER\_UNABLE\_TO\_DELIVER MUST be generated as specified in [I-D.ietf-dime-rfc3588bis] and returned to the authenticator. The authenticator MAY cache this information (with limited duration) to avoid further attempts to execute ERP with this realm. It MAY also fallback to full EAP authentication to authenticate the peer.

When an ER server receives the ERP/DER message, it searches its local database for a valid, unexpired root key matching the keyName part of the User-Name AVP. If such key is found, the ER server processes the ERP message as described in  $\frac{RFC}{6696}$ , then creates the ERP/DEA answer as described in Section 6. The rMSK is included in this answer.

Finally, the authenticator extracts the rMSK from the ERP/DEA as described in RFC 6696, and forwards the content of the EAP-Payload AVP, the EAP-Finish/Re-Auth message, to the peer.

The ER server may or may not possess the root key in its local database. If the EAP-Initiate/Re-Auth message has its 'B' flag set (Bootstrapping exchange) and the ER server possesses the root key, the ER server SHOULD respond directly to the peer that initiated the ERP exchange. Otherwise, the ER server SHOULD act as a proxy and forward the message to the home EAP server after changing its Application Id to Diameter EAP and adding the ERP-RK-Request AVP to request the root key. See Section 5 for more detail on this process.

### 5. Bootstrapping the ER Server

The bootstrapping process involves the home EAP server and the ER server, but also impacts the peer and the authenticator. In ERP, the peer must derive the same keying material as the ER server. To achieve this, it must learn the domain name of the ER server. How

this information is acquired is outside the scope of this specification, but the authenticator might be configured to advertize this domain name, especially in the case of re-authentication after a handover.

The bootstrapping of an ER server with a given root key happens either during the initial EAP authentication of the peer when the EMSK -- from which the root key is derived -- is created, during the first re-authentication, or sometime between those events. We only consider the first two possibilities in this specification, in the following sub-sections.

### **5.1**. Bootstrapping During the Initial EAP authentication

Bootstrapping the ER server during the initial EAP authentication (also known as implicit bootstrapping) offers the advantage that the server is immediately available for re-authentication of the peer, thus minimizing the re-authentication delay. On the other hand, it is possible that only a small number of peers will use re-authentication in the visited domain. Deriving and caching key material for all the peers (for example, for the peers that do not support ERP) is a waste of resources and should be avoided.

To achieve implicit bootstrapping, the ER server acts as a Diameter EAP Proxy , and Diameter routing MUST be configured so that Diameter EAP application messages are routed through this proxy. The figure bellow illustrates this mechanism.

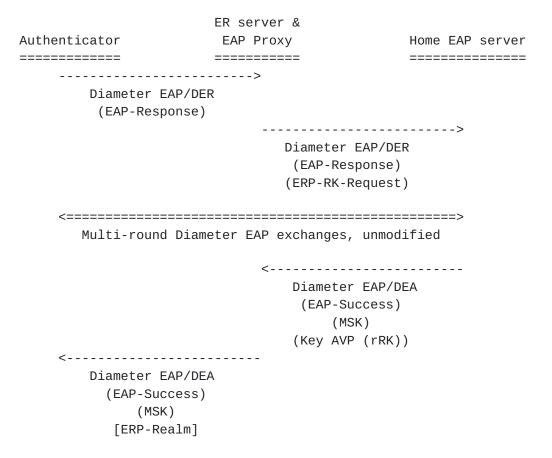


Figure 2: ERP Bootstrapping During Full EAP Authentication

The authenticator creates the first DER of the full EAP authentication and sends it to the ER server. The ER server proxies the first DER of the full EAP authentication and adds the ERP-RK-Request AVP inside, then forwards the request to the home EAP server.

If the home Diameter server does not support the Diameter ERP extensions, it simply ignores the ERP-RK-Request AVP and continues as specified in RFC 4072 [RFC4072]. If the server supports the ERP extensions, it saves the value of the ERP-Realm AVP found inside the ERP-RK-Request AVP, and continues with the EAP authentication. When the authentication completes, if it is successful and the EAP method has generated an EMSK, the server MUST derive the rRK as specified in RFC 6696, using the saved domain name. It then includes the rRK inside a Key AVP (Section 8.3) with the Key-Type AVP set to rRK, before sending the DEA as usual.

When the ER server proxies a Diameter-EAP-Answer message with a Session-Id corresponding to a message to which it added an ERP-RK-Request AVP, and the Result-Code is DIAMETER\_SUCCESS, it MUST examine the message and save and remove any Key AVP (Section 8.3) with Key-Type AVP set to rRK. If the message does not contain such Key AVP,

Bournelle, et al. Expires April 25, 2013 [Page 7]

the ER server may cache the information that ERP is not possible for this session to avoid possible subsequent attempts. In any case, the information stored in ER server concerning a session should not have a lifetime greater than the EMSK for this session.

If the ER server is successfully bootstrapped, it should also add the ERP-Realm AVP after removing the Key AVP with Key-Type of rRK in the EAP/DEA message. This ERP-Realm information can be used by the authenticator to notify the peer that ER server is bootstrapped, and for which domain. How this information can be transmitted to the peer is outside the scope of this document. This information needs to be sent to the peer if both implicit and explicit bootstrapping mechanisms are possible, because the ERP message and the root key used for protecting this message are different in bootstrapping exchanges and non-bootstrapping exchanges.

### 5.2. Bootstrapping During the First Re-authentication

Bootstrapping the ER server during the first re-authentication (also known as explicit bootstrapping) is only needed when there is no local ER server in the visited domain and there is an ER server in the home domain. It is less resource-intensive, since the EMSK generated during initial EAP authentication is reused to derive root keys. On the other hand, the first re-authentication requires a oneround-trip exchange with the home EAP server, since the EMSK is generated during the initial EAP authentication and never leaves the home EAP server, which is less efficient than the implicit bootstrapping scenario.

The EAP-Initiate/Re-auth message is sent to the home ER server. The home ER server receives the ERP/DER message containing the EAP-Initiate/Re-Auth message with the 'B' flag set. It creates the new EAP/DER message using the received DRP/DER message and performs the following processing:

Set the Application Id in the header of the message to <Diameter EAP Application> [RFC4072]

Extract the ERP-RK-Request AVP from the ERP/DER message, which contains the name of the domain where the ER server is located and add it to the newly created ERP/DER message.

Then the newly created EAP/DER is sent and routed to the home Diameter EAP application server.

If the home Diameter EAP server does not support ERP extensions, EAP packets with an unknown ERP-specific code (EAP-Initiate) will not be understood. In such a case, the home Diameter EAP server MUST send

an EAP/DEA with a Result-Code indicating a Permanent Failure (for example, DIAMETER\_ERROR\_EAP\_CODE\_UNKNOWN or DIAMETER\_UNABLE\_TO\_COMPLY). The Failed-AVP AVP MUST be included and contain a copy of the EAP-Payload AVP. Otherwise, it processes the DSRK request as described in RFC 6696. In particular, it includes the Domain- Name TLV attribute with the content from the ERP-Realm AVP. The server creates the EAP/DEA reply message [RFC4072] including an instance of the Key AVP (Section 8.3) with Key-Type AVP set to rRK and an instance of the Domain-Name TLV attribute with the content from the ERP-Realm AVP.

The ER server receives this EAP/DEA and proxies it as follows, in addition to standard proxy operations:

Set the Application Id back to Diameter ERP Application Id (<u>Section 12.1</u>)

Extract and cache the content of the Key AVP with Key-Type set to rRK, as described in the implicit scenario (Section 5.1).

The ERP/DEA message is then forwarded to the authenticator, that can use the rMSK as described in RFC 6696.

The figure below captures this proxy behavior:

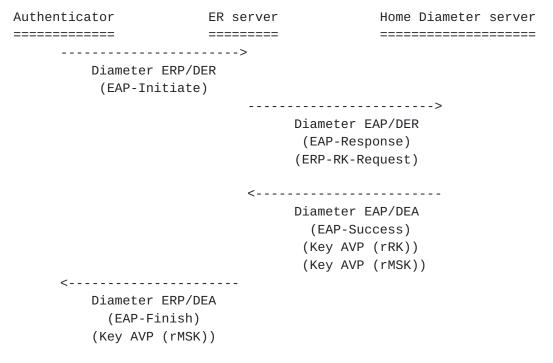


Figure 3: ERP Explicit Bootstrapping Message Flow

#### 6. Re-Authentication

This section describes in detail a re-authentication exchange with an ER server that was previously bootstrapped. The following figure summarizes the re-authentication exchange.

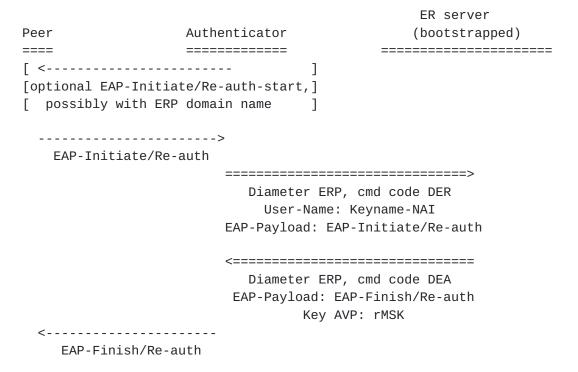


Figure 4: Diameter ERP Re-authentication Exchange

The peer sends an EAP-Initiate/Re-auth message to the ER server via the authenticator. Alternatively, the authenticator may send an EAP-Initiate/Re-auth-Start message to the peer to trigger the mechanism. In this case, the peer responds with an EAP-Initiate/Re-auth message.

If the authenticator does not support ERP (pure Diameter EAP [RFC4072] support), it discards the EAP packets with an unknown ERP-specific code (EAP-Initiate). The peer should fallback to full EAP authentication in this case.

When the authenticator receives an EAP-Initiate/Re-auth message from the peer, the message is processed as described in RFC 6696 with regard to the EAP state machine. It creates a Diameter ERP/DER message following the general process of Diameter EAP [RFC4072], with the following differences:

The Application Id in the header is set to <Diameter ERP> (code TBD1 ).

The value in Auth-Application-Id AVP is also set to <Diameter ERP>.

The keyName-NAI attribute from the ERP message is used to create the content of the User-Name and Destination-Realm AVPs.

The Auth-Request-Type AVP content is set to the appropriate value.

The EAP-Payload AVP contains the EAP-Initiate/Re-Auth meassge.

Then this ERP/DER message is sent as described in Section 4.

The ER server receives and processes this request as described in <u>Section 4</u>. It then creates an ERP/DEA message following the general process described in <u>RFC4072</u> [<u>RFC4072</u>], with the following differences:

The Application Id in the header is set to <Diameter ERP> (code TBD1).

The value of the Auth-Application-Id AVP is also set to <Diameter ERP>.

The EAP-Payload AVP contains the EAP-Finish/Re-auth message.

If authentication is successful, an instance of the Key AVP containing the Re-authentication Master Session Key (rMSK) derived by ERP is included.

When the authenticator receives this ERP/DEA answer, it processes it as described in the Diameter EAP Application specification [RFC4072] and RFC 6696: the content of the EAP-Payload AVP is forwarded to the peer, and the contents of the Keying-Material AVP [I-D.ietf-dime-local-keytran] is used as a shared secret for a secure association protocol specific to the lower-layer in use.

## 7. Application Id

We define a new Diameter application in this document, Diameter ERP Application, with an Application Id value of TBD1. Diameter nodes conforming to this specification in the role of ER server MUST advertise support by including an Auth-Application-Id AVP with a value of Diameter ERP in the Capabilities-Exchange-Request and Capabilities-Exchange-Answer commands [I-D.ietf-dime-rfc3588bis].

The primary use of the Diameter ERP Application Id is to ensure proper routing of the messages, and that the nodes that advertise the support for this application do understand the new AVPs defined in

Bournelle, et al. Expires April 25, 2013 [Page 11]

Section 8, although these AVP have the 'M' flag cleared.

#### 8. AVPs

The following sub-sections discuss the AVPs used by the Diameter ERP application.

### 8.1. ERP-RK-Request AVP

The ERP-RK-Request AVP (AVP Code TBD2) is of type grouped AVP. This AVP is used by the ER server to indicate its willingness to act as ER server for a particular session.

This AVP has the M and V bits cleared.

```
ERP-RK-Request ::= < AVP Header: TBD2 >
                  { ERP-Realm }
                 * [ AVP ]
```

Figure 5: ERP-RK-Request ABNF

## 8.2. ERP-Realm AVP

The ERP-Realm AVP (AVP Code TBD3) is of type DiameterIdentity. It contains the name of the realm in which the ER server is located.

This AVP has the M and V bits cleared.

### 8.3. Key AVP

The Key AVP [I-D.ietf-dime-local-keytran] is of type "Grouped" and is used to carry the rRK or rMSK and associated attributes. The usage of the Key AVP and its constituent AVPs in this application is specified in the following sub-sections.

## 8.3.1. Key-Type AVP

The value of the Key-Type AVP MUST be set to 2 for rRK or 3 for rMSK.

### 8.3.2. Keying-Material AVP

The Keying-Material AVP contains the rRK sent by the home EAP server to the ER server, in answer to a request containing an ERP-RK-Request AVP, or the rMSK sent by the ER server to the authenticator. How this material is derived and used is specified in RFC 6696.

## 8.3.3. Key-Name AVP

This AVP contains the EMSKname which identifies the keying material. The derivation of this name is specified in <a href="RFC 6696">RFC 6696</a>.

### 8.3.4. Key-Lifetime AVP

The Key-Lifetime AVP contains the lifetime of the keying material in seconds. It MUST NOT be greater than the remaining lifetime of the EMSK from which the material was derived.

#### 9. Result-Code AVP Values

This section defines new Result-Code [I-D.ietf-dime-rfc3588bis] values that MUST be supported by all Diameter implementations that conform to this specification.

#### 9.1. Permanent Failures

Errors that fall within the Permanent Failures category are used to inform the peer that the request failed and SHOULD NOT be attempted again.

DIAMETER\_ERROR\_ EAP\_CODE\_UNKNOWN (TBD4)

This error code is used by the Diameter server to inform the peer that the received EAP-PAYLOAD AVP contains an EAP packet with an unknown EAP code.

### 10. Contributors

Hannes Tschofenig wrote the initial draft of this document.

Lakshminath Dondeti contributed to the early versions of the document.

### 11. Acknowledgements

Hannes Tschofenig, Zhen Cao, Benoit Claise, Elwyn Davies and Jouni Korhonen provided useful reviews.

Vidya Narayanan reviewed a rough draft version of the document and found some errors.

Many thanks to these people!

### 12. IANA Considerations

This document requires IANA registration of the following new elements in the Authentication, Authorization, and Accounting (AAA) Parameters [1] registries.

## 12.1. Diameter Application Identifier

This specification requires IANA to allocate a new value "Diameter ERP" in the "Application IDs" registry using the policy specified in Section 11.3 of RFC 3588 [RFC3588].

#### 12.2. New AVPs

This specification requires IANA to allocate new values from the "AVP Codes" registry according to the policy specified in <u>Section 11.1</u> of Fajardo, et al. [I-D.ietf-dime-rfc3588bis] for the following AVPs:

```
ERP-RK-Request
```

ERP-Realm

These AVPs are defined in <u>Section 8</u>.

## 12.3. New Permanent Failures Result-Code AVP Values

This specification requires IANA to allocate a new value from the "Result-Code AVP Values (code 268) - Permanent Failure" registry according to the policy specified in <a href="Section 11.3.2">Section 11.3.2</a> of Fajardo, et al. <a href="I-D.ietf-dime-rfc3588bis">[I-D.ietf-dime-rfc3588bis</a>] for the following Result-Code:

```
DIAMETER_ERROR_EAP_CODE_UNKNOWN TBD4
```

This result-code value is defined in Section 9.

## 13. Security Considerations

The security considerations from the following documents apply here:

- o Fajardo, et al. [I-D.ietf-dime-rfc3588bis]
- o <u>RFC 4072</u> [<u>RFC4072</u>]
- o <u>RFC 6696</u> [<u>RFC6696</u>]
- o Zorn, Wu and Cakulev [I-D.ietf-dime-local-keytran]

[RFC6696]

### 14. Normative References

[I-D.ietf-dime-local-keytran] Zorn, G., Wu, W., and V. Cakulev, "Diameter Attribute-Value Pairs for Cryptographic Key Transport", draft-ietf-dime-local-keytran-14 (work in progress), August 2011. [I-D.ietf-dime-rfc3588bis] Fajardo, V., Arkko, J., Loughney, J., and G. Zorn, "Diameter Base Protocol", draft-ietf-dime-rfc3588bis-34 (work in progress), June 2012. [RFC2119] Bradner, S., "Key words for use in RFCs to Indicate Requirement Levels", BCP 14, RFC 2119, March 1997. [RFC3588] Calhoun, P., Loughney, J., Guttman, E., Zorn, G., and J. Arkko, "Diameter Base Protocol", RFC 3588, September 2003. [RFC3748] Aboba, B., Blunk, L., Vollbrecht, J., Carlson, J., and H. Levkowetz, "Extensible Authentication Protocol (EAP)", RFC 3748, June 2004. [RFC4072] Eronen, P., Hiller, T., and G. Zorn, "Diameter Extensible Authentication Protocol (EAP) Application", RFC 4072, August 2005. [RFC5295] Salowey, J., Dondeti, L., Narayanan, V., and M. Nakhjiri, "Specification for the Derivation of Root Keys from an Extended Master Session Key

(EMSK)", <u>RFC 5295</u>, August 2008.

RFC 6696, July 2012.

Cao, Z., He, B., Shi, Y., Wu, Q., and

G. Zorn, "EAP Extensions for the EAP Re-authentication Protocol (ERP)",

[1] <a href="http://www.iana.org/assignments/aaa-parameters/">http://www.iana.org/assignments/aaa-parameters/</a>

## Authors' Addresses

Julien Bournelle Orange Labs 38-40 rue du general Leclerc Issy-Les-Moulineaux 92794 France

EMail: julien.bournelle@orange-ftgroup.com

Lionel Morand Orange Labs 38-40 rue du general Leclerc Issy-Les-Moulineaux 92794 France

EMail: lionel.morand@orange-ftgroup.com

Sebastien Decugis INSIDE Secure 41 Parc Club du Golf Aix-en-Provence 13856 France

Phone: +33 (0)4 42 39 63 00 EMail: sdecugis@freediameter.net

Qin Wu Huawei Technologies Co., Ltd Site B, Floor 12F, Huihong Mansion, No.91 Baixia Rd. Nanjing 210001 China

EMail: sunseawq@huawei.com

Glen Zorn Network Zen 227/358 Thanon Sanphawut Bang Na, Bangkok 10260 Thailand

EMail: glenzorn@gmail.com