ROLL Working Group Internet-Draft

Intended status: Informational

Expires: August 1, 2016

M. Robles Ericsson M. Richardson P. Thubert Cisco January 29, 2016

When to use RFC 6553, 6554 and IPv6-in-IPv6 draft-ietf-roll-useofrplinfo-00

Abstract

This document states different cases where RFC 6553, RFC 6554 and IPv6-in-IPv6 encapsulation is required to set the bases to help defining the compression of RPL routing information in LLN environments.

Status of This Memo

This Internet-Draft is submitted in full conformance with the provisions of \underline{BCP} 78 and \underline{BCP} 79.

Internet-Drafts are working documents of the Internet Engineering Task Force (IETF). Note that other groups may also distribute working documents as Internet-Drafts. The list of current Internet-Drafts is at http://datatracker.ietf.org/drafts/current/.

Internet-Drafts are draft documents valid for a maximum of six months and may be updated, replaced, or obsoleted by other documents at any time. It is inappropriate to use Internet-Drafts as reference material or to cite them other than as "work in progress."

This Internet-Draft will expire on August 1, 2016.

Copyright Notice

Copyright (c) 2016 IETF Trust and the persons identified as the document authors. All rights reserved.

This document is subject to BCP 78 and the IETF Trust's Legal Provisions Relating to IETF Documents (http://trustee.ietf.org/license-info) in effect on the date of publication of this document. Please review these documents carefully, as they describe your rights and restrictions with respect to this document. Code Components extracted from this document must include Simplified BSD License text as described in Section 4.e of

the Trust Legal Provisions and are provided without warranty as described in the Simplified BSD License.

Table of Contents

<u>1</u> . Introduction	<u>3</u>
2. Terminology and Requirements Language	<u>3</u>
3. Sample/reference topology	<u>3</u>
<u>4</u> . Use cases	<u>6</u>
<u>5</u> . Storing mode	8
$\underline{5.1}$. Example of Flow from RPL-aware-leaf to root	8
5.2. Example of Flow from root to RPL-aware-leaf	9
5.3. Example of Flow from root to not-RPL-aware-leaf	<u>10</u>
$\underline{5.4}$. Example of Flow from not-RPL-aware-leaf to root	<u>10</u>
$\underline{5.5}$. Example of Flow from RPL-aware-leaf to Internet	<u>11</u>
$\underline{5.6}$. Example of Flow from Internet to RPL-aware-leaf	<u>11</u>
$\underline{5.7}$. Example of Flow from not-RPL-aware-leaf to Internet	<u>12</u>
$\underline{5.8}$. Example of Flow from Internet to non-RPL-aware-leaf	<u>13</u>
$\underline{5.9}$. Example of Flow from RPL-aware-leaf to RPL-aware-leaf	<u>14</u>
5.10. Example of Flow from RPL-aware-leaf to non-RPL-aware-leaf	15
5.11. Example of Flow from not-RPL-aware-leaf to RPL-aware-leaf	16
5.12. Example of Flow from not-RPL-aware-leaf to not-RPL-aware-	
leaf	<u>17</u>
$\underline{6}$. Non Storing mode	<u>18</u>
$\underline{6.1}$. Example of Flow from RPL-aware-leaf to root	<u>18</u>
$\underline{6.2}$. Example of Flow from root to RPL-aware-leaf	<u>19</u>
$\underline{6.3}$. Example of Flow from root to not-RPL-aware-leaf	<u>19</u>
$\underline{6.4}$. Example of Flow from not-RPL-aware-leaf to root	<u>20</u>
$\underline{6.5}$. Example of Flow from RPL-aware-leaf to Internet	<u>20</u>
$\underline{6.6}$. Example of Flow from Internet to RPL-aware-leaf	<u>21</u>
$\underline{6.7}$. Example of Flow from not-RPL-aware-leaf to Internet	<u>22</u>
$\underline{6.8}$. Example of Flow from Internet to non-RPL-aware-leaf	<u>23</u>
$\underline{6.9}$. Example of Flow from RPL-aware-leaf to RPL-aware-leaf	<u>24</u>
6.10. Example of Flow from RPL-aware-leaf to not-RPL-aware-leaf	25
6.11. Example of Flow from not-RPL-aware-leaf to RPL-aware-leaf	26
6.12. Example of Flow from not-RPL-aware-leaf to not-RPL-aware-	
leaf	<u>26</u>
<u>7</u> . Future RPL work	<u>27</u>
$\underline{8}$. IANA Considerations	<u>27</u>
9. Security Considerations	<u>27</u>
10. Acknowledgments	<u>28</u>
<u>11</u> . References	<u>28</u>
<u>11.1</u> . Normative References	<u>28</u>
<u>11.2</u> . Informative References	<u>28</u>
Authors' Addresses	29

Robles, et al. Expires August 1, 2016 [Page 2]

1. Introduction

RPL [RFC6550] is a routing protocol for constrained networks. RFC 6553 [RFC6553] defines the "RPL option", carried within the IPv6 Hopby-Hop header to quickly identify inconsistencies in the routing topology. RFC 6554 [RFC6554] defines the "RPL Source Route Header", an IPv6 Extension Header to deliver datagrams within a RPL routing domain.

Several discussions in the ROLL/6lo/6TiSCH Mailing Lists took place focusing in the definition of how to compress RPL Information in constrained environment. ROLL Virtual Interim Meeting (02-2015) concluded that there is a need to define how to use [RFC6553], [RFC6554] and IPv6-in-IPv6 encapsulation to be able to set the correct environment for compression A Routing Header Dispatch for 6LoWPAN (6LoRH) [I-D.ietf-6lo-routing-dispatch] defines a method to compress RPL Option information and Routing Header type 3 (RFC6554) and an efficient IP-in-IP technique. Uses cases proposed for the [Second6TischPlugtest] involving 6loRH: When the packet travel inside the RPL domain, the IP in IP 6LoRH is not be presented in the packet and when the packet travel outside a RPL domain, Ip in IP 6LoRH is present in the packet.

This document is going to be focused in data plane messages and how can be transmitted within the above mentioned RFCs.

2. Terminology and Requirements Language

The key words "MUST", "MUST NOT", "REQUIRED", "SHALL", "SHALL NOT", "SHOULD", "SHOULD NOT", "RECOMMENDED", "MAY", and "OPTIONAL" in this document are to be interpreted as described in RFC 2119 [RFC2119].

Terminology defined in [RFC7102]

3. Sample/reference topology

A RPL network is composed of a 6LBR (6LoWPAN Border Router), Backbone Router (6BBR), 6LR (6LoWPAN Router) and 6LN (6LoWPAN Node) as leaf logically organized in a DODAG structure (Destination Oriented Directed Acyclic Graph).

RPL defines the RPL Control messages (control plane), a new ICMPv6 message with Type 155. DIS, DIO and DAO messages are all RPL Control messages but with different Code values.

RPL supports two modes of Downward traffic: in storing mode, it is fully stateful or an in non-storing, it is fully source routed. A RPL Instance is either fully storing or fully non-storing, i.e. a RPL Instance with a combination of storing and non-storing nodes is not supported with the current specifications.

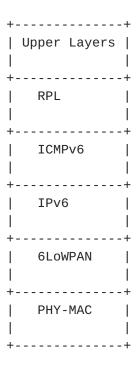


Figure 1: RPL Stack.

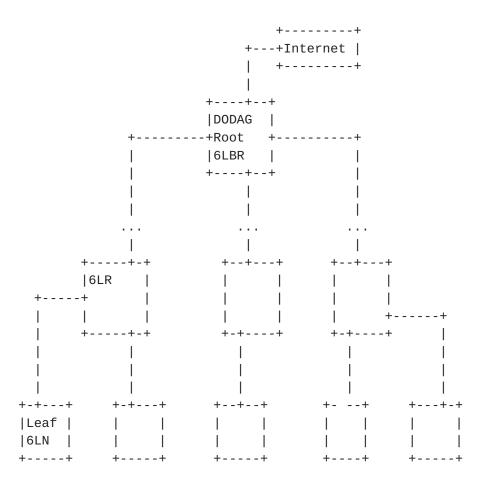


Figure 2: A reference RPL Topology.

This document is in part motivated by the work that is ongoing at the 6TiSCH working group. The 6TiSCH architecture [I-D.ietf-6tisch-architecture] draft explains the network architecture of a 6TiSCH network. This architecture is used for the remainder of this document.

The scope of the 6TiSCH Architecture is a Backbone Link that federates multiple LLNs (mesh) as a single IPv6 Multi-Link Subnet. Each LLN in the subnet is anchored at a Backbone Router (6BBR). The Backbone Routers interconnect the LLNs over the Backbone Link and emulate that the LLN nodes are present on the Backbone thus creating a so-called: Multi-Link Subnet. An LLN node can move freely from an LLN anchored at a Backbone Router to another LLN anchored at the same or a different Backbone Router inside the Multi-Link Subnet and conserve its addresses.

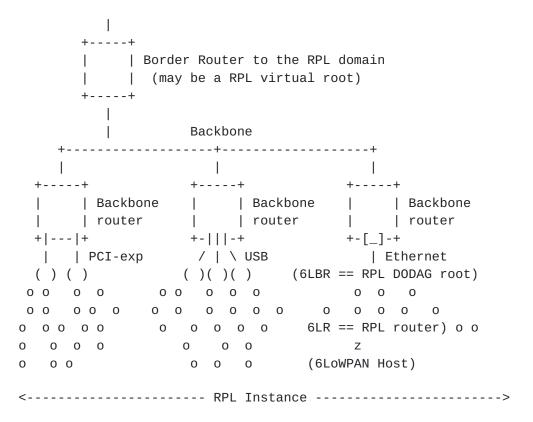


Figure 3: RPL domain architecture

4. Use cases

In data plane context a combination of <u>RFC6553</u>, <u>RFC6554</u> and IPv6-in-IPv6 encapsulation is going to be analyzed for the following traffic flows:

- -Flow from RPL-aware-leaf to root
- -Flow from root to RPL-aware-leaf
- -Flow from not-RPL-aware-leaf to root
- -Flow from root to not-RPL-aware-leaf
- -Flow from RPL-aware-leaf to Internet
- -Flow from Internet to RPL-aware-leaf
- -Flow from not-RPL-aware-leaf to Internet
- -Flow from Internet to not-RPL-aware-leaf

- -Flow from RPL-aware-leaf to RPL-aware-leaf
- -Flow from RPL-aware-leaf to not-RPL-aware-leaf
- -Flow from not-RPL-aware-leaf to RPL-aware-leaf
- -Flow from not-RPL-aware-leaf to not-RPL-aware-leaf

This document assumes a rule that a Header cannot be inserted or removed on the fly inside an IPv6 packet that is being routed.

- This means that an intermediate router that needs to add a header must encapsulate the packet in an outer IP header where the new header can be placed.
- This also means that a Header can only be removed by an intermediate router if it is placed in an encapsulating IPv6 Header, and in that case, the whole encapsulating header must be removed a replacement may be added.

This document recognizes that some headers such as a Routing Header or a Hop-by-Hop header may be modified by routers on the path of the packet without the need to add to remove an encapsulating header.

The RPL RH and the RPL option are mutable but recoverable .

RPI should be present in every single RPL data packet. There is an exception in non-storing mode, when a packet is going down from the route: the entire route is written, so there are no loops of confusion about which table to use (purpose of instanceID).

The applicability for storing (RPL-SN) and non-Storing (RPL-NSN) modes for the previous cases is showed as follows:

+	+	+	+	+	+		+
Use Case	RPL- SN RPI (RFC 6553	RPL- SN RH3 (RFC 6554	RPL-SN IP-in- IP IP	RPL- NSN RPI 	RPL- NSN RH3 	RPL-NSN IP-in- IP 	
RPL-aware- leaf to root	Yes	+ No 	+ No 	+ Yes 	+ No 	 No 	-
root to RPL- aware-leaf	Yes 	No 	No 	Yes 	Yes 	No 	
not-RPL- aware-leaf to	Yes	No 	Yes 	Yes 	No 	Yes	

Robles, et al. Expires August 1, 2016 [Page 7]

root							
root	to not-	Yes	No	Yes	Yes	Yes	Yes
RPL-	aware-						
leaf	=						
RPL-	aware-	Yes	No	Yes	Yes	No	Yes
leaf	to						
Inte	ernet						
Inte	ernet to	Yes	No	Yes	Yes	Yes	Yes
RPL-	aware-						
leaf	=						
not-	RPL-	Yes	No	Yes	Yes	No	Yes
awar	e-leaf to						
Inte	ernet						
Inte	ernet to	Yes	No	Yes	Yes	Yes	Yes
not-	RPL-						
awar	e-leaf						
RPL-	aware-	Yes	No	No	Yes	Yes	Yes
leaf	to RPL-						
awar	e-leaf						
RPL-	aware-	Yes	No	Yes	Yes	Yes	Yes
leaf	to not-						
RPL-	aware-						
leaf							
not-	RPL-	Yes	No	Yes	Yes	Yes	Yes
awar	e-leaf to						
'	aware-						
leaf							
	RPL-	Yes	No	Yes	Yes	Yes	Yes
•	e-leaf to						
•	RPL-						
awar	e-leaf						
+		H	⊦	+		+	++

Table 1: Posibility to transmit in Storing or Non-Storing mode: RPI, RH3, IP-in-IP encapsulation

Storing mode

<u>5.1</u>. Example of Flow from RPL-aware-leaf to root

As states in <u>Section 16.2 of [RFC6550]</u> a RPL-aware-leaf node does not generally issue DIO messages, a leaf node accepts DIO messages (In inconsistency a leaf node generates DIO with infinite rank, to fix it). It may issue DAO and DIS messages though it generally ignores DAO and DIS messages.

In storing mode is suitable the use of $\overline{\text{RFC }6553}$ to send RPL Information through HBH field checking the routing table to find out where to send the message.

In this case the flow comprises:

RPL-aware-leaf (6LN) --> 6LR --> 6LR,... --> root (6LBR) Note: In this document 6LRs, 6LBR are always full-fledge RPL routers

The 6LN inserts the RPI header, and send the packet to 6LR which decrement the rank in RPI and send the packet up. When the packet arrives to 6LBR, the RPI is removed and the packet is processed.

+		+-		+ -		- + -		- +
'	eader 	•					6LBR	•
+		+-		+ -		+ -		+
I	nserted headers		RPI					
R	emoved headers						RPI	
R	e-added headers	ĺ		ĺ		ĺ		ĺ
M	odified headers	Ì		Ì	RPI	İ		Ì
U	ntouched headers	İ		ĺ		i		İ
•		•		•				- +

Storing: Summary of the use of headers from RPL-aware-leaf to root

5.2. Example of Flow from root to RPL-aware-leaf

In this case the flow comprises:

root (6LBR)--> 6LR --> RPL-aware-leaf (6LN)

In this case the 6LBR insert RPI header and send the packet down, the 6LR is going to increment the rank in RPI (examines instanceID for multiple tables), the packet is processed in 6LN and RPI removed.

+	-+-		+		+-		-+
Header		6LBR	6	6LR		6LN	
+	+-		+		+-		-+
Inserted headers		RPI	-				
Removed headers			-			RPI	
Re-added headers			-				
Modified headers			F	RPI			
Untouched headers			-				
+	-+-		+		+-		- +

Storing: Summary of the use of headers from root to RPL-aware-leaf

Robles, et al. Expires August 1, 2016 [Page 9]

Internet-Draft Useof6553 January 2016

5.3. Example of Flow from root to not-RPL-aware-leaf

In this case the flow comprises:

```
root (6LBR)--> 6LR --> not-RPL-aware-leaf (6LN)
```

It includes IPv6-in-IPv6 encapsulation to transmit information not related with the RPL domain. In the 6LBR the RPI header is inserted into an IPv6-in-IPv6 header addressed to the last 6LR, which removes the header before pass the packet to the IPv6 node.

+		+	++
	6LBR	6LR	IPv6
Inserted headers Removed headers Re-added headers Modified headers Untouched headers	IPv6-in-IPv6(RPI) 	 IPv6-in-IPv6(RPI) 	
+		T	т

Storing: Summary of the use of headers from root to not-RPL-aware-leaf

5.4. Example of Flow from not-RPL-aware-leaf to root

In this case the flow comprises:

```
not-RPL-aware-leaf (6LN) --> 6LR --> root (6LBR)
```

When the packet arrives from IPv6 node to 6LR. This router insert the RPI encapsuladed in a IPv6-in-IPv6 header addressed to the root. The root removes the header and process the packet

Header	-++ IPv6 6LR -++	6LBR
Inserted headers Removed headers Re-added headers Modified headers Untouched headers	IPv6-in-IPv6(RPI) 	 IPv6-in-IPv6(RPI)

Storing: Summary of the use of headers from not-RPL-aware-leaf to root

5.5. Example of Flow from RPL-aware-leaf to Internet

RPL information from RFC 6553 should not go out to Internet. The router should take this information out before send the packet to Internet. The HBH Option is going to be analyzed in each node to the root.

In this case the flow comprises:

```
RPL-aware-leaf (6LN) --> 6LR --> root (6LBR) --> Internet
```

6LN insert RPI in a IPv6-in-IPv6 in a outer header, and send the packet to 6LR, which modified the rank in the RPI. When the packet arrives to 6LBR, the RPI is removed.

+	+	+	+	++
Header	6LN	6LR	6LBR	Internet
Inserted headers	IPv6-in-IPv6(RPI)	 	 	
Removed headers		 	 IPv6-in-IPv6(RPI)	
Re-added		 	 	
headers Modified		 RPI	 	
headers Untouche	 	 	 	
d headers	 	 	 	
+	+	+	+	++

Storing: Summary of the use of headers from RPL-aware-leaf to Internet

5.6. Example of Flow from Internet to RPL-aware-leaf

In this case the flow comprises:

```
Internet --> root (6LBR) --> 6LR --> RPL-aware-leaf (6LN)
```

When the packet arrives from Internet to 6LBR the RPI header is added in a outer IPv6-in-IPv6 header and send to 6LR, which modifies the rank in the RPI. When the packet arrives 6LN the RPI header is removed and the packet processed.

Robles, et al. Expires August 1, 2016 [Page 11]

+	+		+	+	F	H
	Header	Internet	6LBR	6LR	6LN	
 	Inserted headers		IPv6-in-IPv6(RPI) 	 	 	
	Removed				<pre>IPv6-in-IPv6(RPI)</pre>	
	headers					
	Re-added					
	headers					
	Modified			RPI		
	headers					
	Untouche					
	d					
	headers					
+	+		+	+	F	F

Storing: Summary of the use of headers from Internet to RPL-aware-leaf

5.7. Example of Flow from not-RPL-aware-leaf to Internet

In this case the flow comprises:

not-RPL-aware-leaf (6LN) = IPv6 node --> 6LR --> root (6LBR) -->
Internet

In the IPv6 node the flow label is assumed to be zero, the packet is transmited to 6LR which encapsule the RPI header in an outer IPv6-in-IPv6 header and send to 6LBR, which removes this header and send the packet to Internet and might set the flow label field.

+	+ IPV 6	+		+ Internet
Inserted headers	 	IPv6-in-IPv6(RPI)		
Removed headers	 	 	IPv6-in-IPv6(RPI)	
Re-added headers	 	 		i i
Modified headers	 	 		i i
Untouche d	 	 		
headers	 +	 	 	 +

Storing: Summary of the use of headers from not-RPL-aware-leaf to Internet

5.8. Example of Flow from Internet to non-RPL-aware-leaf

In this case the flow comprises:

Internet --> root (6LBR) --> 6LR --> not-RPL-aware-leaf (6LN)

6LBR get the packet from Internet and add a RPI header encapsulated in a IPv6-in-IPv6 header addressed to 6LR and send the packet down. The flow label is set to zero on inner IP. The last 6LR removes the RPI header. The IPv6 node might set the flow label since may arrive with zero value. The 6LBR does not know that the is attached to the last 6LR. The non-RPL-aware-leaf drops packet, because RPI has unknown header 0x63, and 0x63 has "01" = discard packet. If RPI had 0x23, it would "skip".

+				+ -	+
	Header	Interne t	6LBR	6LR 	IPv6
 	Inserted headers	 	IPv6-in-IPv6(RPI)		
ĺ	Removed			IPv6-in-IPv6(RPI)	
	headers	l I			
	Re-added				
	headers				
	Modified				
	headers	l l			
	Untouche				
	d				
	headers				
+				<u> </u>	 +

Storing: Summary of the use of headers from Internet to non-RPL-aware-leaf

5.9. Example of Flow from RPL-aware-leaf to RPL-aware-leaf

In [RFC6550] RPL allows a simple one-hop P2P optimization for both storing and non-storing networks. A node may send a P2P packet destined to a one-hop neighbor directly to that node. Section 9 in [RFC6550].

In this case the flow comprises:

6LN --> 6LR --> common parent (6LR) --> 6LR --> 6LN

This case is assumed in the same RPL Domain. In the common parent, the direction of RPI is changed (from increasing to decreasing the rank).

+	-+	+	+	+	++
Header	6LN src	6LR 	6LR (common parent)	6LR +	6LN dst
Inserted headers	RPI 	 	 	 	
Removed headers	 	 	 	 	RPI
Re-added		 			
headers Modified		 RPI	 RPI		
headers 		(decreasing rank)	(increasing rank)	 	
Untouched headers		. , 	. , 		
+	-+	ı +	ı +	' +	ı

Storing: Summary of the use of headers for RPL-aware-leaf to RPL-aware-leaf

5.10. Example of Flow from RPL-aware-leaf to non-RPL-aware-leaf

In this case the flow comprises:

6LN --> 6LR --> common parent (6LR) --> 6LR --> not-RPL-aware 6LN

Somehow, the sender has to know that the receiver is not RPL aware, and needs to know 6LR, and not even the root knows where the 6LR is (in storing mode). This case FAILS. This needs to be signaled. Attribute of ::/0 route? Or implicit because destination not matching PIO? If in doubt, add IPIP? IPIP dst = 6LBR (00)

+	+		++	+	+	+
-	Heade	6LN	6LR	6LR (common	6LR	IPv
	r			parent)	I	6
+	+		h	+	+	+
	Inser	IPv6-in-				
	ted h	IPv6(RPI)				
	eader					
	s			I	I	
	Remov				IPv6-in-	
	ed he			I	IPv6(RPI)	
	aders			I	I	
	Re-					
	added			I	I	
	heade			I	I	
	rs			I	I	
	Modif		IPv6-in-	IPv6-in-		
	ied h		IPv6(RPI)	IPv6(RPI)	I	
	eader			I	I	
	s			I	I	
	Untou					
	ched			I	I	
	heade			I	I	
	rs			I	I	
+	+	+		+	+	+

Storing: Summary of the use of headers from RPL-aware-leaf to not- $$\operatorname{RPL-aware-leaf}$$

5.11. Example of Flow from not-RPL-aware-leaf to RPL-aware-leaf

In this case the flow comprises:

not-RPL-aware 6LN --> 6LR --> common parent (6LR) --> 6LR --> 6LN

The 6LR that get the packet from IPv6 node, insert the RPI header encapsulated in IPv6-in-IPv6 header with destination to 6LN, the common parent change the direction of RPI and finally it is removed by 6LN.

+		+	+	+	++
Heade r 	IP v6 	6LR 	common parent (6LR)	6LR 	6LN
+	-		+	+	++
Inser		IPv6-in-			
ted h		IPv6(RPI)			
eader					
s					
Remov					IPv6-in-
ed he	İ				IPv6(RPI)
aders					i ì
Re-					
added	İ		I		i i
heade	i i				i i
l rs	i i			i I	i i
Modif			 IPv6-in-	 IPv6-in-	
ied h			IPv6(RPI)	IPv6(RPI)	i i
eader	i		l	()	
l s					' '
Untou	' 		 	 	
ched	 		 	I 	1
heade	 	I I	! 	 	1 1
	 	l]]]
rs			 -	 -	
+	H		+	+	++

Storing: Summary of the use of headers from not-RPL-aware-leaf to RPL-aware-leaf

5.12. Example of Flow from not-RPL-aware-leaf to not-RPL-aware-leaf

In this case the flow comprises:

not-RPL-aware 6LN --> 6LR --> root (6LBR) --> 6LR --> not-RPL-aware 6LN

The problem to solve is how to indicate where to send the packet when get into LLN. Should attributes be added to the border router indicating this?

Robles, et al. Expires August 1, 2016 [Page 17]

+	+	+	+		+
Header 	IPv 6 src	6LR -	6LR (common parent)	6LR	IPv6 dst
Inserte d headers	 	IPv6-in- IPv6(RPI) 	 	 	
Removed headers		 		IPv6-in- IPv6(RPI)	
Re- added	 	 			
headers Modifie	 	 	 		
d headers	 				
Untouch ed	 	 	 		
headers	 +	 +	 +	 	 ++

Storing: Summary of the use of headers from not-RPL-aware-leaf to not-RPL-aware-leaf

Non Storing mode

6.1. Example of Flow from RPL-aware-leaf to root

In non-storing mode the leaf node uses Hop-By-Hop option ($\underbrace{\mathsf{RFC}\ 6553}$) to indicate the routing information to send messages to the DODAG root, this message is going to be analyzed in each node until arrive the DODAG root.

In this case not need to use IPv6-in-IPv6 because no header is not going to be removed, neither RH3, the flow comprises:

RPL-aware-leaf (6LN) --> 6LR --> root (6LBR)

This case is the same case as storing mode.

+	+-	 +		+		- +
Header	-	-			6LBR	
Inserted headers				-		Ċ
•	•	•				ı
Removed headers					RPI	
Re-added headers						
Modified headers			RPI			
Untouched headers						
+	+.	 +		+		- +

Non Storing: Summary of the use of headers from RPL-aware-leaf to root

6.2. Example of Flow from root to RPL-aware-leaf

In this case the flow comprises:

```
root (6LBR)--> 6LR --> RPL-aware-leaf (6LN)
```

6LBR might instert RPI header, and the rute is indicated in RH3. 6LR updated RH3 and 6LN remove these headers.

+	+	+	
Header		6LR	6LN
Inserted headers Removed headers Re-added headers Modified headers Untouched headers	(optional: RPI), RH3 	 RH3 	

Non Storing: Summary of the use of headers from root to RPL-awareleaf

6.3. Example of Flow from root to not-RPL-aware-leaf

In this case the flow comprises:

```
root (6LBR)--> 6LR --> not-RPL-aware-leaf (IPv6 node)
```

In 6LBR the RH3 is added, and modified in 6LR where is fully consumed, but left there. If the RPI is present, the IPv6 node which does not understand it will drop it. To avoid it the RPI should be removed before reach IPv6 node or it is recommended that RPI be omitted. An IPv6-in-IPv6 header should be necessary in this case. The DAO from 6LR about IPv6 could say if that the final IPv6 is not RPL (RPI) capable.

+		+-		+-	+	 	+
	Header		6LBR		6LR	IPv6	
+		+-		+-	+	 	+
	Inserted headers		RH3				
	Removed headers						
	Re-added headers						
	Modified headers				RH3		
	Untouched headers						
+		+.		+-	+	 	+

Non Storing: Summary of the use of headers from root to not-RPL-aware-leaf

6.4. Example of Flow from not-RPL-aware-leaf to root

In this case the flow comprises:

IPv6-node --> 6LR1 --> 6LR2 --> root (6LBR)

In this case the RPI is encapsulated in the first 6LR, and is not modified in the followings 6LRs.

+	+	H	+	+
Header	IPv6	6LR1	6LR2	6LBR
Inserted	 	IPv6-in-IPv6(RPI)	 	
Removed	 		 	IPv6-in-IPv6(RPI)
Re-added headers	 		 	
Modified headers	 		 	
Untouched headers	 	 IPv6-in-IPv6(RPI)		
+	+			' +

Non Storing: Summary of the use of headers from not-RPL-aware-leaf to root

6.5. Example of Flow from RPL-aware-leaf to Internet

In this case the flow comprises:

RPL-aware-leaf (6LN) --> 6LR --> root (6LBR) --> Internet

This case requires that the network is awareness of what is external to the LLN. Internet node never sees RPI or IPv6-in-IPv6 header. In

the 6LBR the flow label is computed if it is zero. RPI remains unmodified.

+		+			++
	Header	6LN	6LR	6LBR	Internet
 	Inserted headers	IPV6-in-IPv6(RPI) 	 -		
i	Removed		i	IPV6-in-IPv6(RPI)	i i
	headers				
	Re-added				
	headers				
	Modified				
	headers				
	Untouche		RPI		
	d				
	headers				
+		+			++

Non Storing: Summary of the use of headers from RPL-aware-leaf to Internet

<u>6.6</u>. Example of Flow from Internet to RPL-aware-leaf

In this case the flow comprises:

```
Internet --> root (6LBR) --> 6LR --> RPL-aware-leaf (6LN)
```

If the last RH3 entry is the 6LR, then the IPv6-in-IPv6 will be removed there, if the last entry is the 6LN, then the RH3 will go all the way to the leaf. In 6LBR the flow label should be set to zero.

Header	Intern et	6LBR	+	++ 6LN
Inserte d headers	 	IPv6-in- IPv6(RH3,optional:RPI)	 	
Removed headers 			IPv6-in-IPv6 can be removed if RH3 consumed	
Re- added headers	 		 	
Modifie d headers	 		IPv6-in- IPv6(RH3) 	
Untouch ed headers	 	 	 	

Non Storing: Summary of the use of headers from Internet to RPL-aware-leaf

6.7. Example of Flow from not-RPL-aware-leaf to Internet

In this case the flow comprises:

```
not-RPL-aware-leaf (6LN) --> 6LR --> root (6LBR) --> Internet
```

In this case the flow label is recommended to be zero in the IPv6 node. no RPL headers are added in the IPv6 node, since it is ignorant of RPL. Internet node does not see special headers. In 6LBR the flow label is computed if it is zero.

+ Header +	+ IPV 6 +	+		+ Internet
Inserted headers	 	IPv6-in-IPv6(RPI) 	 	
Removed headers	 	 	IPv6-in-IPv6(RPI)	
Re-added headers	 	 		
Modified headers	 	 	 	
Untouche d	 	 	 	
headers	 +	 	 	 ++

Non Storing: Summary of the use of headers from not-RPL-aware-leaf to Internet

6.8. Example of Flow from Internet to non-RPL-aware-leaf

In this case the flow comprises:

Internet --> root (6LBR) --> 6LR --> not-RPL-aware-leaf (6LN)

In this case the flow label in 6LBR should be set zero in 6LBR, where RH3 is inserted and optionally RHI. RH3 must end at 6LR.

In Non-Storing mode, root knows that the non-RPL-aware-leaf is attached to the parent 6LR, and builds RH3 with IPv6-in-IPv6 with this 6LR as destination.

+	+ Intern et	6LBR	6LR	IPv6
Inserte d headers	 	IPv6-in- IPv6(RH3,optional:RPI)	 	
Removed headers	 		IPv6-in- IPv6(RH3, RPI)	
Re- added headers	 			
Modifie d headers	 			
Untouch ed headers	 		 	

NonStoring: Summary of the use of headers from Internet to non-RPL-aware-leaf

6.9. Example of Flow from RPL-aware-leaf to RPL-aware-leaf

In this case the flow comprises:

This case comprises in the same RPL Domain. In the 6LN the RPI header is inserted. In the 6LBR the RH3 header is inserted in a IPv6-in-IPv6 header and removed at the 6LN destination.

In case of the flow goes from RPL-aware-Leaf to RPL-aware-Leaf, the RPI should be set in a IP-in-IP header, to avoid repetition of RPI header.

+	+	h	++	+	-
Header	6LN src	6LBR	6LR	6LN dst	
+	+	+	++	+	-
Inserte	IPv6-in-	IPv6-in-			
d	IPv6(RPI)	IPv6(RH3 to		I	
headers		6LN,RPI)		I	
		{IP,payload}		I	
Removed				IPv6-in-	
headers				<pre>IPv6(RH3,RPI) </pre>	
				{IP,RPI,payload}	
Re-					
added					
headers					
Modifie					
d					
headers					
Untouch					
ed				I	
headers					
+	+		++		-

Non Storing: Summary of the use of headers for RPL-aware-leaf to RPL-aware-leaf

6.10. Example of Flow from RPL-aware-leaf to not-RPL-aware-leaf

In this case the flow comprises:

6LN --> 6LR --> root (6LBR) --> 6LR --> not-RPL-aware 6LN

The 6LN insert the RPI in a IPv6-in-IPv6 header, which is addressed to 6LBR. The 6LBR remove this RPI header and insert a RH3 header with an optional RPI. These headers are removed by 6LR before send the packet to the IPv6 node.

+	+	+	+	++
Header	6LN	6LBR +	6LR	IPv6
Inserted headers	IPv6-in-IPv6(RPI) 	IPIP(RH3, opt RPI)	 	
Removed headers	 	IPIP(RPI) 	 IPIP(RH3, opt RPI)	
Re-added headers	 	 	 	
Modified headers	 	 	 	
Untouched headers	 	 	 	
+	+	+	+	++

Non Storing: Summary of the use of headers from RPL-aware-leaf to not-RPL-aware-leaf

6.11. Example of Flow from not-RPL-aware-leaf to RPL-aware-leaf

In this case the flow comprises:

not-RPL-aware 6LN --> 6LR --> root (6LBR) --> 6LR --> 6LN

RPI is added in 6LR until the root and then removed, then RH3 is added and removed at destination.

+	+		+		
·	IPv6	6LR	6LBR	6LN	
Inserted headers Removed headers Re-added headers Modified headers Untouched headers	 	IPIP(RPI) IPIP(RPI)	IPIP(RH3) 		

Non Storing: Summary of the use of headers from not-RPL-aware-leaf to $$\operatorname{RPL-aware-leaf}$$

6.12. Example of Flow from not-RPL-aware-leaf to not-RPL-aware-leaf

In this case the flow comprises:

not-RPL-aware 6LN --> 6LR --> root (6LBR) --> 6LR --> not-RPL-aware 6LN

Internet-Draft Useof6553 January 2016

RPI is added in 6LR until the root and then might be removed, then RH3 is added. These headers are removed at 6LR before go to destination.

+	++		+	+	++
Header	IPv6	6LR	6LBR	6LR	IPv6
Inserted headers	 	IPIP(RPI)	IPIP(RH3)	 	
Removed			 IPIP(RPI)	IPIP(RH3,	
headers Re-added			 	opt RPI) 	
headers Modified	 		 	 	
headers Untouched	 		 	 	
headers			 -		
+	++		+	+	++

Non Storing: Summary of the use of headers from not-RPL-aware-leaf to not-RPL-aware-leaf

7. Future RPL work

There are cases from above that are not clear how to send the information. It requires further analysis on how to proceed to send the information from source to destination.

From the above cases, we have in storing mode:

- Flow from RPL-aware-leaf to non-RPL-aware-leaf: Somehow, the sender has to know that the receiver is not RPL aware, and needs to know 6LR, and not even the root knows where the 6LR is located.
- Flow from not-RPL-aware-leaf to not-RPL-aware-leaf: The problem to solve is how to indicate where to send the packet when get into LLN.

8. IANA Considerations

There are no IANA considerations related to this document.

9. Security Considerations

TODO.

Internet-Draft Useof6553 January 2016

10. Acknowledgments

This work is partially funded by the FP7 Marie Curie Initial Training Network (ITN) METRICS project (grant agreement No. 607728).

The authors would like to acknowledge the review, feedback, and comments of Thomas Watteyne, Xavier Vilajosana and Robert Cragie.

To be completed with additional Acknowledgments.

11. References

11.1. Normative References

- [RFC2119] Bradner, S., "Key words for use in RFCs to Indicate
 Requirement Levels", BCP 14, RFC 2119,
 DOI 10.17487/RFC2119, March 1997,
 http://www.rfc-editor.org/info/rfc2119.
- [RFC6550] Winter, T., Ed., Thubert, P., Ed., Brandt, A., Hui, J.,
 Kelsey, R., Levis, P., Pister, K., Struik, R., Vasseur,
 JP., and R. Alexander, "RPL: IPv6 Routing Protocol for
 Low-Power and Lossy Networks", RFC 6550,
 DOI 10.17487/RFC6550, March 2012,
 http://www.rfc-editor.org/info/rfc6550.
- [RFC6553] Hui, J. and JP. Vasseur, "The Routing Protocol for Low-Power and Lossy Networks (RPL) Option for Carrying RPL Information in Data-Plane Datagrams", RFC 6553, DOI 10.17487/RFC6553, March 2012, http://www.rfc-editor.org/info/rfc6553>.

11.2. Informative References

[I-D.ietf-6tisch-architecture]

Thubert, P., "An Architecture for IPv6 over the TSCH mode of IEEE 802.15.4", <u>draft-ietf-6tisch-architecture-09</u> (work in progress), November 2015.

[RFC7102] Vasseur, JP., "Terms Used in Routing for Low-Power and Lossy Networks", <u>RFC 7102</u>, DOI 10.17487/RFC7102, January 2014, http://www.rfc-editor.org/info/rfc7102.

[Second6TischPlugtest]

"2nd 6Tisch Plugtest", <http://www.ietf.org/mail-archive/web/6tisch/current/pdfgDMQcdCkRz.pdf.

Authors' Addresses

Maria Ines Robles Ericsson Hirsalantie 11 Jorvas 02420 Finland

Email: maria.ines.robles@ericsson.com

Michael C. Richardson Sandelman Software Works 470 Dawson Avenue Ottawa, ON K1Z 5V7 CA

Email: mcr+ietf@sandelman.ca
URI: http://www.sandelman.ca/

Pascal Thubert Cisco Systems, Inc Village d'Entreprises Green Side 400, Avenue de Roumanille Batiment T3, Biot - Sophia Antipolis 06410 France

Email: pthubert@cisco.com