BIER Working Group Internet-Draft

Intended status: Standards Track Expires: September 22, 2022

W. Wang A. Wang China Telecom H. Chen Futurewei G. Mishra Verizon Inc. B. Xu Huawei Technologies (2012Lab) March 21, 2022

Routing Header Based BIER Information Encapsulation draft-wang-bier-rh-bier-05

Abstract

This draft proposes one new encapsulation schema of Bit Index Explicit Replication (BIER) information to transfer the multicast packets within the IPv6 network. By using a new type of IPv6 Routing Header to forward the packet, the original source address and destination address of the multicast packet is kept unchanged along the forwarding path. Such encapsulation schema can make full use of the existing IPv6 quality assurance solutions to provide high-quality multicast service.

Status of This Memo

This Internet-Draft is submitted in full conformance with the provisions of \underline{BCP} 78 and \underline{BCP} 79.

Internet-Drafts are working documents of the Internet Engineering Task Force (IETF). Note that other groups may also distribute working documents as Internet-Drafts. The list of current Internet-Drafts is at https://datatracker.ietf.org/drafts/current/.

Internet-Drafts are draft documents valid for a maximum of six months and may be updated, replaced, or obsoleted by other documents at any time. It is inappropriate to use Internet-Drafts as reference material or to cite them other than as "work in progress."

This Internet-Draft will expire on September 22, 2022.

Copyright Notice

Copyright (c) 2022 IETF Trust and the persons identified as the document authors. All rights reserved.

This document is subject to BCP 78 and the IETF Trust's Legal Provisions Relating to IETF Documents (https://trustee.ietf.org/license-info) in effect on the date of publication of this document. Please review these documents carefully, as they describe your rights and restrictions with respect to this document. Code Components extracted from this document must include Simplified BSD License text as described in Section 4.e of the Trust Legal Provisions and are provided without warranty as described in the Simplified BSD License.

Table of Contents

$\underline{1}$. Introduction				. 2	2
$\underline{2}$. Conventions used in this document				. 3	3
3. BIER Routing Header				. 3	3
4. Multicast Packet Forwarding Procedures				. 4	4
4.1. All nodes in BIER domain support BIER Ro	outing	Heade	r	. 5	5
4.2. Some nodes in BIER domain do not support	BIER	Routi	ng		
Header				. 3	7
5. Security Considerations				. 9	9
$\underline{6}$. IANA Considerations				. 9	9
7. References				. 9	9
7.1. Normative References				. 9	9
7.2. Informative References				. 9	9
Authors' Addresses				. 10	9

1. Introduction

Bit Index Explicit Replication (BIER) is a new multicast technology based on IPv6 defined in [RFC8279]. In BIER domain, the set of destination nodes of multicast message is mapped into a BitString and encapsulated into the BIER header. The position of each bit in the BitString represents an BFER. Compared with the traditional multicast technologies, the nodes in BIER domain do not need to maintain a multicast tree and keep the multicast flow state for each multicast flow.

Currently, there are two methods for encapsulating BIER information based on IPv6 in IETF: BIERin6([<u>I-D.ietf-bier-bierin6</u>]) and BIERv6([<u>I-D.xie-bier-ipv6-encapsulation</u>]).

BIERin6 carries BIER information by defining a new IPv6 next header type. During the forwarding process, the source address and destination address in the header will be changed.

BIERv6 carries bier related information by defining an new type of destination options header (i.e. bier option). The source address in

the header remains unchanged but the destination address will be changed along the forwarding path.

The differences between the above two BIER encapsulation and forwarding schemes are unfavorable for the development of BIER and its derivatives. In addition, when there is error in the forward process of the multicast packet, the change of source address and destination address during transmission will increase the difficulty of fault location and traceability.

This draft proposes a BIER information transmission scheme without changing the multicast source and destination addresses in the outer IPv6 header. The relevant BIER information is encapsulated within the newly defined IPv6 Routing Header type, each intermediate BIER router will route the multicast packet based on the BitString information and its associated BIFT. The multicast source and destination address are not changed along the forwarding path.

The characteristics of such schema are helpful to the rapid fault location and traceability, and can make full use of the existing IPv6 quality assurance technologies to provide high-quality multicast service.

2. Conventions used in this document

The key words "MUST", "MUST NOT", "REQUIRED", "SHALL", "SHALL NOT", "SHOULD", "SHOULD NOT", "RECOMMENDED", "MAY", and "OPTIONAL" in this document are to be interpreted as described in [RFC2119].

3. BIER Routing Header

One new type of IPv6 Routing Header is defined according to [RFC8200]. The message format is shown in Figure 1.

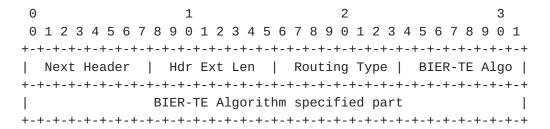


Figure 1: The format of BIER Routing Header

Where:

o Next Header (8 bits): indicating the message header type immediately after the Routing Header.

- o HDR Ext Len (8 bits): indicating the length of the Routing Header.
- o Routing Type (8 bits): TBD. Identifying the newly defined Routing Header to encode BIER information.
- o BIER-TE Algo (8 bits): indicating the BIER-TE Algorithm for RH-BIER packets. Different values of this field refer to different BIER-TE Algorithm:
 - * Value 0: reserved.
 - * Value 1: IGP
 - * Value 2: CGM2 (see [I-D.eckert-bier-cgm2-rbs])
 - * Value 3: MRH (see [<u>I-D.chen-pim-mrh6</u>])
 - * Value 4-127: Expert Reviews
 - * Value 128-255: Flexible Algorithms
- o BIER-TE Algorithm specified part (variable): the encoding of this part depends on the value of BIER-TE Algo field:
 - * Value 1: The BIER-TE Algorithm is IGP, the encoding format of this part is described in [RFC8296].
 - * Value 2: The BIER-TE Algorithm is CGM2, the encoding format of this part is described in [<u>I-D.eckert-bier-cgm2-rbs</u>].
 - * Value 3: The BIER-TE Algorithm is MRH6, the encoding format of this part is described in [I-D.chen-pim-mrh6].

4. Multicast Packet Forwarding Procedures

Based on the newly defined BIER Routing Header, the nodes support BIER Routing Header will perform the following steps to forward the multicast packets:

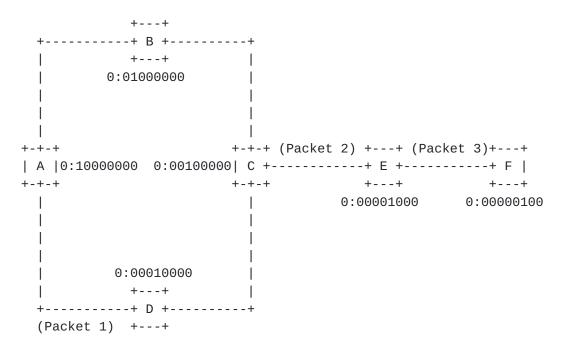
1) When a BFIR receive a multicast packet, it will find out the destination address and RD that relate to the source interface of the packet. BFIR looks up its End.MVPN mapping table to find the associated End.MVPN, and encapsulate a IPv6 Header with BIER Routing Header. The payload is user data, the source address is the IPv6 address of BFIR, and destination address is End.MVPN. BitString in BIER Routing Header indicates the BFERs that want to receives such multicast packet.

- 2) BFIR checks whether there is BIFT corresponding to the BIFT-id locally. If not, it will discard the packet; otherwise, it will check whether the direct-connected node support BIER Routing Header. If the direct-connected node supports BIER Routing Header, proceeding to step 3). If the direct-connected node doesn't support BIER Routing Header, proceeding to step 2.1).
- 2.1) BFIR Calculates the IPv6 address of next hop that support BIER Routing Header.
- 2.2) Encapsulating an outer IPv6 Header to the multicast packet. The calculated IPv6 address is used as the destination address of the outer IPv6 Header, and its own IPv6 address is used as the source address of the outer IPv6 Header. BitString will not be changed.
- 2.3) Sending the encapsulated packet to the direct-connected node, the node will perform normal IPv6 forwarding according to the outer IPv6 Header.
- 3) Performing the normal BIER forwarding process as described in [RFC8279].

For a BFR, it performs as described in <u>Section 4.2</u>.

The detail procedures for forwarding the multicast packets based on the newly defined Routing Header are described in the following sections.

4.1. All nodes in BIER domain support BIER Routing Header



	Packet 1
with BIER Routing	IPv6 Address of A
	IPv6 Multicast Destination Address
	g BIER RH(BitString = 00101100)
	Original multicast packet ++
	Packet 2
BIER	IPv6 Address of A
	IPv6 Multicast Destination Address
	g BIER RH(BitString = 00001100)
	Original multicast packet ++
	Packet 3
BIER Routing	IPv6 Address of A
	IPv6 Multicast Destination Address
	g BIER RH(BitString = 00000100)
	Original multicast packet

Figure 2: All nodes in BIER domain support BIER Routing Header

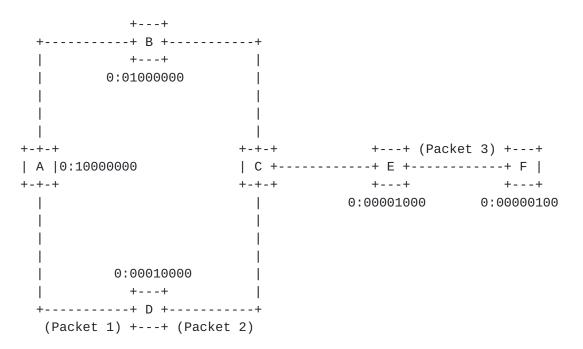
The topology is shown in Figure 2, node A-F support BIER Routing Header. The packet need to be transmitted from A to F. The changes of the Routing Header have been given in Figure 2.

- 1). Node A is BFIR, when it receives a multicast packet, it will encapsulate a IPv6 Header with BIER Routing Header to the packet.
- 2). Node A checks whether there is BIFT corresponding to the BIFT-id locally. If not, discarding the packet; otherwise, forwarding the packet according to the BIFT related to the BIFT-id.
- 3). Node D-E repeat the step 2).

4). Node F looks up the associated table and submits the packet to the new multicast downstreams.

During the forwarding procedures, the source & destination address in IPv6 header are not changed, only the BitString in BIER Routing Header is updated.

4.2. Some nodes in BIER domain do not support BIER Routing Header



	Packet 1
IPv6 Header	IPv6 Address of A
with BTFR	IPv6 Multicast Destination Address
Routing	g BIER RH(BitString = 00001100) +
neader	Original multicast packet
	Packet 2

	. 6.5.1.55
	++
0uter	Source IP Address = D
IPv6	++
Header	Destination IP Address = E
	++
Inner	IPv6 Address of A
IPv6	++

Wang, et al. Expires September 22, 2022 [Page 7]

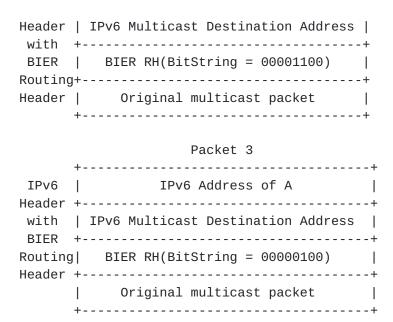


Figure 3: Some nodes in BIER domain do not support BIER Routing Header

The topology is shown in Figure 3, all nodes expect node C support BIER Routing Header. The packet need to be transmitted from A to F. The change of the Header has been given in the Figure 3.

- 1). After receiving a multicast packet, node A encapsulates a IPv6 Header with BIER Routing Header to it, and forwards the packet to node D according to the BIFT.
- 2). Node D calculates the IPv6 address of next hop node(Node E) that supports BIER Routing Header, and encapsulates an outer IPv6 Header to the packet. The source IPv6 address is the IPv6 address of itself, and the destination IPv6 address is the IPv6 address of node E. Then, sending the packet to node C.
- 3). Node C performs normal IPv6 forwarding according to the outer IPv6 header and sends the packet to node E.
- 4). Node E decapsulates the outer IPv6 header and forwards the packet according to the BIFT to node F.
- 5). Node F looks up the associated table and submits the packet to the new multicast downstreams.

In the forwarding procedures, the source address and destination address in the Inner IPv6 Header are not changed, only the BitString in BIER Routing Header is updated.

5. Security Considerations

TBD

6. IANA Considerations

This document defines a new type of IPv6 Routing Header - BIER Routing Header. The code point is from the "Internet Protocol Version 6 (IPv6) Parameters - Routing Types". It is recommended to set the code point of BIER Routing Header to 7.

7. References

7.1. Normative References

- [RFC2119] Bradner, S., "Key words for use in RFCs to Indicate
 Requirement Levels", BCP 14, RFC 2119,
 DOI 10.17487/RFC2119, March 1997,
 https://www.rfc-editor.org/info/rfc2119.

7.2. Informative References

[I-D.chen-pim-mrh6]

Chen, H., McBride, M., Fan, Y., Li, Z., Geng, X., Toy, M., Mishra, G. S., Liu, Y., Wang, A., Liu, L., and X. Liu, "Multicast using Multicast Routing Header", draft-chen-pim-mrh6-01 (work in progress), March 2022.

[I-D.eckert-bier-cgm2-rbs]

Eckert, T. and B. (. Xu, "Carrier Grade Minimalist Multicast (CGM2) using Bit Index Explicit Replication (BIER) with Recursive BitString Structure (RBS) Addresses", draft-eckert-bier-cgm2-rbs-01 (work in progress), February 2022.

[I-D.ietf-bier-bierin6]

Zhang, Z., Zhang, Z., Wijnands, I., Mishra, M., Bidgoli, H., and G. Mishra, "Supporting BIER in IPv6 Networks (BIERin6)", draft-ietf-bier-bierin6-04 (work in progress), March 2022.

[I-D.xie-bier-ipv6-encapsulation]

Xie, J., Geng, L., McBride, M., Asati, R., Dhanaraj, S., Zhu, Y., Qin, Z., Shin, M., Mishra, G., and X. Geng, "Encapsulation for BIER in Non-MPLS IPv6 Networks", draft-xie-bier-ipv6-encapsulation-10 (work in progress), February 2021.

Authors' Addresses

Wei Wang China Telecom Beiqijia Town, Changping District Beijing, Beijing 102209 China

Email: weiwang94@foxmail.com

Aijun Wang China Telecom Beiqijia Town, Changping District Beijing, Beijing 102209 China

Email: wangaj3@chinatelecom.cn

Huaimo Chen Futurewei Beiqijia Town, Changping District Boston, MA USA

Email: Huaimo.chen@futurewei.com

Gyan S. Mishra
Verizon Inc.
13101 Columbia Pike
Silver Spring MD 20904
United States of America

Phone: 301 502-1347

Email: gyan.s.mishra@verizon.com

Bing (Robin) Xu Huawei Technologies (2012Lab) Huawei Building, No.156 Beiqing Rd. Beijing, Beijing 100095 China

Email: bing.xu@huawei.com