YANG Data Model for SD-WAN VPN service model delivery

draft-sun-opsawg-sdwan-service-model-01

Qiong Sun China Telecom

Bo Wu (presenter) Qin Wu Huawei Technologies

OPSAWG IETF 103 Bangkok Nov 03 - 09, 2018

Status Update from IETF 102

- This draft defines a SD-WAN VPN service model
 - Deliver SD-WAN VPN services by provisioning the CE devices on behalf of the customer.
 - Provide secure connectivity over multiple WAN access and management simplification.
- Presented in IETF 102 Montreal and proposed by China telecom based on their deployment experience, got a few feedback from opsawg community
 - Agreed it was a good starting point and had synergy with ONUG.
- A dedicate slot in rtgwg session in IETF 102 for SD-WAN
 - ONUG Open SDWAN Exchange API progress was updated (Steve Wood), and service model requirements was proposed
- Changes since previous version
 - Reference Update
 - Model re-structure and security and QoS policy reclassification
 - Change segment network into subVPN

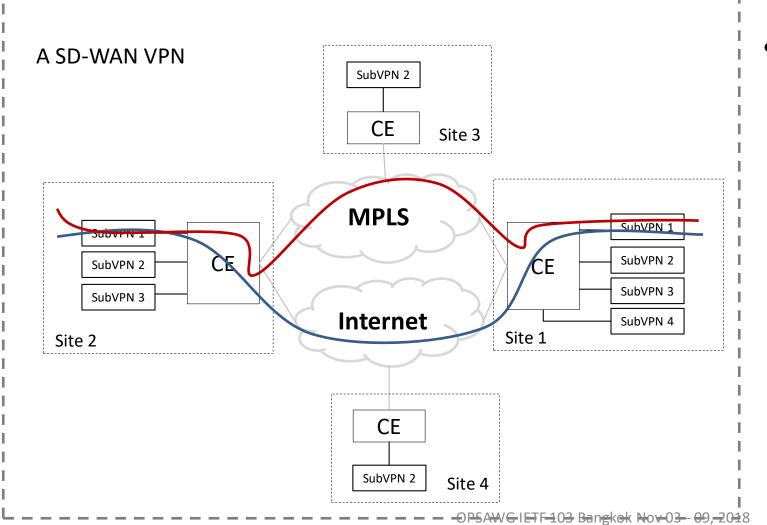
Motivation

- Functionality of **CE-based VPN** described in RFC 4110(Provider provisioned VPN Framework) provides foundation for SD-WAN technology
 - CE based VPN term (RFC4026)
 - CE based Model(RFC4110)
- SD-WAN has more functionality than CE-based VPN:
 - SR for SD-WAN: draft-dukes-spring-sr-for-sdwan
 - CE of SD-WAN could be attached to Internet or MPLS network
 - CE can make L3-L7 flow classification and steer the flow of different SLA to different path.
 - Secure L3VPN: draft-rosen-bess-secure-l3vpn specifies a C-PE term, that CE can offer fine granularity virtual network separation, with BGP as control plane to advertise virtual network routing.
 - controller based IPSEC VPN : Compared to conventional peer to peer model, controller based IPSEC VPN approaches are in study
 - draft-ietf-i2nsf-sdn-ipsec-flow-protection-02, Netconf central management
 - draft-carrel-ipsecme-controller-ike, BGP or Netconf both could be candidate controller

Proposal

- Based on CE-based VPN
 - Document common requirements and functionalities applicable to various SD-WAN use case defined in various IETF drafts.
 - With Additional functionality of CE-based VPN described in RFC 4110(Provider provisioned VPN Framework)
 - Hybrid WAN connection
 - Different SLA path steering
 - Multi-tenant separation inside a VPN
 - Allow common and unified management and configuration with various different underlying technology in control plane and forwarding plane

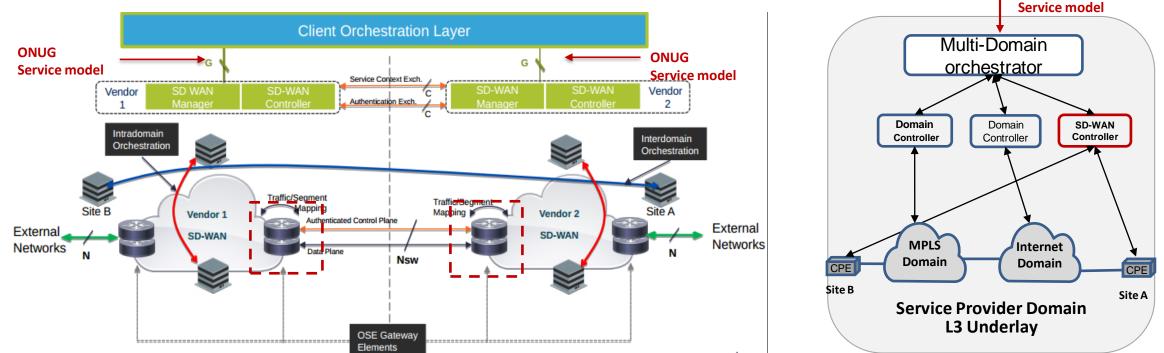
SD-WAN VPN Service overview



- A SD-WAN VPN includes
 - Two or more sites
 - Each site has one or more CE devices
 - Each device could connect to MPLS or Internet(SR-for-SD-WAN)
 - One ore more SubVPN
 - Each SubVPN has its own topology and policy(secure-L3VPN)
 - L3-L7 flow classification(SR-for-SDWAN)
 - Multi SLA path steering classification(SR-for-SDWAN)

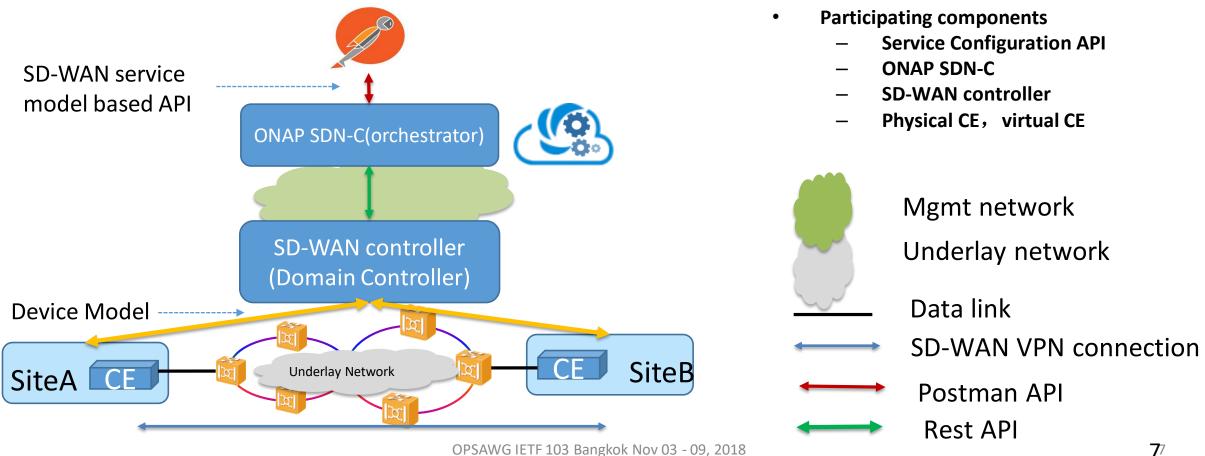
Difference with ONUG service model

- ONUG service model(ONUG OSE API Interworking progress) is used for service interworking between SD-WAN vendor domains inside a enterprise network :
 - OSE Gateway Service API for reachability : Gateway Service creation, interface configuration, segmentation instance creation, cross-connect
 - OSE Path Management Service API: Flow classification, SLA definition, Preferred path selection
- The SD-WAN service model is used to define connectivity service and support multiple domain service orchestration (similar to L3SM) in a service provider network, which could provide abstraction of path management service and reachability service.
 - SD-WAN VPN management: site configuration, subVPN configuration and application aware path selection policy



ONAP SD-WAN VPN service automation@ IETF 103 hackathon

Verify SD-WAN service YANG to create a SD-WAN VPN service



Next steps

• The authors appreciate thoughts, feedback, and text on the content of the documents.

Backup slides

Model Design

- An abstraction of Service requirements to set up the service, no specific detail regarding protocol and element detailed configuration
- SD-WAN VPN model takes same path as L2SM and adopt a similar model structure as L3SM, but add two major components:
 - Site: extended with multiple transport network links
 - subVPN network: Customer could have multiple virtual network which are not allowed to communicate with each other
 - Policies: Policy could be applied per subVPN in application or flow granularity

