DetNet DetNet Flow Information Model

draft-ietf-detnet-flow-information-model-04

János Farkas, Balázs Varga, Rodney Cummings, Jiang Yuanlong

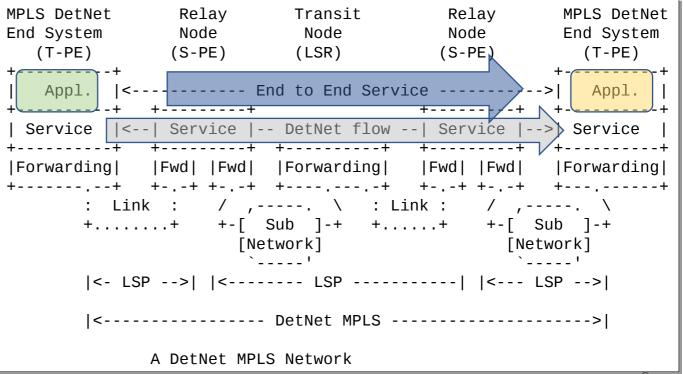
<u>janos.farkas@ericsson.com</u>, <u>balazs.a.varga@ericsson.com</u>, <u>rodney.cummings@ni.com</u>, <u>jiangyuanlong@huawei.com</u>,

DetNet WG

Montreal, 24th July, 2019

Agenda

- Model related reminders
- MAJOR update in the draft
- Next steps



Information/Data models for DetNet

Service / Flow / Configuration



- DetNet: three models are distinguished:
 - Flow information model:

Flow Information Model

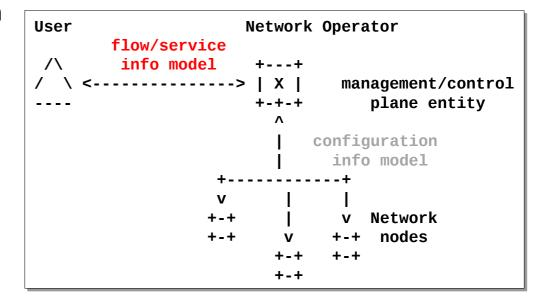
describes characteristics of data flows. It includes in detail all relevant aspects of a flow that are needed to support the flow properly by the network between the source and the destination(s).

Customer Service Model • Service information model:

describes characteristics of services being provided for data flows over a network. It can be treated as a network operator independent information model.

Network Element YANG Modules

Configuration data model:
 describes in detail the settings required on network nodes to serve a data flow properly.



Terminology Flows and Reference points




Figure 1: DetNet Service Examples as per Data Plane Framework

Based on architecture draft:

App-flow:

- The payload (data) carried over a DetNet service.
- **DetNet flow:** App-flow + DetNet encaps.
 - A DetNet flow is a sequence of packets which conform uniquely to a flow identifier, and to which the DetNet service is to be provided. It includes any DetNet headers added to support the DetNet service and forwarding sublayers.

Note: In some scenarios App-flow and DetNet flow look similar on the wire (e.g., IP App-flow over a DetNet IP network).

Note: DetNet flow can be treated as an application level flow (App-flow) e.g., at DetNet flow aggregation or in a sub-network that interconnects DetNet nodes.

New terms:

• Source:

 Reference point for an App-flow, where the flow starts.

• Destination:

 Reference point for an App-flow, where the flow terminates.

• DN Ingress

Reference point for DetNet flow, where it starts.
 Networking technology specific encapsulation may be added here to the served App-flow(s).

• DN Egress:

Reference point for DetNet flow, where it terminates.
 Networking technology specific encapsulation may be removed here from the served App-flow(s).

Information Elements of the Models 3 groups defined

App-flow related parameters:

• they describe the App-flow characteristics (e.g., identification, encapsulation, traffic specification, endpoints, status, etc.) and the App-flow requirements (e.g., delay, loss, etc.).

DetNet flow related parameters:

• they describe the DetNet flow characteristics (e.g., identification, format, traffic specification, endpoints, rank, etc.).

DetNet service related parameters:

 they describe the expected service characteristics (e.g., delivery type, connectivity, delay/loss, status, rank, etc.).

Structure of the Attributes App-flow, DetNet flow and DetNet service

draft-ietf-detnet-flow-information-model

App-flow

Characteristics

- FlowID: unique (manag.) ID
- FlowType: Eth, MPLS, IP
- DataFlowSpecification: src/dst-addr, label, VLAN, etc.
- TrafficSpecification: interval, pckt-size, max-packet
- FlowEndPoints: Src, Dst(s)
- FlowRank
- FlowStatus

Requirements

- FlowRequirements:
 MinBW, PD, PDV, Loss, etc.
- FlowBiDir

Service Requirements similar to e.g., 802.1Qcc Attributes like UserToNetworkRequirements

DetNet flow

Characteristics

- DnFlowID: unique (manag.) ID
- DnPayloadType: Eth, MPLS, IP
- DnFlowFormat: MPLS, IP
- DnFlowSpecification:
 - Label, 6-tuple
- DnTrafficSpecification interval, pckt-size, max-packet
- DnFlowEndPoints: Ingress, Egress(s)
- DnFlowRank
- DnFlowStatus

Requirements

DnFlowRequirements:

MinBW, MaxLatency, MaxLatencyVariation, MaxLoss, MaxConsecutiveLossTolerance, MaxMisordering

DnFlowBiDir

DN Service

- DnServiceID: unique (manag.) ID
- DnServiceDeliveryType: Eth, MPLS, IP
- DnServiceConnectivity: p2p, p2mp
- DnServiceRank
- DnServiceDeliveryProfile:

MaxBW, MaxLatency, MaxLatencyVariation, MaxLoss, MaxConsecutiveLossTolerance, MaxMisordering

- DnServiceBiDir
- DnServiceStatus

24/07/2019 6

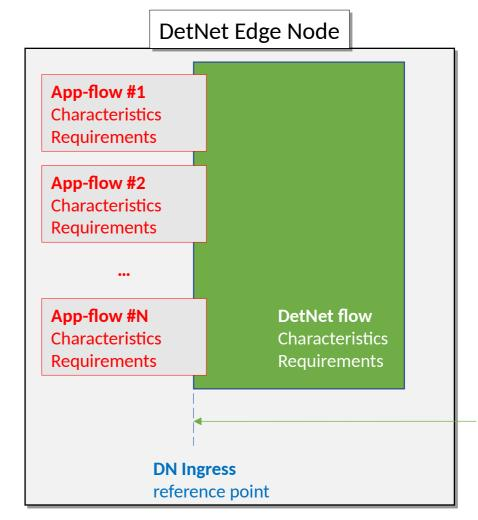
App-flow(s) to DetNet Flow Mapping N:1 mapping

- A DetNet flow contains
 - one or more App-flows (N:1 mapping).
 - During DetNet aggregation the aggregated DetNet flows are treated as App-flows and the aggregate is a DetNet flow.

Note: App-flow specific reference points are the Source and the Destination. Similarly, DetNet flow specific reference points are the DN Ingress and the DN Egress. These reference points may coexist in the same node (e.g., in a DetNet IP end system).

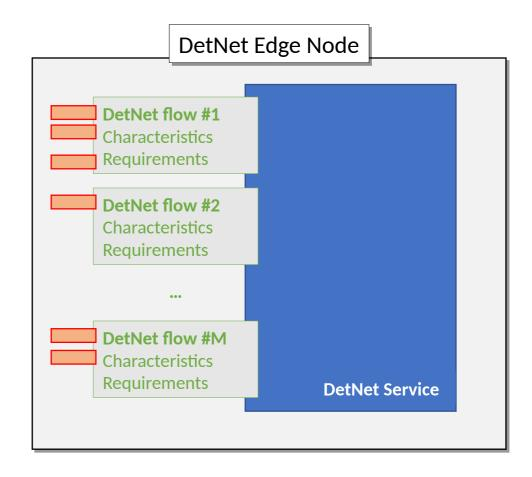
DN Ingress and DN Egress reference points are intermediate reference.

DN Ingress and DN Egress reference points are intermediate reference points for a served App-flow.



DetNet flow(s) to DetNet Service Mapping M:1 mapping

- A DetNet service supports
 - one or more DetNet flows (M:1 mapping).



Next Steps

- Collecting feedbacks
- Any missing attributes?

Thanks ...