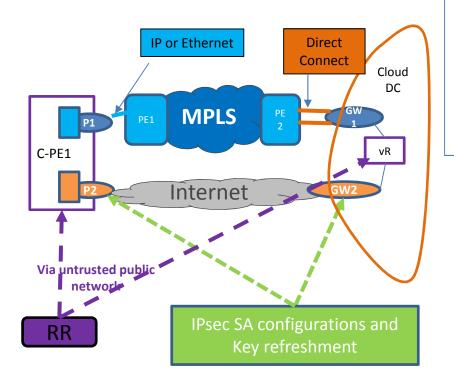
# draft-dunbar-idr-sdwan-port-safi-03

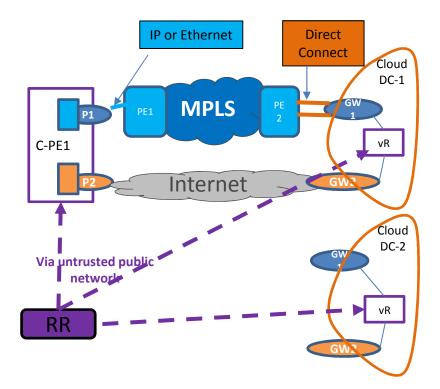
Linda Dunbar Sue Hares IETF 105 July 2019

### **Key Characteristics of Hybrid SDWAN: Multi-players**



- Multiple parties: Enterprises, VPN providers and Cloud Providers
- Multiple paths with different performance & authentication parameters.
- the connections between BGP RR & CPEs are over public network, therefore requires TLS, DTLS, or IPsec.

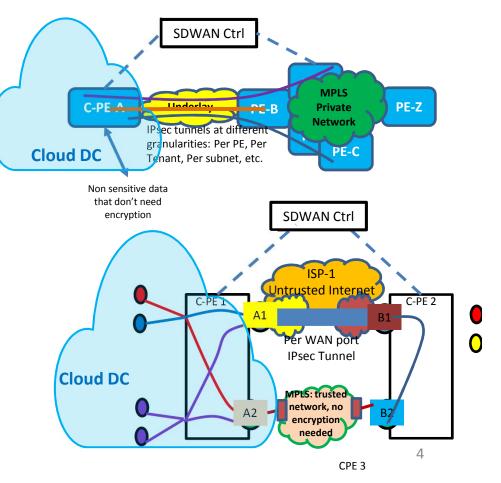
# Application components can be available from multiple Cloud DCs.



## **SD-WAN Scenarios**

#### • Homogeneous SD-WAN:

- edge encrypting all sensitive traffic to other edge nodes, regardless if the underlay is private or public.
- SD-WAN over Hybrid Networks
  - Traffic over Private VPN networks (e.g. MPLS) can go natively without encryption to achieve better performance, and
  - traffic over internet are carried by IPsec tunnels.
  - User specified policy governs a flow
- Already in practice in Networks



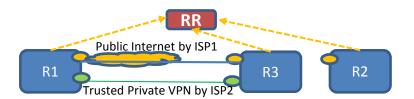
# **Security Sequence SDWAN Control Plane**

#### **Controller- Device Exchange**

- Device (Router R1) sends routes to Controller (BGP RR) [Tunnel-Encap]
- Controller (RR) advertise tunnels for clients routes via Secure link (R1)
- The WAN ports properties are registered to Controller, and controller propagates.
- SDWAN edges pairwise secure channel requires Controller managed re-key schedule and distribution
- IPsec SA management independent from the attached client routes. i.e. IPsec parameters negotiation, public key exchange, and re-key schemes detached from client routes.



Controller manages the authorized recipients

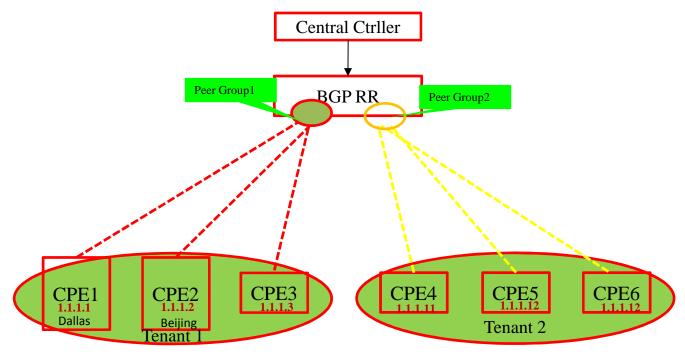


All SDWAN nodes advertise their WAN port properties to Controller

# Sequence similar to I2NSF Controller

## **SDWAN Ports scoped Advertisement**

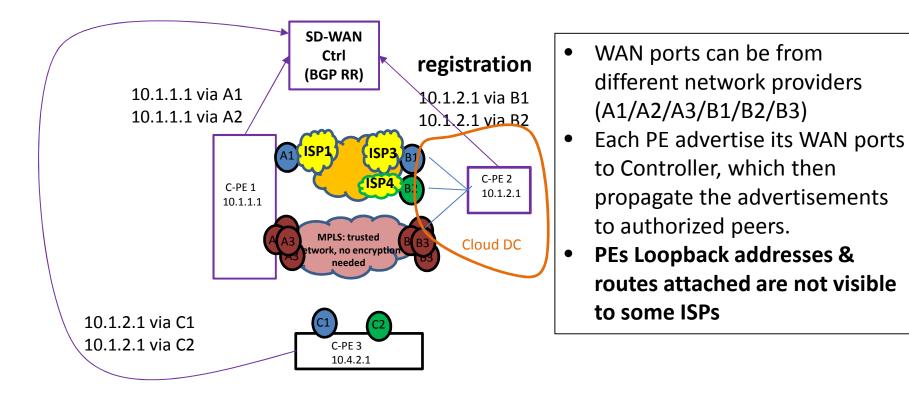
• Tenant Separation Method :



# **BACKUP SLIDES**

### **WAN Ports Registration**

SD-WAN node's private address and WAN Ports/Addresses registration.



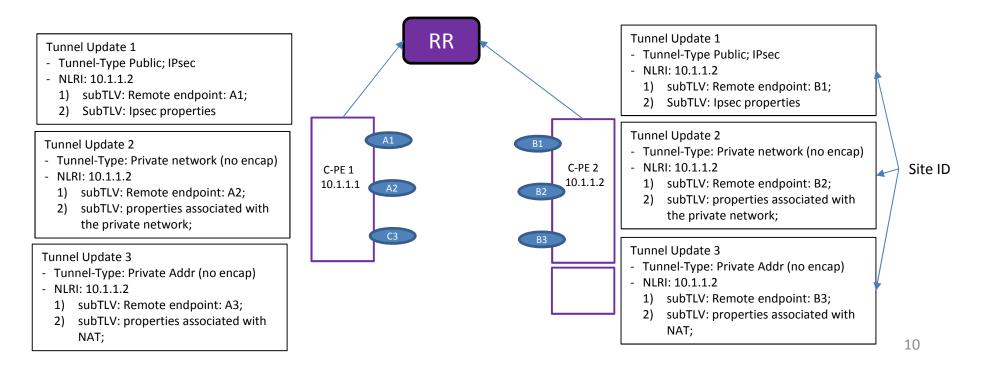
A1/A2/A3/B1/B2/B3 are logical address that can be applied to a set of ports

### Why BGP as Control Plane for SDWAN WAN Ports Registration

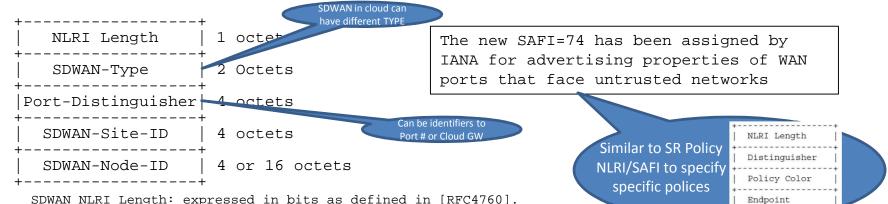
- Compelling reasons of using BGP:
  - BGP already widely deployed as sole protocol (see RFC 7938)
  - Robust and simple implementation
  - Wide acceptance minimal learning
  - Reliable transport
  - Guaranteed in-order delivery
  - Incremental updates
  - No flooding and selective filtering
  - RR already has the capability to apply policies to communications among peers.
- Alternative: NHRP, DSVPN/DMVPN
  - In addition to more proposal changes needed, it doesn't scale well
- Prior extension of BGP for non client routes reachability:
  - Flowspec, BGP LS, Segment routing policies, etc

# Multiple ways to skin the cat...

#### Extending Tunnel-Encap with SAFI as IP to achieve WAN port registration?

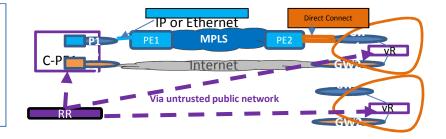


#### **Tunnel-Encap with SDWAN NLRI for SDWAN WAN Ports Prosperities & Policies**



- SDWAN NLRI Length: expressed in bits as defined in [RFC4760].
- SDWAN-Type: to define the encoding of the rest of the SDWAN NLRI.
- Port Distinguisher: SDWAN node Port identifier.
- SDWAN-Site-ID: used to identify a common property shared by a set of SDWAN nodes.
- SDWAN Node ID: the SDWAN node identifier, (e.g. system ID or the loopback address (IPv4 or IPv6)).

Advantage of new NLRI: to represent different address space: SDWAN WAN port, which can be port number & not IP address **Disadvantage of new NLRI**: intermediate Routers can drop the UPDATE due to not recognizing the new NLRI. Not applicable to SDWAN overlay, as the UPDATE to RR is simple IP forwarding, not terminated by any routers/switches in between



11

### **Extended Port Property**

0 1 2 3 4 5 6 7 8 9 0 1 2 3 4 5 6 7 8 9 0 1 2 3 4 5 6 7 8 9 0 1 2 3 4 5 6 7 8 9 0 1
EncapExt Type   EncapExt subTLV Length   I   O   R   R   R   R   R   R   R   R   R
NAT Type Encap-Type Trans networkID RD ID
+-
Local IP Address
32-bits for IPv4, 128-bits for Ipv6
~~~~~~
+-+-+-+-+-+-+-+-+-+-+-+-+-+-+-+-+-+-+-+-
Local Port
+-+-+-+-+-+-+-+-+-+-+-+-+-+-+-+-+-+-+-+-
Public IP
32-bits for IPv4, 128-bits for Ipv6
~~~~~~
+-
Public Port
+-

#### Flags:

-I bit (CPE port address or Inner address scheme) If =0  $\rightarrow$  inner addr is IPv4. If =1  $\rightarrow$  inner address is IPv6. -O bit (Outer address scheme): If =0  $\rightarrow$  the public (outer) address is IPv4. If =1  $\rightarrow$  the public (outer) address is IPv6. -R bits: reserved for future use. Must be set to 0 now. **NAT Type:** without NAT; 1:1 static NAT; Full Cone; Restricted Cone; Port Restricted Cone; Symmetric; or Unknown (i.e. no response from the STUN server).

**Encap Type**: the supported encap types for the port facing public network, such as IPsec+GRE, IPsec+VxLAN, IPsec without GRE, GRE (when packets don't need encryption)

Transport Network ID: Central Controller assign a global unique ID to each transport network ;

**RD ID:** Routing Domain ID , Need to be global unique.

Local IP: The local (or private) IP address of the port;

Local Port: used by Remote SDWAN node for establishing IPsec to this specific port.

Public IP: The IP address after the NAT. If NAT is not used, this field is set to NULL.

Public Port: The Port after the NAT. If NAT is not used, this field is set to NULL.