BGP-LS Extensions for Advertising Path MTU draft-zhu-idr-bgp-ls-path-mtu-03

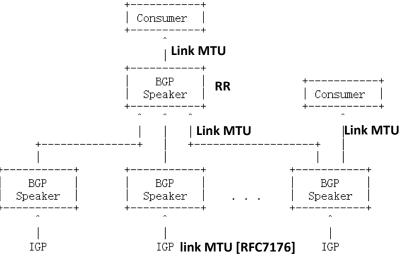
Yongqing Zhu China Telecom Zhibo Hu Shuping Peng Huawei Technologies Robbins Mwehaire MTN Uganda Ltd.

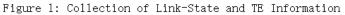
Motivation

- In traditional MPLS, the Path MTU can be signaled via signaling protocols like RSVP-TE[3209] and LDP[RFC3988].
- However, there is no additional signaling to establish Segment Routing(SR) paths, so the SR tunnel cannot currently support the negotiation mechanism of the Path MTU.
 - SR information is reported by BGP-LS, and the SDN can calculate the SR Paths based on this info.
- When SIDs (Label or IPv6 address) are pushed in a packet, the packet will be dropped (in IPv6) or fragmented in forwarding since the packet size may exceed the Path MTU.
- From Operator:
 - When using leased line over multi-domains, MTU should be learned to avoid dropping packets.
- This draft is to specify the extensions to BGP Link State (BGP-LS) to carry link MTU messages.

Deployment Scenario

- RFC7752 specifies the collection of link-state and TE information and its distribution to consumers.
 - Concretely, a router maintains one or more databases for storing link-state information about nodes and links in any given area.
 - The router's BGP process can retrieve topology from these LSDBs and distribute it to a consumer, either directly or via a peer BGP speaker (typically a dedicated Route Reflector).
- The link MTU information is acquired through the process of collecting link state and TE information by BGP-LS.
- RFC7176 specifies the IS-IS mechanism and extensions for link MTU Sub-TLV.





Sub-TLV for link MTU

- [RFC7752] defines the TLVs that map link-state information to BGP-LS NLRI and the BGP-LS attribute.
- In this document, a new sub-TLV for **link MTU** is added to the Link Attribute TLV.

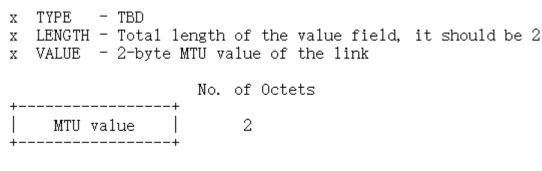


Figure 2. Sub-TLV Format for MTU

• Whenever there is a change in MTU value represented by Link Attribute TLV, BGP-LS should re-originate the respective TLV with the new MTU value. Then, the controller can calculate the Path MTU.

Changes

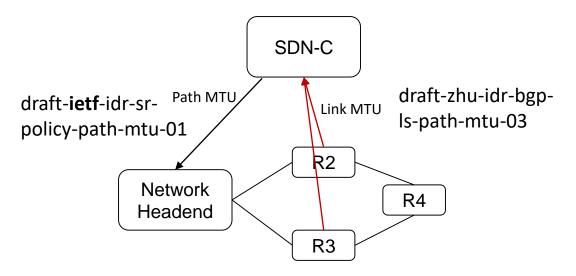
•

- Be more specific on the IGP/IS-IS extensions for link MTU.
 - "As for how IGP collects link MTU information and stores it in LSDB, which is beyond the scope of this article." is changed to
 - "[RFC7176] specifies the IS-IS mechanism and extensions for link MTU Sub-TLV."

Next Step

•

- draft-ietf-idr-sr-policy-path-mtu-01 has been progressed and become a WG draft.
 - It defines extensions to BGP to distribute **path MTU** information within SR policies.
- draft-zhu-idr-bgp-ls-path-mtu-03 would need to be progressed as well.
 - It specifies the extensions to BGP-LS to carry **link MTU** messages.
- We would like to call for adoption for this draft.



Thank you for your attention!