# Clouding up the Internet: how centralized is DNS traffic becoming?

Giovane C. M. Moura (1), **Sebastian Castro (2)**, Wes Hardaker (3), Maarten Wullink (1) and Cristian Hesselman (1,4)

#### **IRTF MAPRG - IETF 109**

2020-11-16

Virtual Conference

1: SIDN Labs 2: InternetNZ 3: USC/ISI 4: University of Twente SIDN LABS internetnz : USCViterbi School of Engineering OF TWENTE.

### Internet centralization concerns: US DOJ

The New York Times

### Justice Department Opens Antitrust Review of Big Tech Companies



Source: https://www.nytimes.com/2019/07/23/technology/justice-department-tech-antitrust.html

### Centralization poses various risks

- Creates a single point of failure
- Privacy
- · Market consolidation

#### The New York Times

#### Hackers Used New Weapons to Disrupt Major Websites Across U.S.



#### DYN DNS 2016 Attack

source: https://www.nytimes.com/2016/10/22/
business/internet-problems-attack.html

### Can we measure Internet Centralization?

Easier said than done.

Measure it in terms of ?

- Users?
- Traffic?
- Networking infrastructure?
- Computing infrastructure?
- Market ?

• ...

Our approach:

- We focus on DNS traffic
- But **NOT** on *user* traffic
- We focus on traffic from resolvers to authoritative servers



### Can we measure Internet Centralization?

Easier said than done.

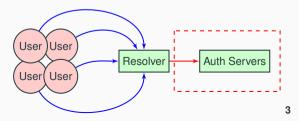
Measure it in terms of ?

- Users?
- Traffic?
- Networking infrastructure?
- Computing infrastructure?
- Market ?

• ...

Our approach:

- We focus on DNS traffic
- But NOT on user traffic
- We focus on traffic from resolvers to authoritative servers



#### The Netherlands (.nl)



17.1M inhabitants 6M domain names (.nl) Continent: Europe Official language: Dutch

#### New Zealand (.nz)



4.8 M inhabitants 700k domain names (.nz) Continent: Oceania Official languages: English, Maori

#### **B-Root**



World 7.8 Billion inhabitants 1588 TLDs Continents: 7 Language: \*

#### From 5 Cloud/Content Providers

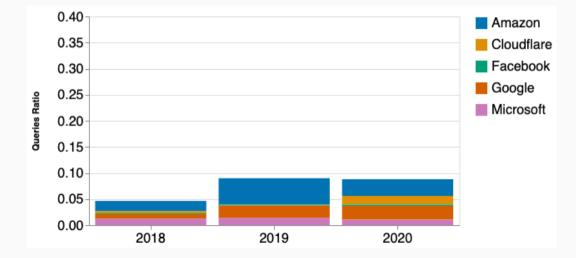
Company	ASes	Public DNS?
Google	15169	Yes
Amazon	7224, 8987, 9059, 14168, 16509	No
Microsoft	3598,6584, 8068–8075, 12076, 23468	No
Facebook	32934	No
Cloudflare	13335	Yes

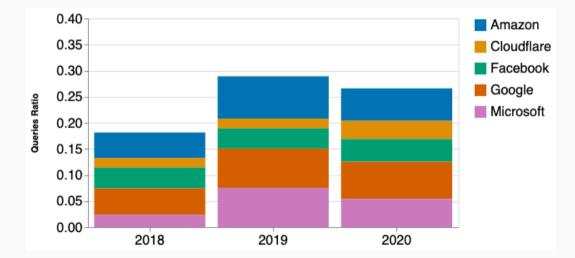


### So, what did we find?

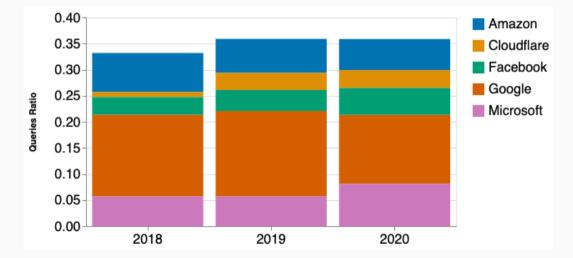


### Traffic to b.root-servers.net





Traffic to .nl



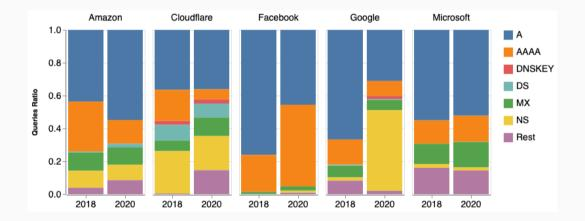
### **IPv4 vs IPv6 Adoption**

- Roughly 50/50%: Google, Cloudflare
- More IPv6: Facebook (2019 onwards)
- Very little IPv6: Microsoft, Amazon

		.nl		.nz	
	Year	IPv4	IPv6	IPv4	IPv6
Google	2018	0.66	0.34	0.61	0.39
	2019	0.49	0.51	0.54	0.46
	2020	0.52	0.48	054	0.46
Amazon	2018	1	0	1	0
	2019	0.98	0.02	0.97	0.03
	2020	0.97	0.03	0.96	0.04
Microsoft	2018	1	0	1	0
	2019	1	0	1	0
	2020	1	0	1	0
Facebook	2018	0.52	0.48	0.51	0.49
	2019	0.24	0.76	0.19	0.81
	2020	0.24	0.76	0.17	0.83
Cloudflare	2018	0.54	0.46	0.54	0.46
	2019	0.57	0.43	0.56	0.44
	2020	0.51	0.49	0.49	0.51

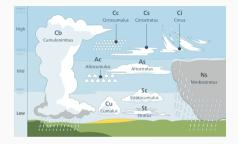
#### IPv4 and IPv6 queries proportion

## Traffic by query type to .nl



### Our measurements revealed:

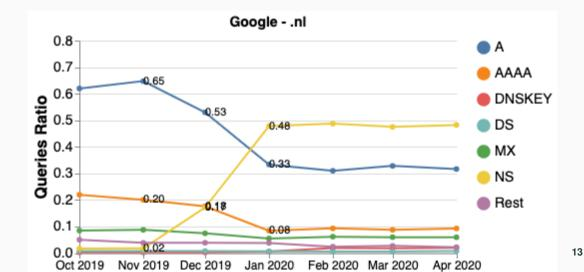
- Traffic levels differ per cloud provider
  - "Junk" queries vary by provider and year
- · Query types sent vary significantly
  - By cloud provider
  - · From year to year
- · Key technology deployment variations
  - DNSSEC
  - · IPv4 vs IPv6 usage
  - UDP vs TCP
  - Q-Name minimization
- Pros and Cons of centralization:
  - · Rapid upgrades and rapid failures



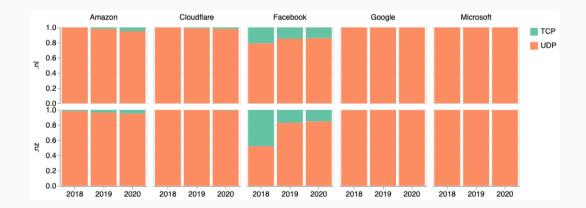
### Real-world cloud types

Paper (IMC2020): Download it here IMC 2020 Video Presentation: Available here

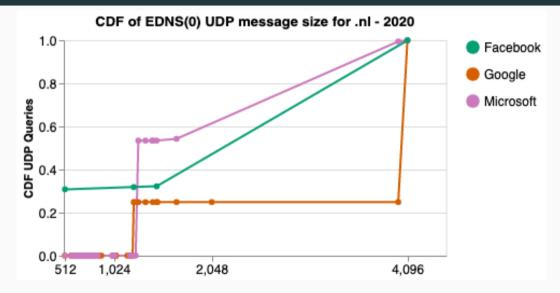
### Backup: Q-name minimization observations



### Backup: TCP vs UDP



### Backup: CDF on EDNS message size



### Backup: IPv4 vs IPv6

