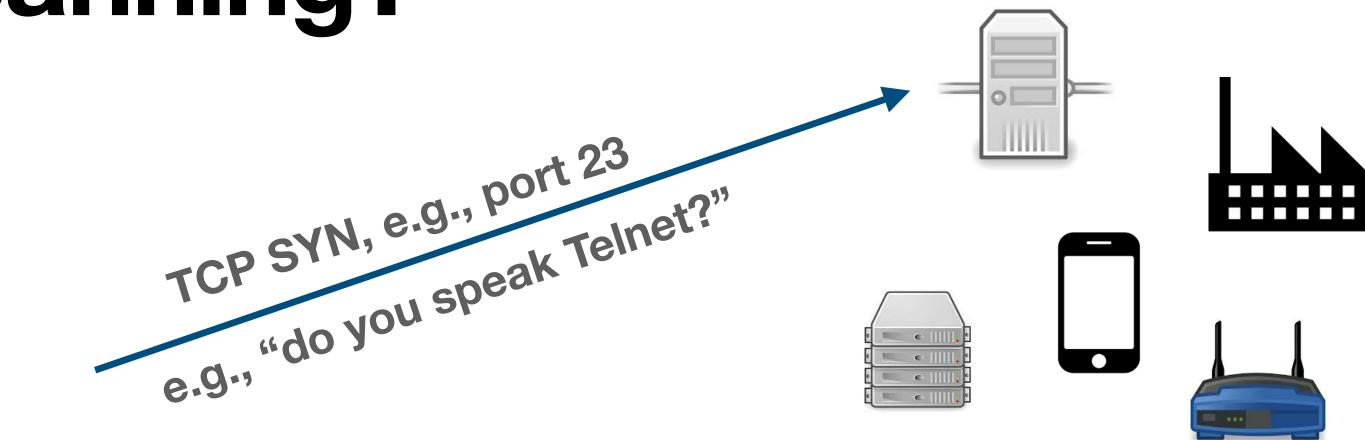
Illuminating Large-Scale IPv6 Scanning in the Internet

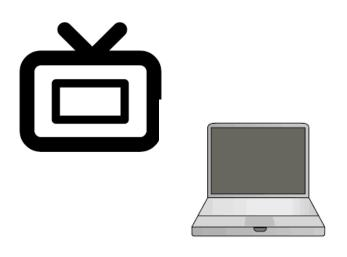
Philipp Richter, Oliver Gasser, and Arthur Berger

IETF-115 MAPRG

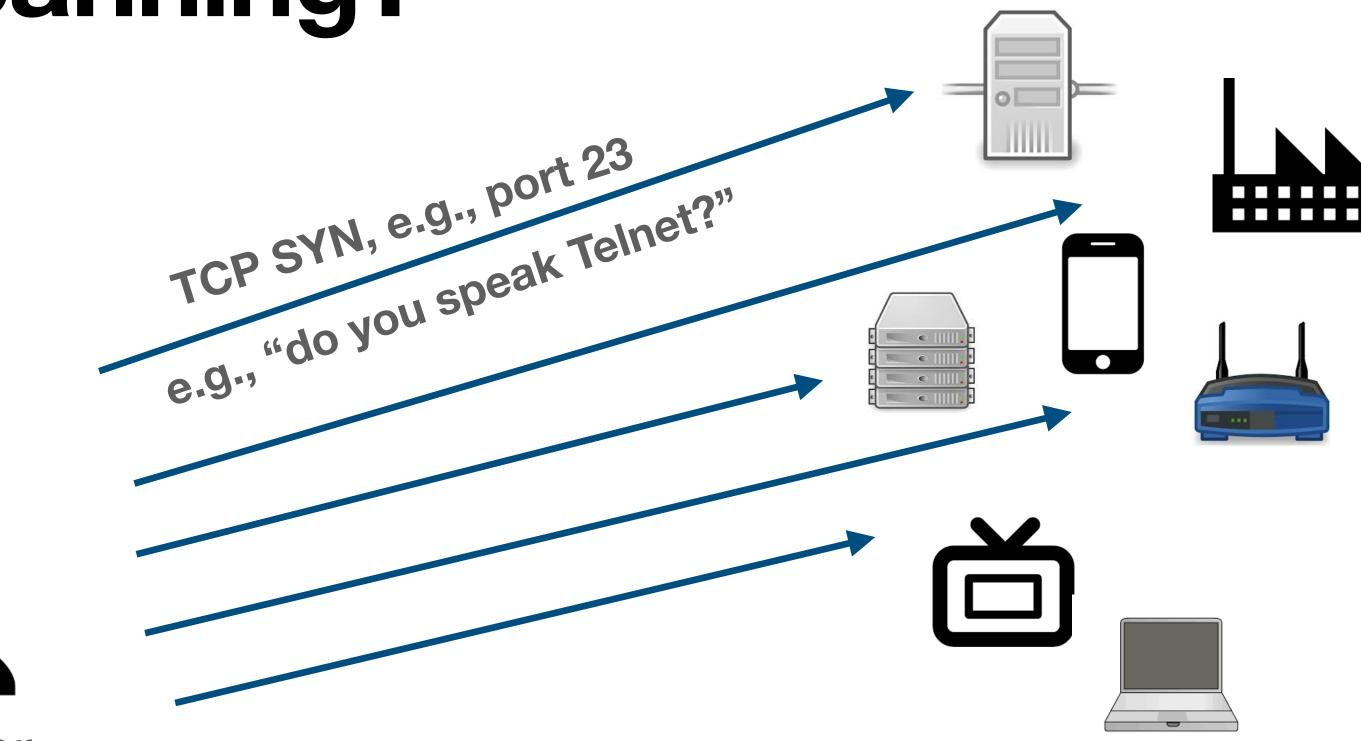







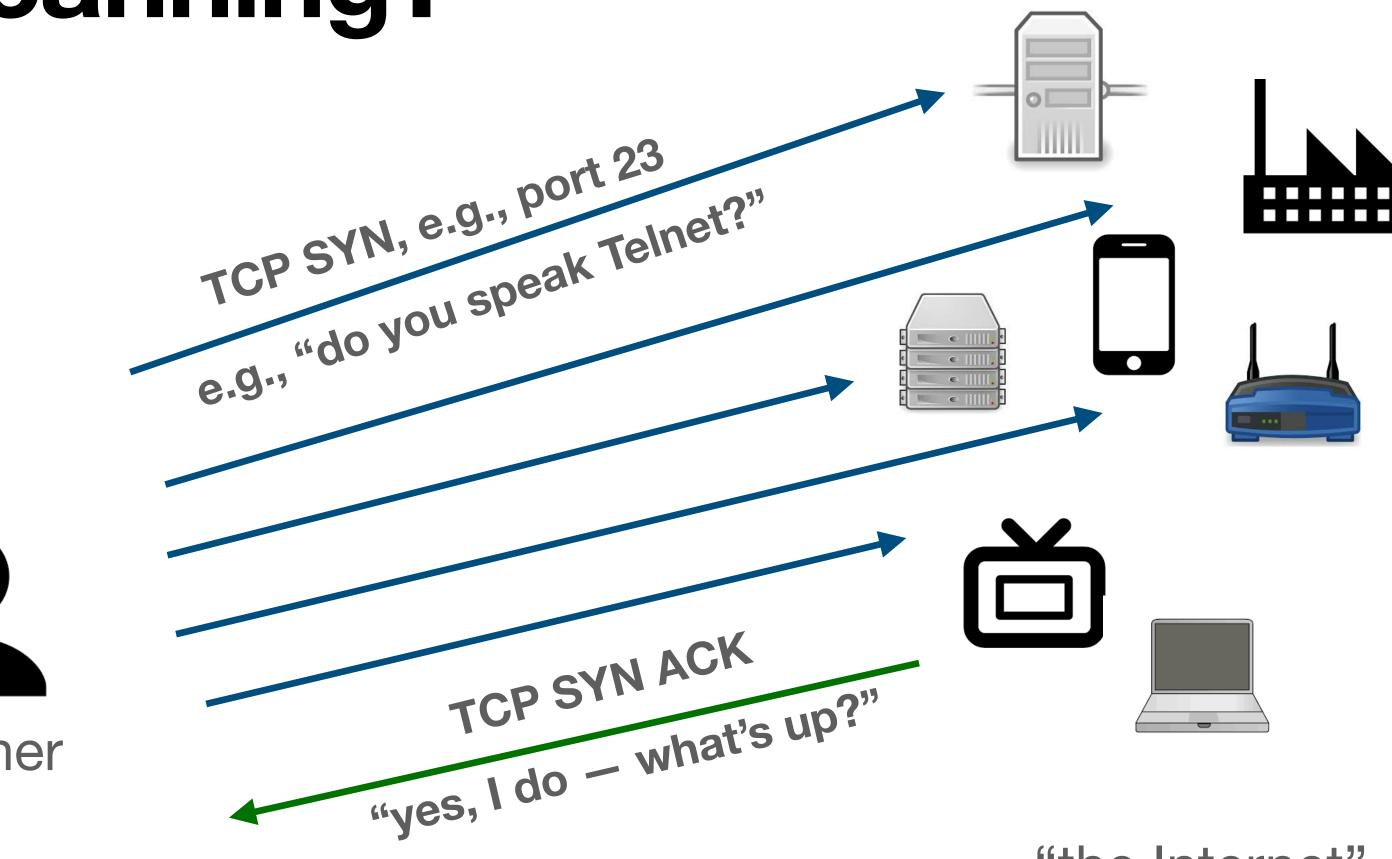


"the Internet"






"the Internet"



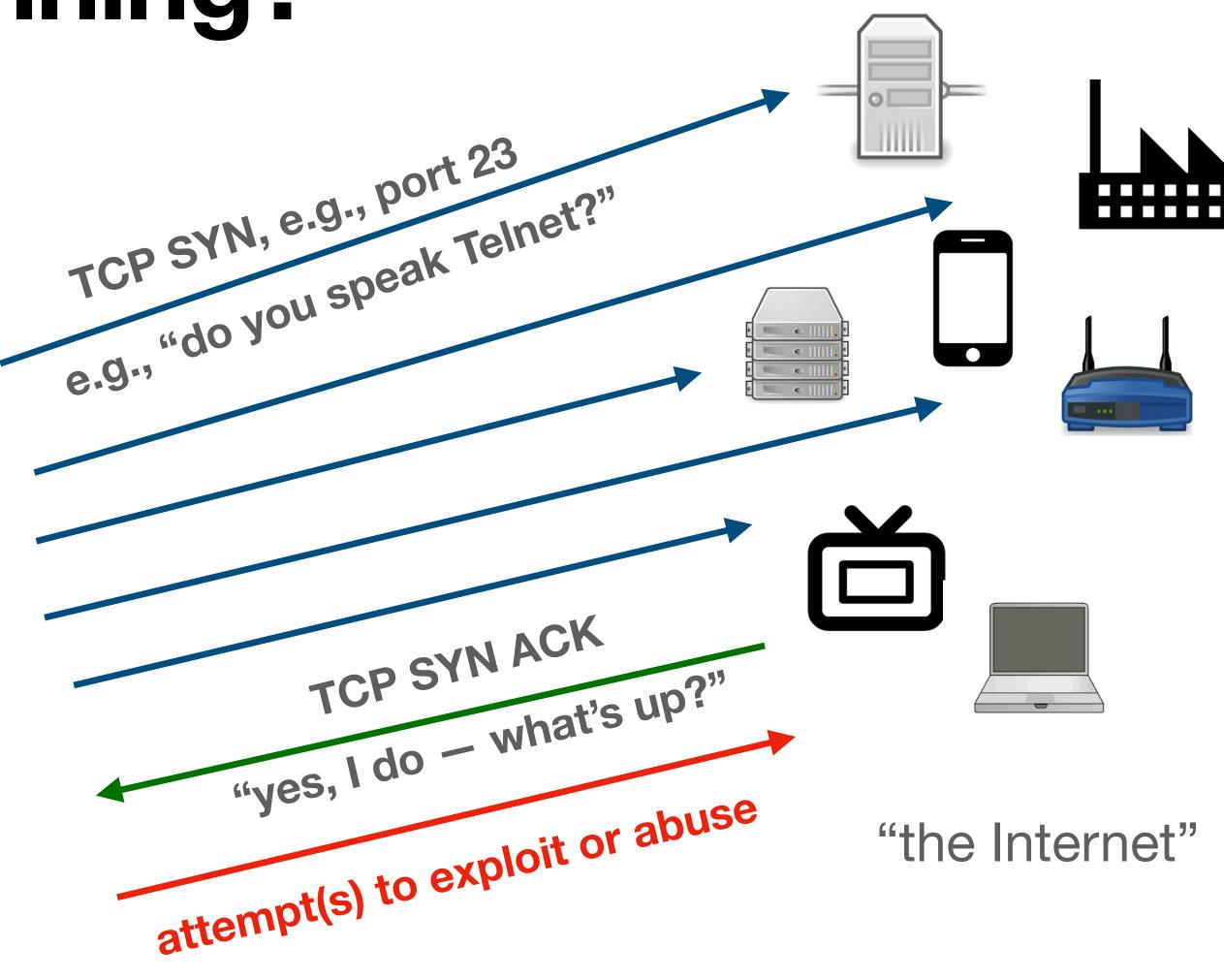



scanner

"the Internet"



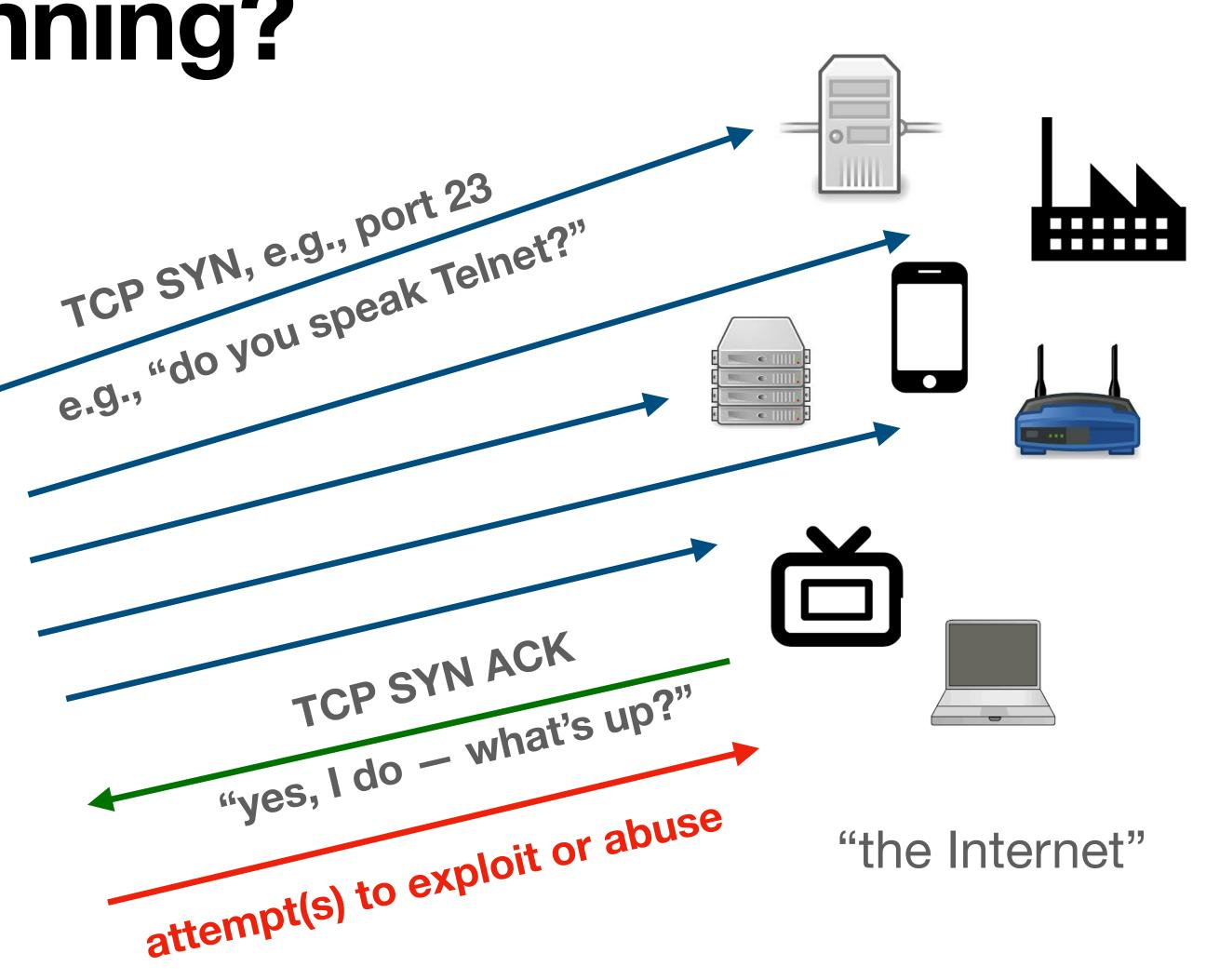








Scanning is key for cyberattacks.



Scanning in IPv4

- About 4 billion target addresses e.g., 198.51.100.17
- Full scan in <1 hour
- Scan detection readily possible (e.g., using darknets)**
- Millions of monthly active scanners

** with limitations



Scanning in IPv4

- About 4 billion target addresses e.g., 198.51.100.17
- Full scan in <1 hour
- Scan detection readily possible (e.g., using darknets)**
- Millions of monthly active scanners

** with limitations

Scanning in IPv6

- About 10³⁸ target addresses **e.g.**, 2001:db8:86e7:637:106c:d7dc:248:4a5d
- Trillions of years needed for full scan
- Detection not readily possible (need vantage points!)
- Extent of active scanning unknown







Scanning in IPv4

- About 4 billion target addresses e.g., 198.51.100.17
- Full scan in <1 hour
- Scan detection readily possible (e.g., using darknets)**
- Extent of active scanning unknown Millions of monthly active scanners

What's going on in the IPv6 space?

** with limitations

Scanning in IPv6

- About 10³⁸ target addresses **e.g.**, 2001:db8:86e7:637:106c:d7dc:248:4a5d
- Trillions of years needed for full scan
- Detection not readily possible (need vantage points!)







First Longitudinal Study of Large-Scale IPv6 Scans

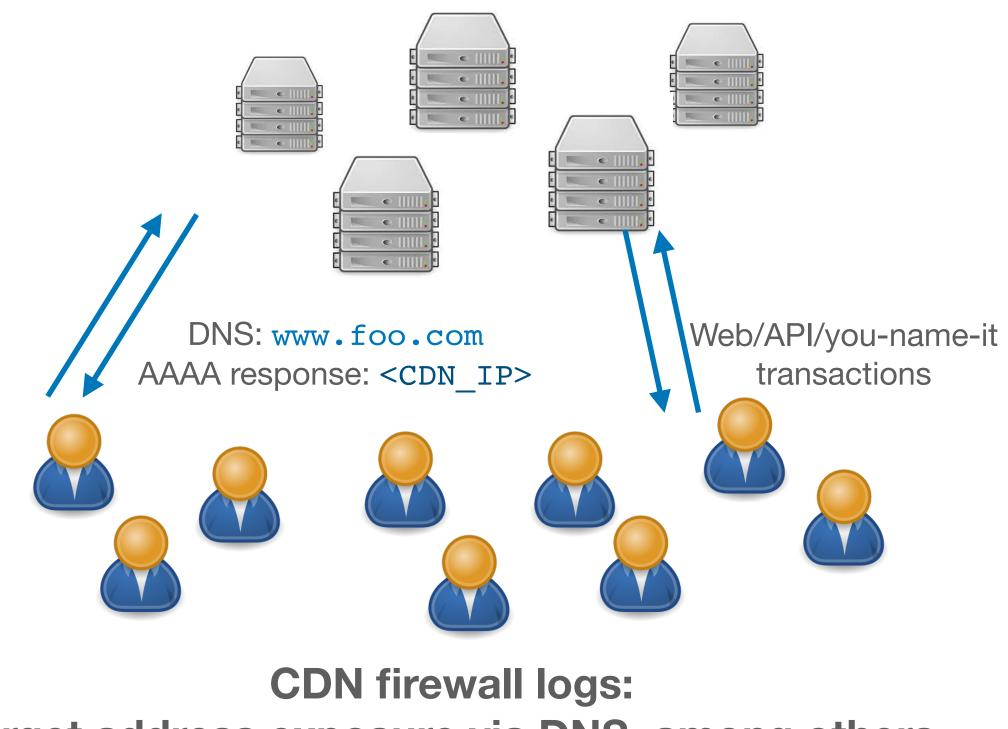
- 15 months of firewall logs of some 200,000+ CDN servers
- Double-check with publicly available traffic traces (MAWI)



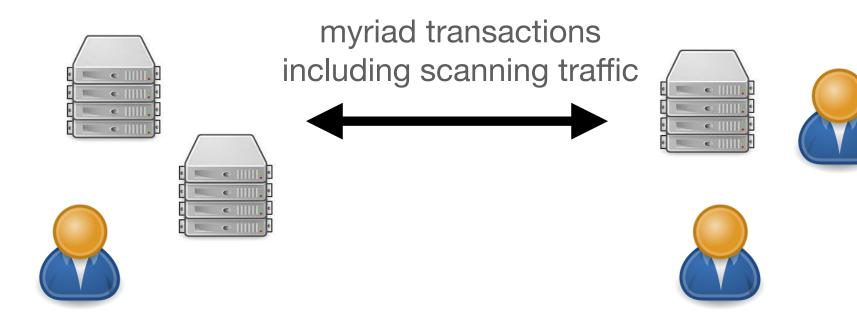
3

First Longitudinal Study of Large-Scale IPv6 Scans

- 15 months of firewall logs of some 200,000+ CDN servers
- Double-check with publicly available traffic traces (MAWI)



Target address exposure via DNS, among others.



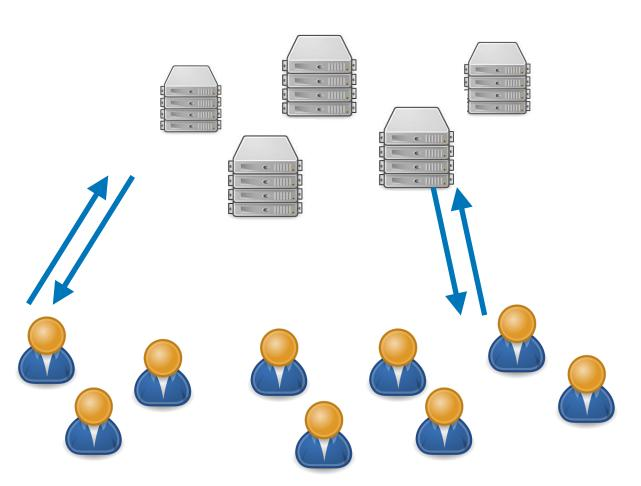
MAWI passive traces: capture on-the-wire traffic, including scanning





First Longitudinal Study of Large-Scale IPv6 Scans

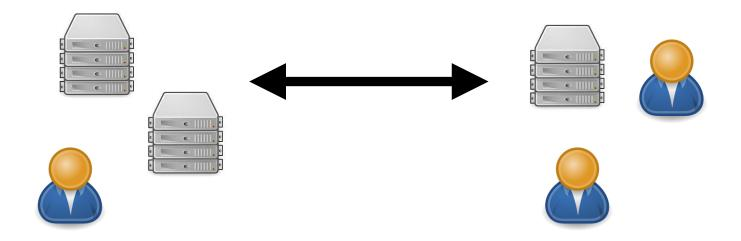
- 15 months of firewall logs of some 200,000+ CDN servers
- Double-check with publicly available traffic traces (MAWI)



CDN firewall logs:

Target address exposure via DNS, among others.

Large-Scale IPv6 Scans: Sources that target at least 100 DST IPs in either vantage point.

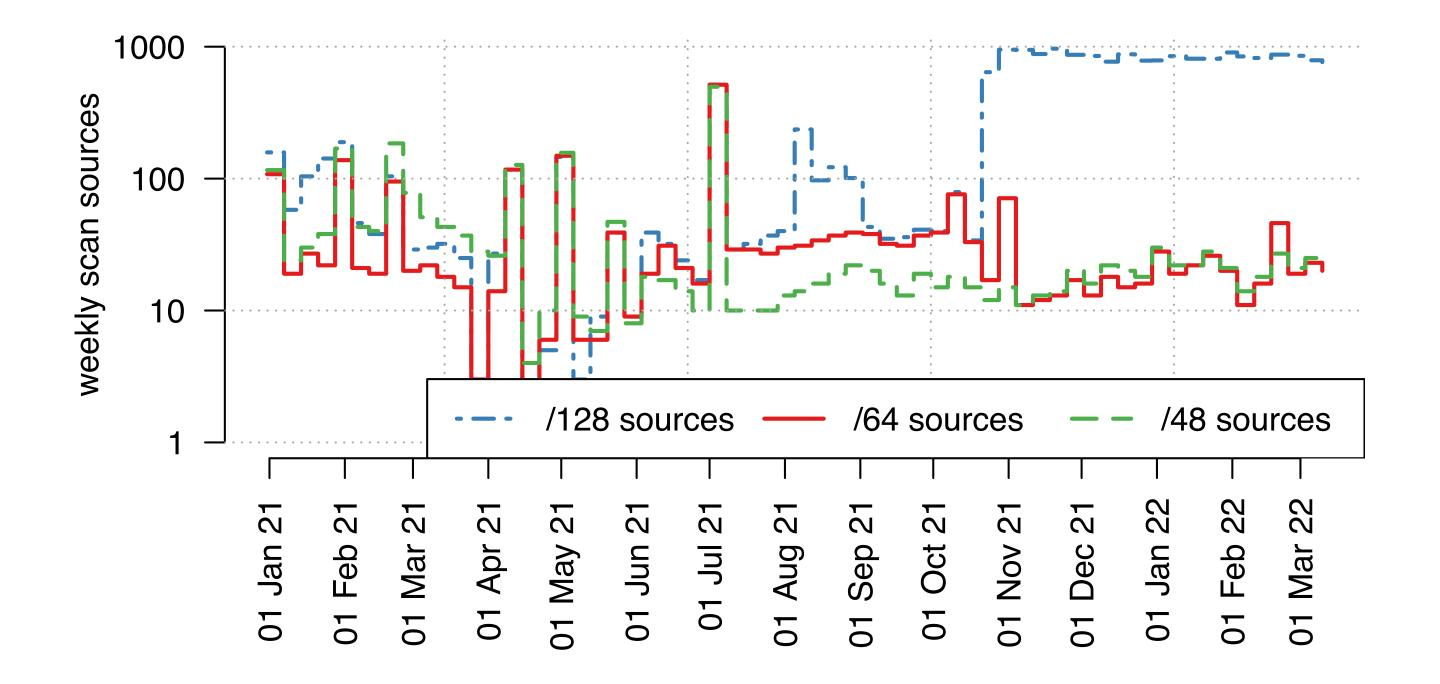


MAWI passive traces:

capture on-the-wire traffic, including scanning



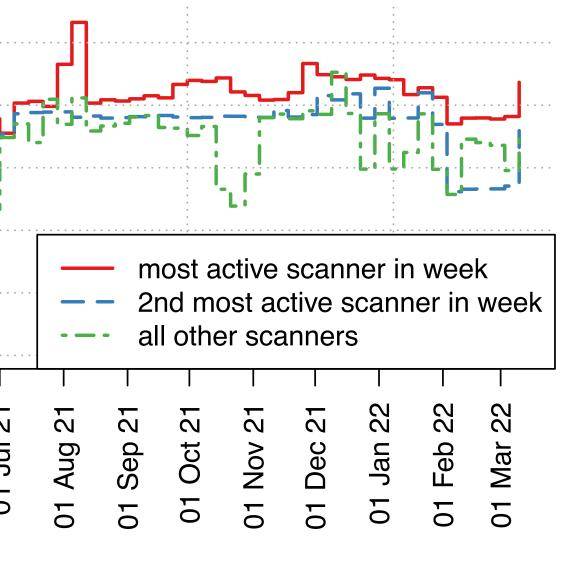
IPv6 Scan Sources over Time



IPv6 is now actively scanned. We find between ~10 and ~100 active weekly sources.



Top IPv6 Scan Source Networks



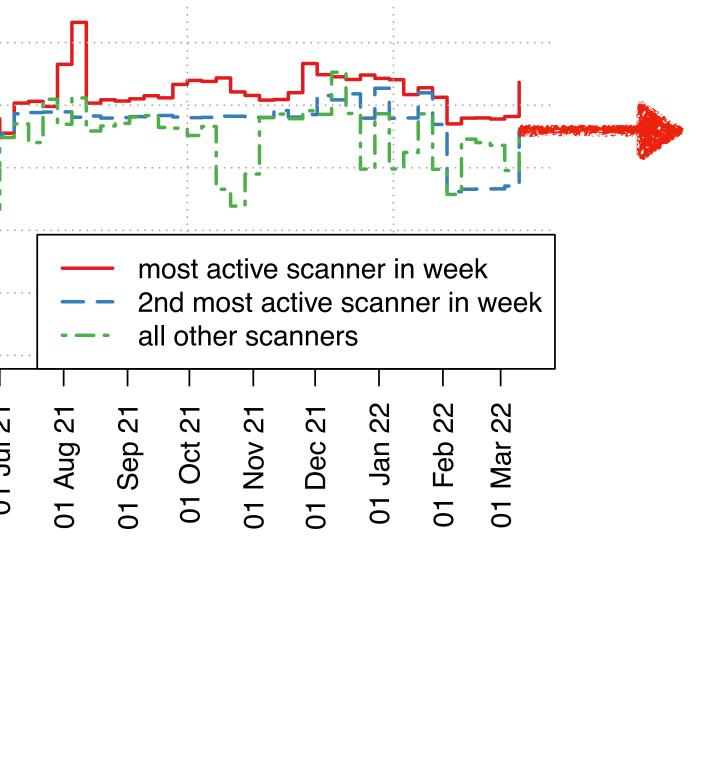
			scan sources		
rank	AS type	packets	/48s	/64s	/128s
#1	Datacenter (CN)	839M (39.2%)	1	1	1
#2	Datacenter (CN)	744M (34.8%)	1	1	5
#3	Cybersecurity (US)	275M (12.9%)	1	1	12
#4	Cloud (US/global)	78M (3.7%)	2	2	512
#5	Cloud (DE)	48M (2.3%)	3	59	59
#6	Cloud (US/global)	45M (2.1%)	10	15	205
#7	Cloud (US/global)	39M (1.8%)	9	9	123
#8	Cloud (CN)	30M (1.4%)	5	5	53
#9	Transit (global)	11M (0.5%)	1	2	956
#10	Cloud (CN)	10M (0.5%)	1	1	7
#11	Cloud (US/global)	4.7M (0.2%)	1	1	353
#12	Datacenter (CN)	3.1M (0.1%)	9	12	19
#13	ISP (VN)	2.5M (0.1%)	1	1	1
#14	Datacenter (CN)	1.6M (≤ 0.1%)	1	1	2
#15	Research (DE)	1.1M (≤ 0.1%)	1	1	1
#16	ISP (RU)	0.9M (≤ 0.1%)	1	1	2
#17	University (DE)	$0.8M~(\leq 0.1\%)$	1	1	2
#18	Cloud/Transit (DE)	$0.6M \ (\le 0.1\%)$	1,092	1,057	1,057
#19	ISP (RU)	$0.6M \ (\le 0.1\%)$	1	1	1
#20	University (DE)	0.5M (≤ 0.1%)	1	1	1

Traffic heavily concentrated on datacenter/cloud ASes.

scan sources



Top IPv6 Scan Source Networks



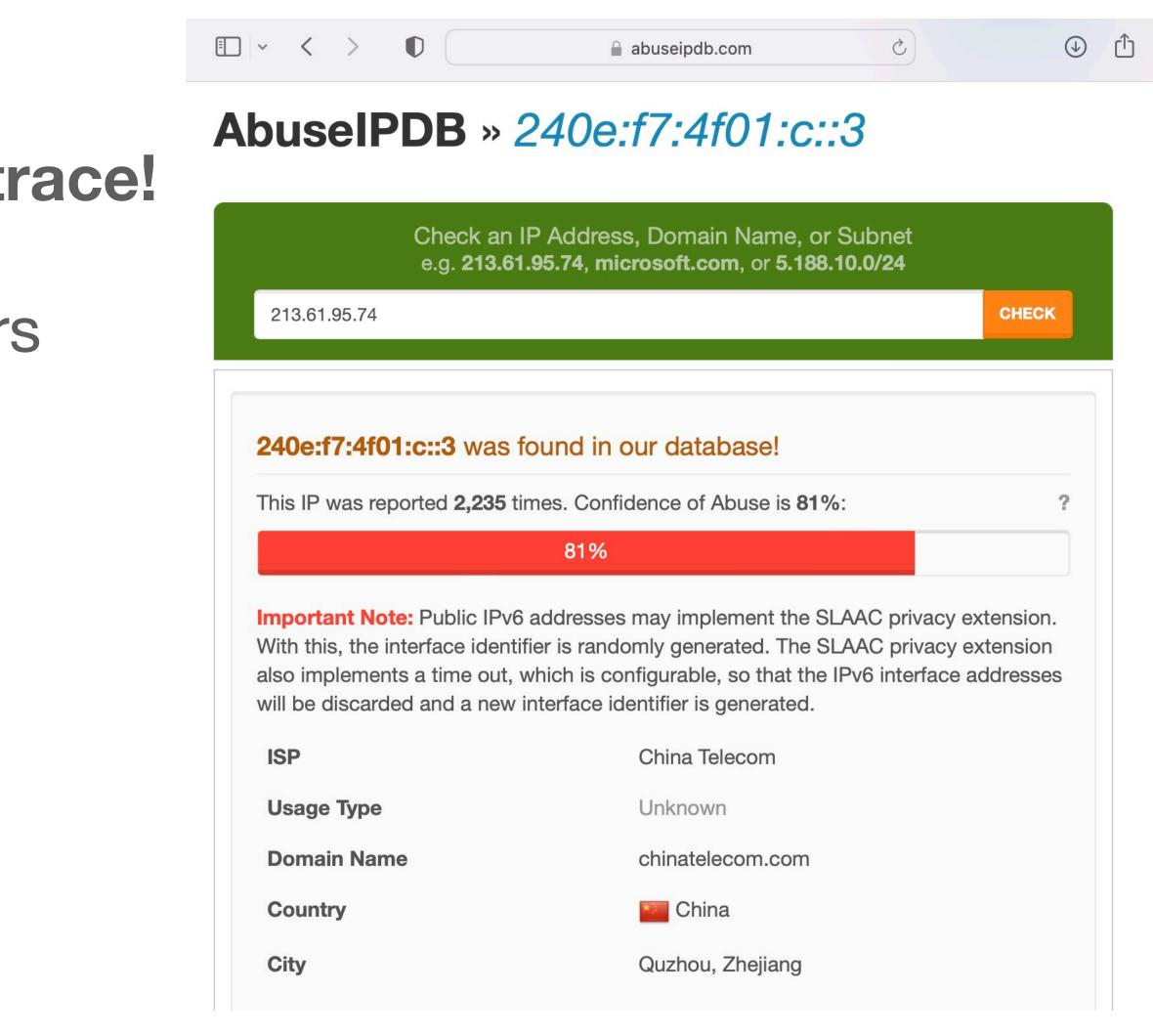
		scan sources				
rank	AS type	packets	/48s	/64s	/128s	
#1	Datacenter (CN)	839M (39.2%)	1	1	1	
#2	Datacenter (CN)	744M (34.8%)	1	1	5	
#3	Cybersecurity (US)	275M (12.9%)	1	1	12	
#4	Cloud (US/global)	78M (3.7%)	2	2	512	
#5	Cloud (DE)	48M (2.3%)	3	59	59	
#6	Cloud (US/global)	45M (2.1%)	10	15	205	
#7	Cloud (US/global)	39M (1.8%)	9	9	123	
#8	Cloud (CN)	30M (1.4%)	5	5	53	
#9	Transit (global)	11M (0.5%)	1	2	956	
#10	Cloud (CN)	10M (0.5%)	1	1	7	
#11	Cloud (US/global)	4.7M (0.2%)	1	1	353	
#12	Datacenter (CN)	3.1M (0.1%)	9	12	19	
#13	ISP (VN)	2.5M (0.1%)	1	1	1	
#14	Datacenter (CN)	$1.6M (\le 0.1\%)$	1	1	2	
#15	Research (DE)	$1.1M (\le 0.1\%)$	1	1	1	
#16	ISP (RU)	$0.9M \ (\le 0.1\%)$	1	1	2	
#17	University (DE)	$0.8M \ (\le 0.1\%)$	1	1	2	
#18	Cloud/Transit (DE)	$0.6M \ (\le 0.1\%)$	1,092	1,057	1,057	
#19	ISP (RU)	$0.6M \ (\le 0.1\%)$	1	1	1	
#20	University (DE)	0.5M (≤ 0.1%)	1	1	1	

Traffic heavily concentrated on datacenter/cloud ASes.



Topmost Active IPv6 Scan Source

- Single most active source in CDN firewall and passive MAWI trace!
- Continually active for almost 2 years
- Scanning right now! (though changing ports targeted)
- Reported 1000s of times in open-source reputation data







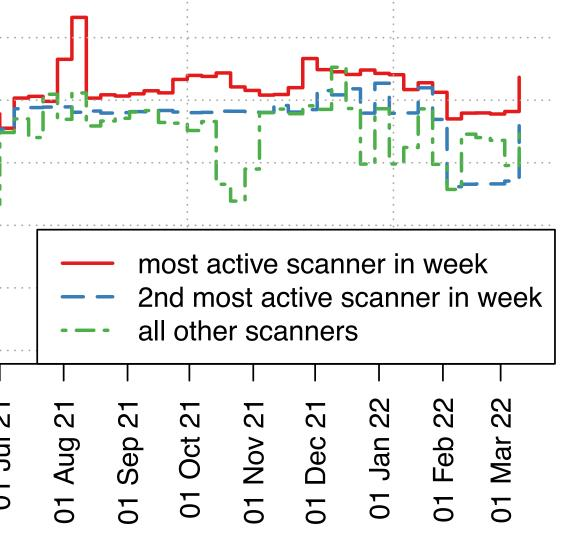
Ports Targeted

- Majority of scans target *multiple* port numbers / services
- exploitation of specific vulnerabilities

Behavior resembling that of general penetration testing as opposed to



Top IPv6 Scan Source Networks



			scan sources			
rank	AS type	packets	/48s	/64s	/128s	
#1	Datacenter (CN)	839M (39.2%)	1	1	1	
#2	Datacenter (CN)	744M (34.8%)	1	1	5	
#3	Cybersecurity (US)	275M (12.9%)	1	1	12	
#4	Cloud (US/global)	78M (3.7%)	2	2	512	
#5	Cloud (DE)	48M (2.7%)	3	59	59	
#6	Cloud (US/global)	45M (21%)	10	15	205	
#7	Cloud (US/global)	39M (18%)	9	9	123	
#8	Cloud (CN)	30M (1.4%)	5	5	53	
#9	Transit (global)	11M (0.5%)	1	2	956	
#10	Cloud (CN)	10M (0.5%)	1	1	7	
#11	Cloud (US/global)	4.7M (0.2%)	1	1	353	
#12	Datacenter (CN)	3.1M (0.1%)	9	12	19	
#13	ISP (VN)	2.5M (01%)	1	1	1	
#14	Datacenter (CN)	1.6M (≤ 0.1%)	1	1	2	
#15	Research (DE)	1.1M (≤ 0.1%)	1	1	1	
#16	ISP (RU)	$0.9M (\le 0.1\%)$	1	1	2	
#17	University (DE)	$0.8M \ (\leq 0.1\%)$	1	1	2	
#18	Cloud/Transit (DE)	$0.6M~(\leq 0.1\%)$	1,092	1,057	1,057	
#19	ISP (RU)	0.6M (≤ 0.1%)		1	1	
#20	University (DE)	0.5M (≤ 0.1%)	1	1		
			A REAL		and the second se	

Major Challenge: Identifying and isolating scan sources.



Key Challenge: Source Aggregation/Isolation



SOURCE IP

2001:db8:86e7:3637:106c:d7dc:e248:4a5d 2001:db8:2c7a:b1e7:e808:499c:d5b8:35b9 2001:db8:16cd:3fe3:3210:e49f:70f4:e081 2001:db8:3af5:a3e0:d5f1:8885:f3f3:da78 2001:db8:bd8:72c4:5b7e:01da7:88cc:99e1 2001:db8:69eb:ade2:a2f8:da13:11ed:5702 2001:db8:f1c5:3a12:3506:37eb:61c6:9322 2001:db8:b794:67d9:ec6c:38d7:daa3:71e9 2001:db8:a1f4:2409:f182:02d2:96c3:f96f 2001:db8:748e:22f1:fba1:0062:e3c6:8183

one single scan entity entire /32 prefix



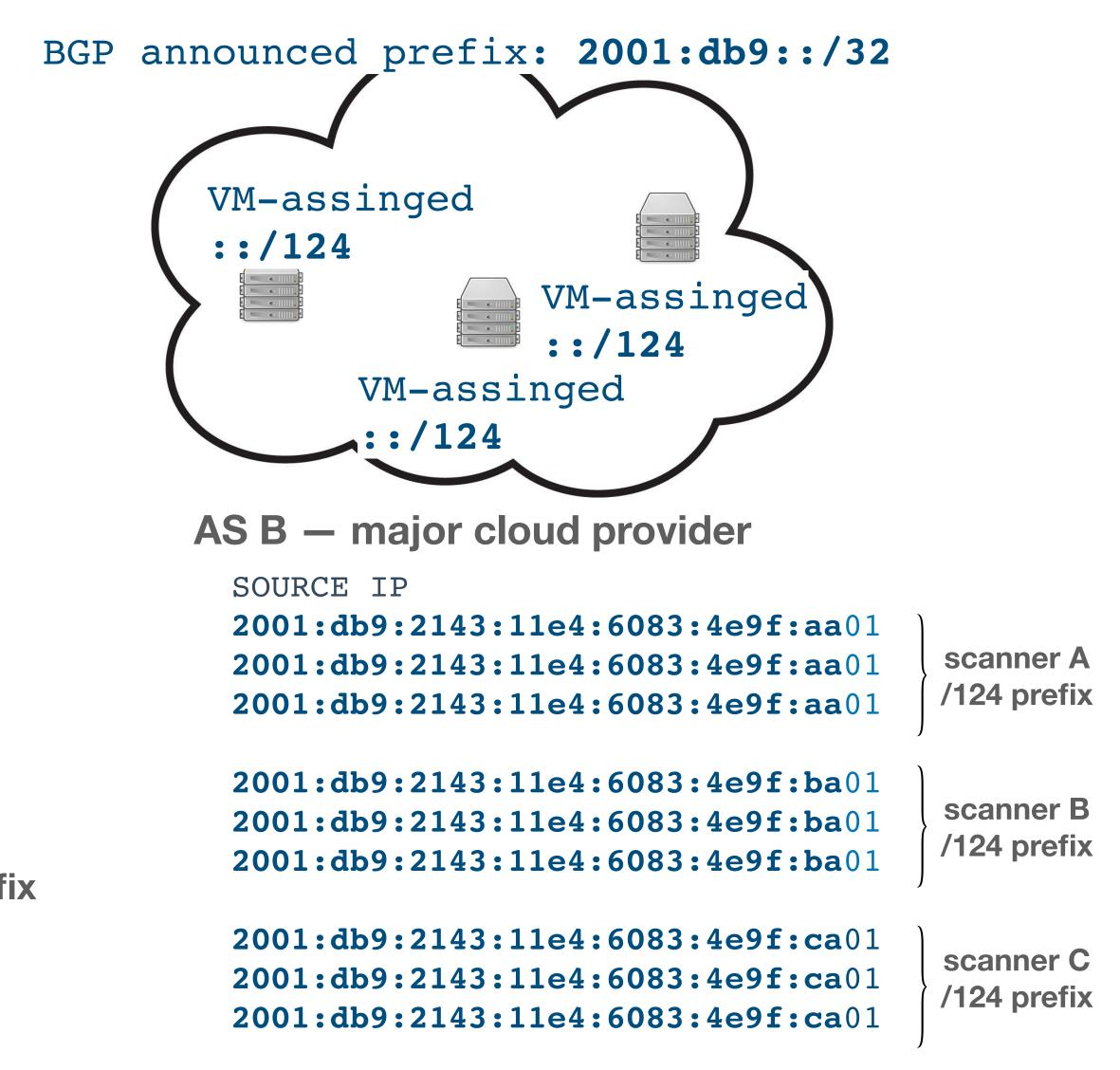
Key Challenge: Source Aggregation/Isolation



SOURCE IP

2001:db8:86e7:3637:106c:d7dc:e248:4a5d 2001:db8:2c7a:b1e7:e808:499c:d5b8:35b9 2001:db8:16cd:3fe3:3210:e49f:70f4:e081 2001:db8:3af5:a3e0:d5f1:8885:f3f3:da78 2001:db8:bd8:72c4:5b7e:01da7:88cc:99e1 2001:db8:69eb:ade2:a2f8:da13:11ed:5702 2001:db8:f1c5:3a12:3506:37eb:61c6:9322 2001:db8:b794:67d9:ec6c:38d7:daa3:71e9 2001:db8:a1f4:2409:f182:02d2:96c3:f96f 2001:db8:748e:22f1:fba1:0062:e3c6:8183

one single scan entity entire /32 prefix





Key Challenge: Source Aggregation/Isolation

AS A – cybersecurity company

SOURCE IP

2001:db8:86e7:3637:106c:d7dc:e248:4a5d **2001:db8:**2c7a:b1e7:e808:499c:d5b8:35b9 **2001:db8:**16cd:3fe3:3210:e49f:70f4:e081 **2001:db8:**3af5:a3e0:d5f1:8885:f3f3:da78 **2001:db8:**bd8:72c4:5b7e:01da7:88cc:99e1 **2001:db8:**69eb:ade2:a2f8:da13:11ed:5702 **2001:db8:**f1c5:3a12:3506:37eb:61c6:9322 **2001:db8:**b794:67d9:ec6c:38d7:daa3:71e9 **2001:db8:**a1f4:2409:f182:02d2:96c3:f96f **2001:db8:**748e:22f1:fba1:0062:e3c6:8183

one single scan entity entire /32 prefix

Without aggregation, we miss some (or all) of scanning activity! With too much aggregation, we conflate scanners / block too much.

AS B — major cloud provider

	SOURCE IP	
	2001:db9:2143:11e4:6083:4e9f:aa01	
	2001:db9:2143:11e4:6083:4e9f:aa01	scanner A
	2001:db9:2143:11e4:6083:4e9f:aa01	/124 prefix
)
	2001:db9:2143:11e4:6083:4e9f:ba01	scanner E
	2001:db9:2143:11e4:6083:4e9f:ba01	/124 prefix
	2001:db9:2143:11e4:6083:4e9f:ba01	
X		,
	2001:db9:2143:11e4:6083:4e9f:ca01	
	2001:db9:2143:11e4:6083:4e9f:ca01	scanner C
	2001:db9:2143:11e4:6083:4e9f:ca01	/124 prefix
		J

Α İX

Β İX

С İX





Key Findings

- The IPv6 space is actively being scanned!
- Detection especially real-time challenging
- More details in the paper!
 - Vantage points
 - Detection methodology
 - Details on services targeted, addresses targeted
 - And much more!

get the paper here: https://tinyurl.com/v6scan points to: https://dl.acm.org/doi/10.1145/3517745.3561452

Illuminating Large-Scale IPv6 Scanning in the Internet Oliver Gasser

Max Planck Institute for Informatics

Philipp Richter Akamai prichter@akamai.com

ABSTRACT

While scans of the IPv4 space are ubiquitous, today little is known about scanning activity in the IPv6 Internet. In this work, we present a longitudinal and detailed empirical study on large-scale IPv6 scanning behavior in the Internet, based on firewall logs captured at some 230,000 hosts of a major Content Distribution Network (CDN). We develop methods to identify IPv6 scans, assess current and past levels of IPv6 scanning activity, and study dominant characteristics of scans, including scanner origins, targeted services, and insights on how scanners find target IPv6 addresses. Where possible, we compare our findings to what can be assessed from publicly available traces. Our work identifies and highlights new challenges to detect scanning activity in the IPv6 Internet, and uncovers that today's scans of the IPv6 space show widely different characteristics when compared to the more well-known IPv4 scans.

CCS CONCEPTS

 Networks → Network security; Network measurement KEYWORDS

IPv6 scanning, Internet scanning, Internet security, network telescope, unsolicited traffic.

ACM Reference Format:

Philipp Richter, Oliver Gasser, and Arthur Berger. 2022. Illuminating Large-Scale IPv6 Scanning in the Internet. In Proceedings of the 22nd ACM Internet ement Conference (IMC '22), October 25–27, 2022, Nice, France. ACM, New York, NY, USA, 9 pages. https://doi.org/10.1145/3517745.3561452

1 INTRODUCTION

Scanning the address space for vulnerable hosts and services is a key component in many of today's cyberattacks. In the IPv4 space, a scan of the entire address space can be conducted with comparably little resources in less than one hour [10], and botnets constantly scan the IPv4 space randomly to find new targets for infection [3]. This ubiquity of scanning activity in the IPv4 space makes scan detection readily possible, e.g., by leveraging darknets, or monitoring traffic on hosts or honeypots [22]. In the IPv6 Internet, both carrying out scans, as well as their detection, present a vastly more complicated task. Scanners can not simply target random addresses (there are more than 10^{38} IPv6 addresses) and must hence rely on hitlists or other heuristics to generate targets. At the same time, also the detection of IPv6 scans is challenging for two reasons:

Permission to make digital or hard copies of part or all of this work for personal or classroom use is granted without fee provided that copies are not made or distributed for profit or commercial advantage and that copies bear this notice and the full citation on the first page. Copyrights for third-party components of this work must be honored. For all other uses, contact the owner/author(s). IMC '22, October 25–27, 2022, Nice, France © 2022 Convirght held hys the owner/author(s). © 2022 Copyright held by the owner/author(s). ACM ISBN 978-1-4503-9259-4/22/10. https://doi.org/10.1145/3517745.3561452

arthur@akamai.com oliver.gasser@mpi-inf.mpg.de firstly, we need a vantage point that attracts and sees significant amounts of scanning traffic. Secondly, the vastness of the IPv6 space allows scanners to use entire subnets of varying sizes to emit scan traffic, potentially scanning from trillions of different source IP addresses, masking the true source of the scan traffic, and making scan detection difficult. Thus, conflating IPv6 and IPv4 scans, while tempting, presents a false equivalence. In this paper, we present a first-of-its-kind broad and longitudinal study of large-scale IPv6 scanning in the Internet. We make two key contributions Illuminating IPv6 scanning activity: We present detailed anal yses on large-scale IPv6 scans carried out over the course of 15 months, as seen from a major CDN. We analyze scan sources, and study targeted services and addresses. We find that, unlike IPv4 scans, large-scale IPv6 scans are still comparably rare events, and we find them originating only from some 60 ASes. Further, IPv6 scan packets are concentrated on a small number of very active scan sources, with the two most active sources accounting for more than 70% of all logged scan traffic throughout our measurement window.

Arthur Berger

Akamai/MIT

Many large-scale IPv6 scans do not target a single or a small number of specific services, but rather scan large swaths of port numbers, sometimes exceeding 100 ports targeted per scan. This behavior more closely resembles general and unspecific penetration testing behavior, as opposed to scanning patterns of botnets trying to spread laterally by exploiting individual vulnerabilities. Our initial findings show that IPv6 scans in the wild show widely different characteristics from the more well-known IPv4 scans. We contrast our findings with what can be observed in publicly available data, and discuss potential reasons for our observations

Measurement methodology: We identify key methodological challenges when it comes to pinpointing IPv6 scan sources and quantifying scanning activity and its properties. Regular IPv6 traffic is exchanged between two hosts using their 128-bit IPv6 addresses. However, in the case of scan traffic, we commonly find scanning actors not sourcing scan packets from an individual 128bit source address, but from myriad source addresses spread across large prefixes. In such cases, any individual 128-bit source address used by a scanner may only emit very few packets (or even just a single packet), and thus hardly meet any criterion to be classified as a scan source. In fact, we find scanners using source address spread across prefixes as unspecific as a /32 prefix, a typical IPv6 allocation size for an entire ISP, thereby masking the true source of scanning activity. We show that when not aggregating source addresses to less-specific prefixes, such scanning activity may be missed in part or entirely, and can lead to severe misinterpretatio of findings. Yet, in turn, too coarse aggregation of sources leads to conflating individual scan actors as well as non-scanning hosts. The methodological challenges faced in this work directly apply to scan detection and blocking in operational settings (e.g., Intrusion Detection Systems) and we argue that they present a looming major



10