# Where .ru? Assessing the Impact of Conflict on Russian Domain Infrastructure

## MAPRG | IETF 115 London November 10, 2022

Mattijs Jonker,<sup>1</sup> <u>Gautam Akiwate,</u><sup>2</sup> Antonia Affinito,<sup>3</sup> kc Claffy,<sup>4</sup> Alesso Botta,<sup>3</sup> Geoffrey M. Voelker,<sup>2</sup> Roland van Rijswijk-Deij,<sup>1</sup> Stefan Savage<sup>2</sup>









## Context — Conflict [1/3]

- On February 24, 2022, Russia invaded Ukraine
- Produced strong global response
- Western countries imposed broad economic sanctions
- Independent of gov't actions, private sector companies restricted or exited the Russian market [1]

[1] "Over 1,000 Companies Have Curtailed Operations in Russia—But Some Remain," Yale Chief Executive Leadership Institute (CELI), 2022

## Context — Sanctions [2/3]

- The Internet has not escaped this conflict
- For example: corporate Russian websites on US OFAC SDN list
- Western Internet service companies independently disengaged from Russian market
  - ... moral principle, reputational risk, economic volatility

## Context — Internet Sovereignty [3/3]

- Actions reinforced Russia's long-held concerns about "Internet Sovereignty"
- Russian authorities mandated that all state-owned websites switch to domestic providers (March 2022)
- Ministry of Digital Development announced new Russian Root CA
  - ... to be trusted by Russian browsers (VK Atom, Yandex.Browser)

#### Our goal

- Internal repatriation pressures combined with risk of further sanctions
  - → unprecedented environment for operators + customers
- Stands to reason that Russian sites rapidly decouple from non-Russian infrastructure
- We attempt to put this on empirical footing
- We studied longitudinal changes in infrastructure of Russian sites
  - DNS Infrastructure Auth NS Infra
  - Hosting
  - Certificate issuance

#### Data — DNS [1/3]

- Active DNS measurement of Russian Federation domain names
  - all names under .ru and .rφ
- Notably includes resource records: NS, NS→A, @→A
- Data covers almost five-year period (1803 days)
  - Extends years before invasion (2017-06-18)
  - ... and 90 days into the war (2022-05-25)

- Some stats:
  - 11.7M unique names in total (~5M active)
  - 13.3k/9.5k unique ASNs for @/NS hosting

## Data — TLS [2/3]

- Longitudinal certificate data for Russian Federation domain names
- Historic CT logs, active scan data (TLS, CRL, OCSP status)
  - From Censys (provided in bulk; thank you!)

Some stats: ~115-130k certs issued/day (avg)

## Data — Complementary [3/3]

- IP2Location to infer physical hosting (auth. NS, website)
- Sanctioned domain names (~110x)
  - US OFAC SDN & UK Sanctions list

#### **Definitions**

#### Three periods

- Pre-conflict before February 24
- Post-sanctions after March 26
- Pre-sanctions the period in between

#### Hosting "composition"

- Fully Russian all @ A records in Russia
- Non Russian none of the @ A records in Russia
- Part Russian some in Russia some not

#### DNS infrastructure "composition"

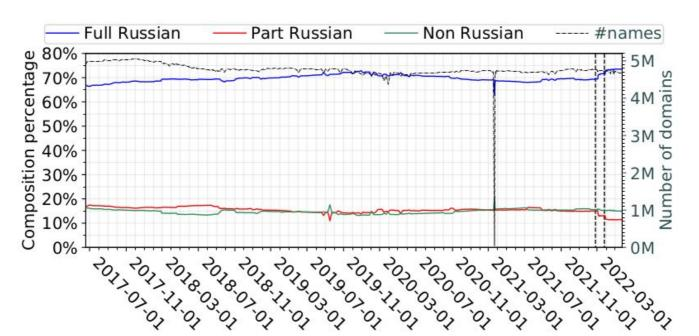
- Similar, but for A records of authoritative NS

## Hosting — Historical Context [1/2]

- Historically, fraction of names hosted in Russia fluctuates only mildly
- June 18, 2017:
  - Fully Russian: 71%
  - *Partial:* 0.2%
  - Not: 28.8%
- Shows slight increase (Full and Partial) after the invasion
- Lots is already Russian
  - Could be manifestation of decade-long efforts
  - uncertain if significant change occurred pre 2017-06

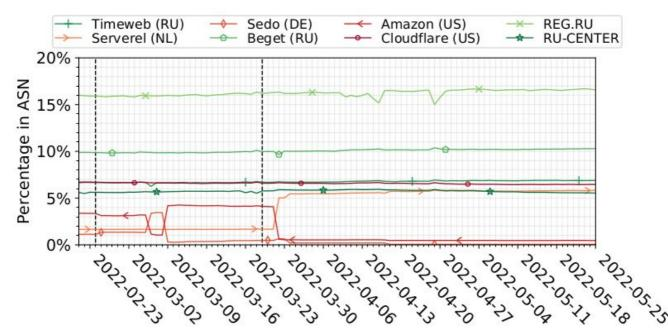
## Hosting — Historical Context [2/2]

- Similar for NS infra, but more pronounced change after the Invasion
- Relatively stable over time, suggesting that internal pressures had limited effects
- Apparent changes in Feb. 2022, with *Partial* moving to *Full* 
  - → Minor in historical context (6.9% change over five years)



## Hosting — Recent Activity [1/2]

- Post-conflict, Russian domains experienced more movement in hosting networks
  - ... almost entirely outside of Russia
- Russian ASNs have stable and consistent customer bases over time (38% of names)
- Networks that do experience movement involve Western providers
  - e.g., Amazon/Sedo flip-flop → Serverel (NL)

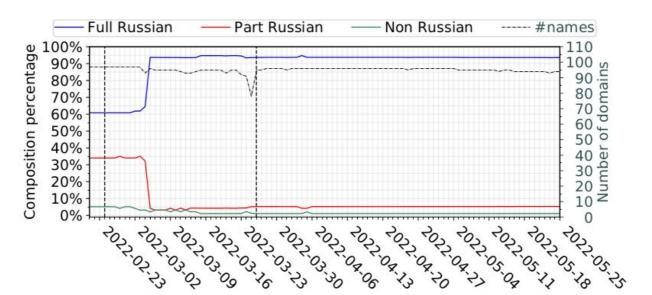


## Hosting — Recent Activity [2/2]

- Russian domains also experienced movement in DNS infra hosting
- A significant change involved Netnod, a Swedish DNS provider, and RU-CENTER, a large Russian domain name registrar (March 3)
- One non-Russian network that sees use of DNS infra for a substantial no.
  of Russian domains is Cloudflare (seen little change)

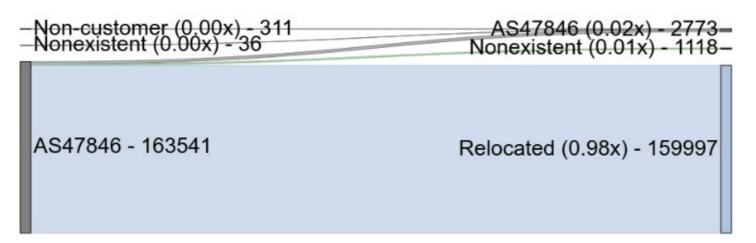
#### Hosting — Sanctioned Domain Names

- Names specifically tied to sanctioned Russian entities (US OFAC/UK lists)
- Significant movement for auth. NS hosting
  - Feb 24: 34% Partial, 5.2% Non
  - Mar 4: 93.8% Full (largely by the Netnod change)
- Potential for hosting (@) slight: 94.4% already *Fully* Russian before the conflict



## Hosting — Actions Taken by Providers

On Mar 9, Sedo was reportedly "pulling the plug"



- They followed through: by May 25, 98% of domains had relocated
- Other cases in paper (Amazon, Cloudflare, Google)

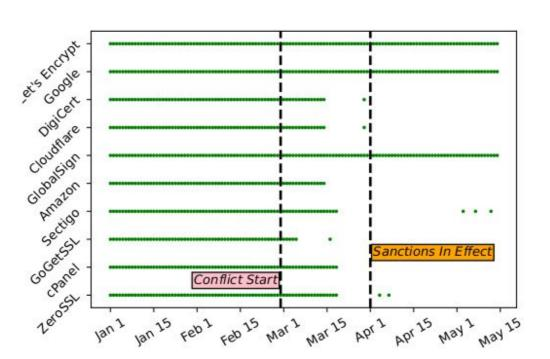
## Web PKI — Certificate Issuance [1/3]

- Pre-conflict: long tail of CAs issue certs (~130k/day avg)
- Post-sanctions: only three CAs effectively participate
- Let's Encrypt already dominated pre-conflict (92%)
  - Further increased post-sanctions (99%)

Pre-Conflict			<b>Pre-Sanctions</b>			Post-Sanctions		
Issuer Org.	# Certs	(%)	Issuer Org.	# Certs	(%)	Issuer Org.	# Certs	(%)
Let's Encrypt	6,586k	91.58%	Let's Encrypt	3,285k	98.06%	Let's Encrypt	5,458k	99.23%
DigiCert	244k	3.40%	GlobalSign	25k	0.76%	GlobalSign	28k	0.52%
cPanel	153k	2.13%	cPanel	11k	0.34%	Google	13k	0.24%
Other CAs	207k	2.89%	Other CAs	28k	0.84%	Other CAs	422	0.01%

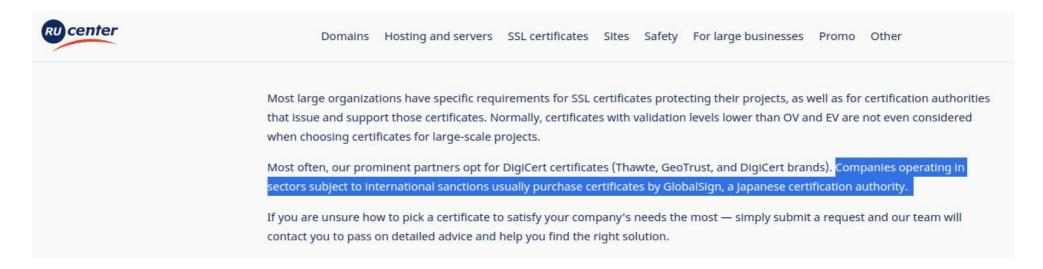
## Web PKI — Certificate Issuance [2/3]

Nearly all CAs stop issuing certificates a few weeks after conflict starts



## Web PKI — Certificate Issuance [3/3]

- GlobalSign jumps into the Top 3 issuing CAs post-sanctions
  - Primarily serves sanctioned domains



#### Web PKI — Revocation

- Use CRLs and OCSP status (from Censys) to tally revocations after Feb 25th
- Both DigiCert and Sectigo revoked certs for all sanctioned domains
- We have no insight into policy decisions, but note all CAs have significantly higher revocation rates for sanctioned vs. all

		and .pф omains	Sanctioned Domains		
Issuer	Issued	Revoked	Issued	Revoked	
Let's Encrypt	15M	10k (0.06%)	16k	196 (1.19%)	
DigiCert	247k	2.1k (0.80%)	308	308 (100%)	
GlobalSign	95k	1.6k (1.68%)	905	23 (2.54%)	
Sectigo	96k	5.1k (5.15%)	164	164 (100%)	
ZeroSSL	56k	165 (0.30%)	82	2 (2.43%)	

#### Web PKI — Russian Trusted Root CA

- Created by Russia's Ministry of Digital Development (Mar 1, '22)
- Does not record in CT logs
- Using Censys (CUIDS) scan data, identify certs with this Russian CA
- Two trends:
  - Few domains secured by this CA (170; lower bound)
  - All certs secure Russia-related entities
    - 130/170 are Russian Federation (.ru and .rφ), others affiliated with
    - 36/170 secure sanctioned domains
- Highlights low uptake, especially compared to Let's Encrypt dominance.

#### Discussion

- Russia long understood that the Internet could become a pressure point
- We have clear empirical evidence of this
  - Many thousands of Russian sites losing access to Western providers
- However, far from existential threat
  - First, pre-existing domestic provisioning (e.g., 70% Fully at conflict start)
  - Second, many providers continue to service Russian customers
- We note that cert issuance represents one area of significant exposure
  - The near-complete domination of LE is startling (99%)
  - LE has a public interest mission, but is also a US entity
  - Russia appears to not have anticipated this (e.g., by establishing domestic CAs with similar capabilities and trust relationships with major browsers)