# Integrating Autonomic Slice Networking in NFV

draft-galis-anima-autonomic-slice-networking-01

V2.0 - 12<sup>th</sup> November 2016

Prof. Alex Galis a.gais@ucl.ac.uk; <u>http://www.ee.ucl.ac.uk/~agalis/</u>

University College London, Department of Electronic & Electrical Engineering Torrington Place London WC1E 7JE United Kingdom



Kiran Makhijani kiran.makhijani@huawei.com

> Huawei Technologies 2890, Central Expressway Santa Clara CA 95032, USA



Delei Yu yudelei@huawei.com

Huawei Technologies Q22, Huawei Campus No.156 Beiqing Road Hai-Dian District, Beijing 100095 P.R. China



### **Content List**

- 1. Background and Context
- 2. Autonomic Slice Networking Definitions and Impact
- 3. Initial Reference Model Autonomic Slice Networking
- 4. Revisited SDN Layered Architecture
- 5. Further Work
- 6. Summary & Concluding Remarks

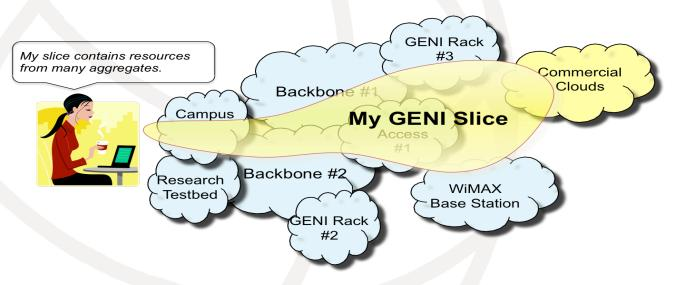
# **Definitions of Network Slicing (I)**

Active / Programmable Networks research: node operating systems & resource control frameworks (1995 -2005) (\*)

Federated Testbed research : Planet Lab USA (2002), PlanetLab EU (2005), OneLab EU (2007), PlanetLab Japan (2005), OpenLab EU (2012)

**GENI Slice** (2008): "GENI is a shared network testbed i.e. multiple experimenters may be running multiple experiments at the same time. A GENI slice is:

- The unit of isolation for experiments.
- A container for resources used in an experiment. GENI experimenters add GENI resources (compute resources, network links, etc.) to slices and run experiments that use these resources.
- A unit of access control. The experimenter that creates a slice can determine which project members have access to the slice i.e. are members of the slice.



(\*) Galis, A., Denazis, S., Brou, C., Klein, C. (ed) –"Programmable Networks for IP Service Deployment" ISBN 1-58053-745-6, pp 450, June 2004, Artech House Books, http://www.artechhouse.com/International/Books/Programmable-Networks-for-IP-Service-Deployment-1017.aspx

#### IETF 97 – Presentation - NFVRG Meeting

Tuesday November 15, 2016

# **Definitions of Network Slicing (II)**

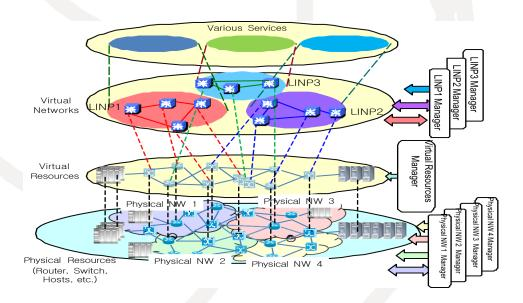
**Slice capabilities** (2009) "Management and Service-aware Networking Architectures (MANA) for Future Internet" – A. Galis et all - Invited paper IEEE 2009 Fourth International Conference on Communications and Networking in China (ChinaCom09) 26-28 August 2009, Xi'an, China, <u>http://www.chinacom.org/2009/index.html</u>

#### **3 Slices Capabilities**

- "Resource allocation to virtual infrastructures or slices of virtual infrastructure."
- "Dynamic creation and management of virtual infrastructures/slices of virtual infrastructure across diverse resources."
- "Dynamic mapping and deployment of a service on a virtual infrastructure/slices of virtual infrastructure."
- 17 Orchestration capabilities
- 19 Self-functionality mechanisms

#### 14 Self-functionality infrastructure capabilities

**ITU-T Slicing** (2011) as defined in [ITU-T Y.3011], [ITUTY.3012] is the basic concept of the Network Softwarization. Slicing allows logically isolated network partitions (LINP) with a slice being considered as a unit of programmable resources such as network, computation and storage.

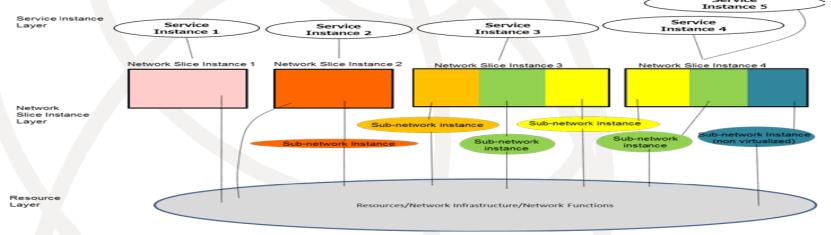


#### Tuesday November 15, 2016

# **Definitions of Network Slicing (III)**

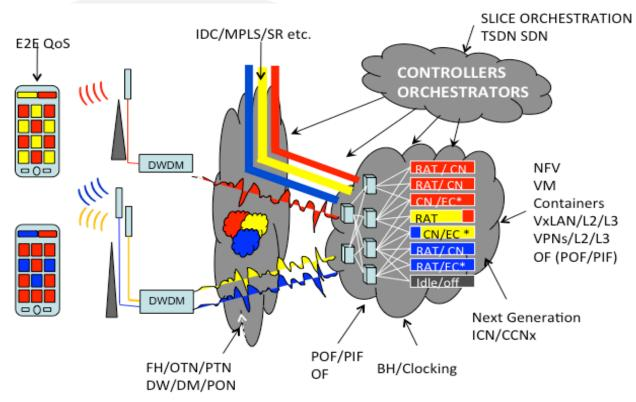
**NGMN Slice capabilities (2016)** - consist of 3 layers: 1) Service Instance Layer, 2) Network Slice Instance Layer, and 3) Resource layer.

- The Service Instance Layer represents the services (end-user service or business services) which are to be supported. Each service is represented by a Service Instance. Typically services can be provided by the network operator or by 3rd parties.
- A Network Slice Instance provides the network characteristics which are required by a Service Instance. A Network Slice Instance may also be shared across multiple Service Instances provided by the network operator.
- The Network Slice Instance may be composed by none, one or more Sub-network Instances, which may be shared by another Network Slice Instance.



**Network Service Slices (2016)** A **network service slice** is grouping of physical or virtual (network, compute, storage) resources which can act as a sub network and/or cloud and it can accommodate service components and network (virtual) functions. For slice creation, management planes create virtual or physical network functions and connects them as appropriate and instantiate all the network functions assigned to the slice. On the other hand, for slice creation, the slice control takes over the control of all the virtualised network functions and network programmability functions assigned to the slice, and (re-)configure them as appropriate to provide the end-to-end service.

### **C-RAN Virtualization & Slicing under Software Control**



\*EC = Mobile edge computing and distribute cloud

#### Example of 5G C-RAN network slicing

(Report of Gap Analysis - Focus group on IMT-2020- Nov 15 T13-SG13-151130-TD-PLEN-0208!!MSW-E.docx)

## **Network Slicing Key Characteristics (1)**

- Concurrent deployment of multiple logical, selfcontained and independent, shared or partitioned networks on a common infrastructure platform.
- Supports dynamic multi-service support, multitenancy and the integration means for vertical market players.
- Separation of functions simplifies
  - the provisioning of services,
  - manageability of networks and
  - integration and operational challenges especially for supporting communication services.

## **Network Slicing Key Characteristics (2)**

- Network operators/ ISP can exploit network slicing for
  - reducing significantly operations expenditures,
  - allowing also programmability and innovation, necessary to enrich the offered services.
  - for their offered tailored services
  - means for network programmability to OTT providers and other market players without changing the physical infrastructure.
- Considerably transform the networking perspective
  - Enhance Internet architecture by abstracting, isolating, orchestrating and separating logical network behaviors from the underlying physical network resources.

# **Network Slice Usage Scenarios**

- Mission-critical Ultra low latency communication
- Massive-connectivity machine communication (e.g. Smart metering, Smart grid and sensor networks)
- Extreme QoS
- Independent QoS isolation design
- Independent operations and management
- Independent autonomic management functionality
- Independent cost and/or energy optimisation
- Sharing Infrastructure: Enablers for sharing infrastructure safely and efficiently (Multi-tenant)

#### (Proposal for ANIMA) Unified Slice definition in the context of Autonomic Networking

#### (1) The Service Instance component

- represents the end-user service or business services.
- an instance of an end-user service or a business service that is realized within or by a Network Slice.
- would be provided by the network operator or by 3rd parties.

### (2) A Network Slice Instance component

- represented by a set of network functions, and resources
- forms a complete instantiated logical network to meet certain network characteristics required by the Service Instance(s).
- provides network characteristics which are required by a Service Instance.
- may also be shared across multiple Service Instances

#### (3) **Resources component** – it includes: *Physical, Logical & Virtual resources*

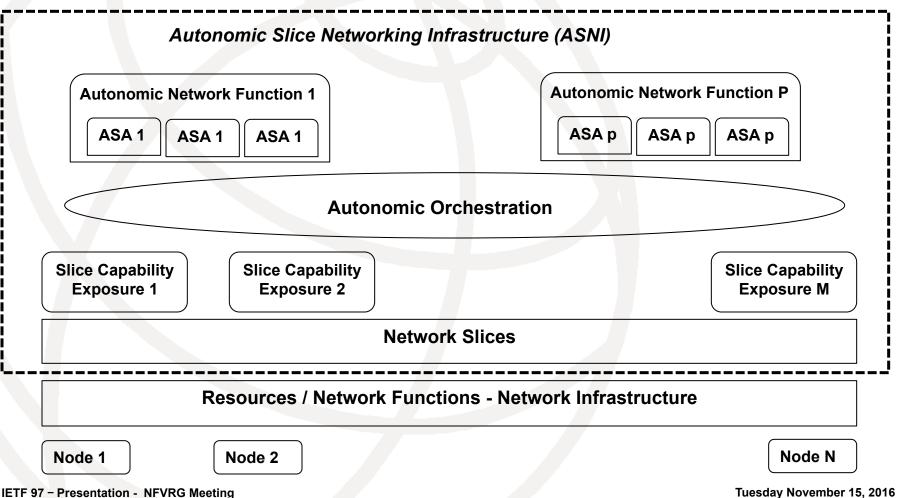
- Physical & Logical resources An independently manageable partition of a physical resource, which inherits the same characteristics as the physical resource and whose capability is bound to the capability of the physical resource. It is dedicated to a Network Function or shared between a set of Network Functions;
- Virtual resources An abstraction of a physical or logical resource, which may have different characteristics from that resource, and whose capability may not be bound to the capability of that resource.

### (4) Slice Capability exposure component

- allow 3rd parties to access via APIs information regarding services provided by the slice (e.g. connectivity information, QoS, mobility, autonomicity, etc.)
- allow to dynamically customize the network characteristics for different diverse use cases within the limits set of functions by the operator.
- it includes a description of the structure (and contained components) and configuration of the slice instance.

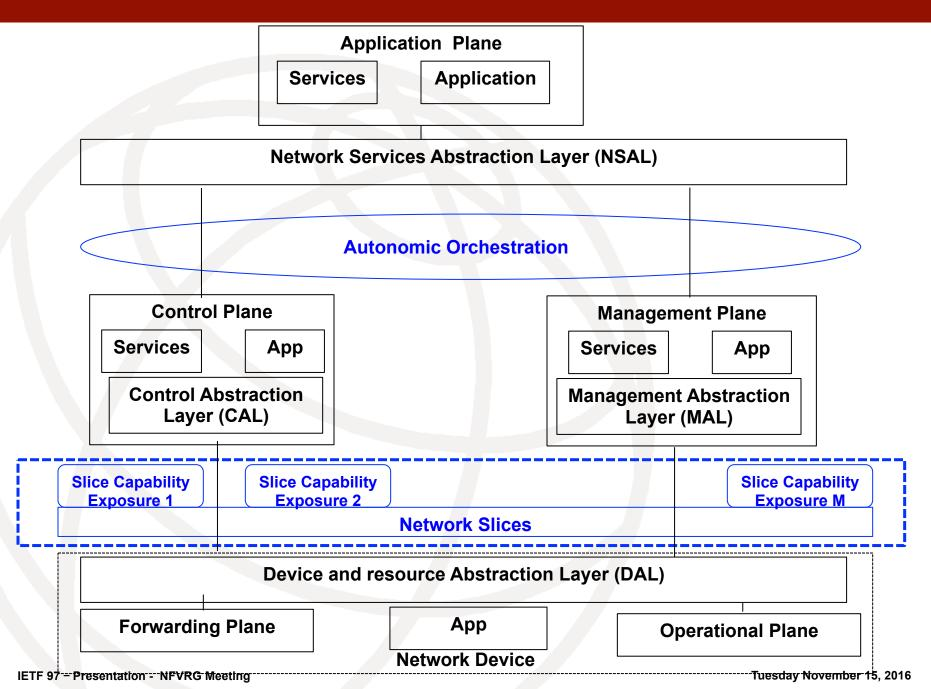
### Autonomic Slice Networking – Reference Model

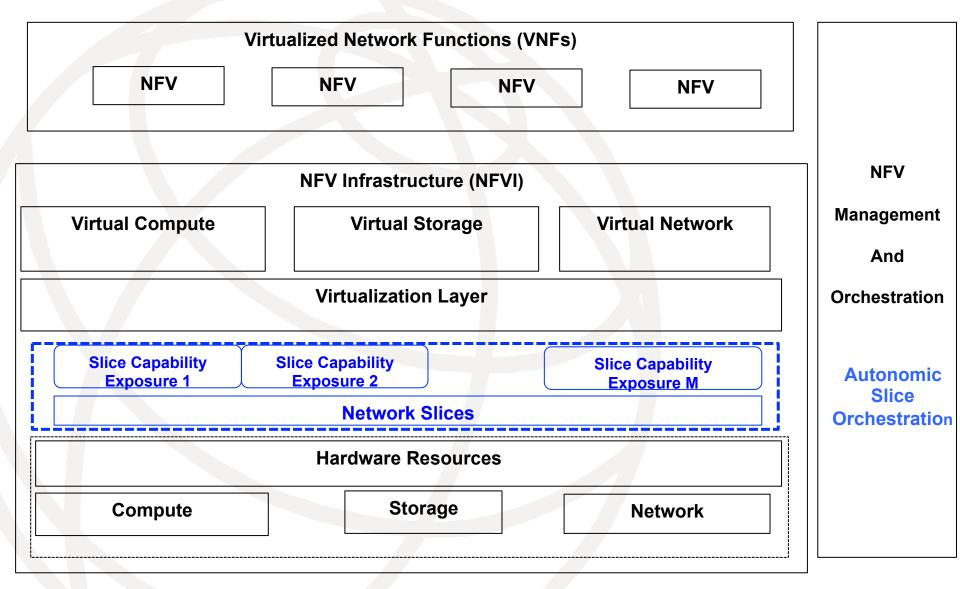
- "Autonomic Slice Networking Infrastructure" (ASNI) It consists of a number of autonomic nodes resources, which interact directly with each other. Those autonomic nodes resources provide a common set of capabilities across a network slices. The ASNI provides functions like naming, addressing, negotiation, synchronization, discovery and messaging.
- Autonomic network functions typically span several slices in the network. The atomic entities of an ٠ autonomic function are called the "Autonomic Service Agents" (ASA), which are instantiated on slices.



IETF 97 – Presentation - NFVRG Meeting

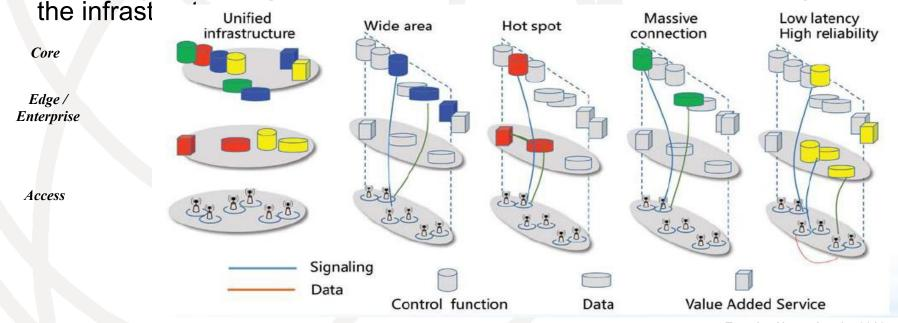
#### **Revisited SDN Layer Architecture (rfc7426) – Reference Model**





# **Advanced Network Slicing Work Items & Issues**

- Reference Models for Autonomic Slice Networking / Software Defined Slice Networking – Revisited SDN Layered Architecture / Slice Network Function Virtualization – Revisited NFV / Unified Model
- 2. Slice selection and Isolation: Identify and select the slice in device, access and core part
- 3. QoS Isolation design guarantee the end-to-end QoS of a slice
- 4. Describe shared non-sliced network parts
- 5. Slice Life cycle management including protection (i.e. providing related slice protection mechanisms so that events within one slice, such as congestion, do not have a negative impact on another slice)
- 6. Efficiency in slicing: realize diverse requirements without re-engineering



IETF 97 - Presentation - NFVRG Meeting

Tuesday November 15, 2016

- 7. Slice Templates: Design the slices to different scenarios; an appropriate slice template definition
- 8. Autonomic slice management (self-configuration, self-composition, selfmonitoring, self-optimisation, self-elasticity are carried as part of the slice protocols)
- Slice Stitching: Enablers for efficient stitch/composition/decomposition of slices vertically (service + management + control planes) and/or horizontally (between different domains of edge, access, core segments)
- 10. Service Mapping: Dynamic Mapping of Services to slices
- 11. Sharing Infrastructure: Enablers for sharing infrastructure safely and efficiently (Multi-tenant)
- 12. Four dimensional efficient isolation in Data/ Control/ Management/ Service planes
- Global optimisation Network resources automatic acquisition, global resource view formed; Network Slice deployed based on global resource; Mapping algorithms
- 14. **E2E orchestration** of slices (Autonomic or through SDN principles)
- 15. Infrastructure openness to use fully controlled network slices (Service openness enable program services with north API

# **Summary & Concluding Remarks**

- Autonomic Slice Networking would considerably transform the networking perspective and enhance Internet architecture by
  - abstracting,
  - isolating,
  - orchestrating,
  - separating logical network behaviours from the underlying physical network resources.
  - dynamic management of network resources by managing resource-relevant slice configuration; simplification and reduction of operations expenditures
  - Support for rapid service provisioning
- Autonomic Slice Networking is introduced to IETF97 (ANIMA, SDNRG, NMRG, NFV...)
- Initial draft <draft-galis-anima-autonomic-slice-networking-01>
- Invitation to participate in the Autonomic Slice Networking related drafts
  - reference models,
  - control plane,
  - management plane,
  - signaling protocol,
  - control loops,
  - terms and concepts