RATS/EAT Verification Key Identification

Laurence Lundblade

October 2020

Verifier Trust in the Attester

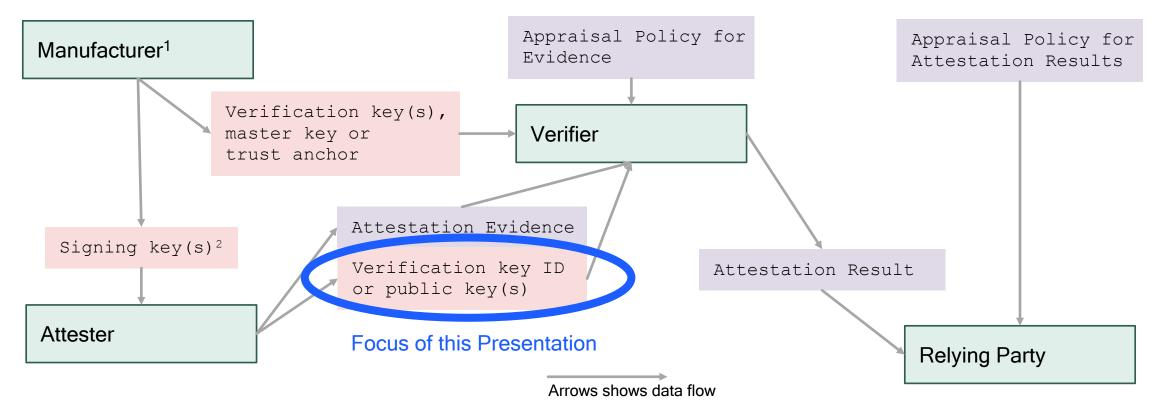
Cryptography (signing) is the only way an Attester can prove itself trustworthy to a Verifier

Manufacturer must set up key material such that:

- The Attester signs a nonce, evidence and such
- The Verifier verifies it

Notes:

- The Manufacturer could be the actual device maker, an OS vendor, a trusted 3rd party, other or any combination of these.
- There are several ways the signing keys may be established in the Attester. For example, a key pair may be generated in the Attester and the public key exported. This step is symbolic of the establishment of key material in the Attester with corresponding key material at the Manufacturer



Taxonomy of Verifier/Manufacturer Use of Keys

	Public key(s) Requires: authenticity	Symmetric Key(s) Requires authenticity, confidentiality	Verification Service Requires: authenticity
Infrequent Transfer	 TRUST_ANCHOR Trust Anchor sent Per-device key is in Attestation Evidence Trust Anchor used to verify per-device keys PUB_KEY_DATABASE Manufacturer sends entire database of public keys A million-key database for a million devices Look up by key ID 	 MASTER_SYMMETRIC_KEY Manufacturer sends a master symmetric key to Verifier Verifier uses a KDF to derive individual device key SYMMETRIC_KEY_DATABASE Manufacturer sends an entire database of symmetric keys to Verifier A million-key database for a million devices Look up by key ID 	NOT POSSIBLE
Per-Verification	 PUB_KEY_LOOKUP Manufacturer maintains key database Verifier sends key ID to Manufacturer Manufacturer responds with public verification key for particular device 	 SYMMETRIC_KEY_LOOKUP Manufacturer maintains key database Verifier sends key ID to Manufacturer Manufacturer responds with symmetric verification key for particular device 	 VERIFICATION_SERVICE Keys are only at the Manufacturer Verifier sends hash of to-be- verified bytes and key ID Manufacturer responds with yeah/nay

Verification Key ID Taxonomy

Proposal is to describe this in the EAT document

	Description	Size efficiency	COSE/CWT/EAT	System Using
Key ID	 Byte string with no internal structure Format of the key (COSE_KEY, DER-encoded) is determined otherwise 	Good - Small number of additional bytes	COSE kid header parameter	
URI	 Identifies where the verification key can be obtained via HTTP, HTTPS Content type of the data returned indicates the format of the key 	Good - Small number of additional bytes	draft-ietf-cose-x509 when key is X.509. Other when it is not?	
Based on Claims	 Individual Claim or combination of Claims identifies the key. The UEID is a particular candidate. The format of the key (COSE_KEY, DER-encoded) is determined otherwise Must decode payload before verification; makes decode/verification stack more complex; possible security issue of decoding unverified data 	Best - No additional bytes	N/A (ID is in the Claims)	ARM PSA
Verification Key in Attestation Evidence (A Key, not a Key ID)	 For public keys only Typically an X.509 certificate or equivalent such that the Verifier can chain it up to a trust anchor. May include intermediates between key and trust anchor. 	Worst - X.509 certs can be large. Simpler schemes might just need a single public key.	draft-ietf-cose-x509	FIDO Android Attestation TPM

LL's Endorsement Assumption

- A mostly static document or file describing characteristics of one Attester or a class of Attesters
 - Could be 1 million Endorsements for 1 million devices
 - Could be 1 single Endorsement or 1 million devices
- Often contains a public key or key chain that can be used to verify trust in the Attester
 - Key could be for a single Attester for class of Attesters (e.g., a trust anchor)
 - Alternatively, a symmetric key for use with HMAC
 - · Requires the endorsement be encrypted
- Often contains name-value attributes that describe characteristics of the Attester. Examples:
 - Implicit Claims like
 - Model and manufacturer
 - Level of security it offers: Hardware, TEE, Software...
 - Certifications
 - Reference values for comparison to Claims in Attestation Evidence

° ...

- · Often is signed by an authority like the manufacturer of the Attester
- Example Endorsements:
 - X.509 Certificate with extensions for the Attester attributes
 - A new CBOR/COSE-based format

Add an Endorsement ID to EAT?

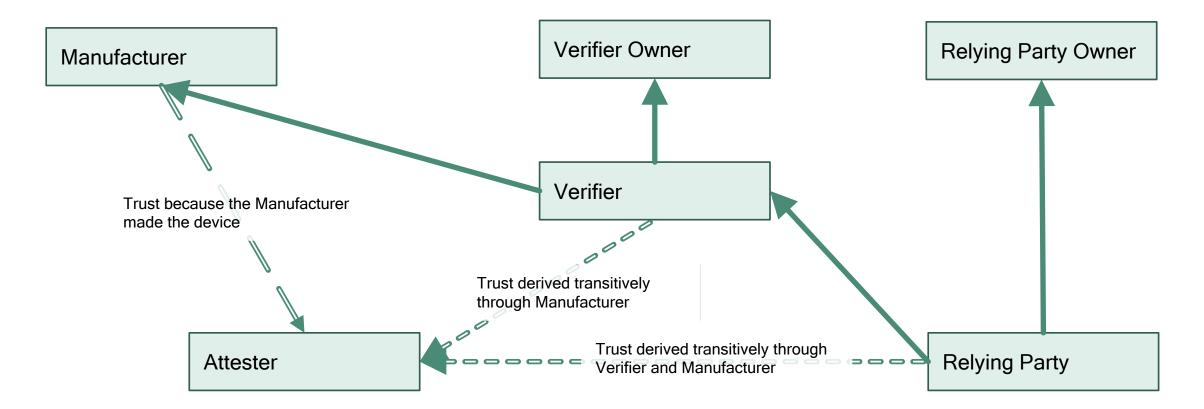
- COSE/CWT/EAT kid header parameter identifies only a key, not an Endorsement
- Propose adding an Endorsement ID and Endorsement URL to EAT
 - Replaces the EAT Origination claim (unused, poorly defined)
 - An alternative to key identification
 - Identifies the full Endorsement, not just the key
- Propose Endorsement ID and URL be COSE header parameters
 - Similar to draft-ietf-cose-x509 and provides:
 - Option to include the full Endorsement and chain up to a root
 - Option to reference by a hash of the Endorsement
 - · Option for a URL from which to fetch Endorsement
 - Endorsements rather than certificates
 - · Verify knows to look inside for implicit claims
 - Allow use of X.509-format Endorsements AND other (future) Endorsement formats
 - · A future format would be encrypted to be able to carry symmetric keys for verification

Extra Slides

Primary Trust Flow

The primary point of Attestation is for the Relying Party to trust the Attester / Manufacturer

If trust on any of these links fails, attestation fails and the Relying Party doesn't get what it is promised



Trusted

Trusting

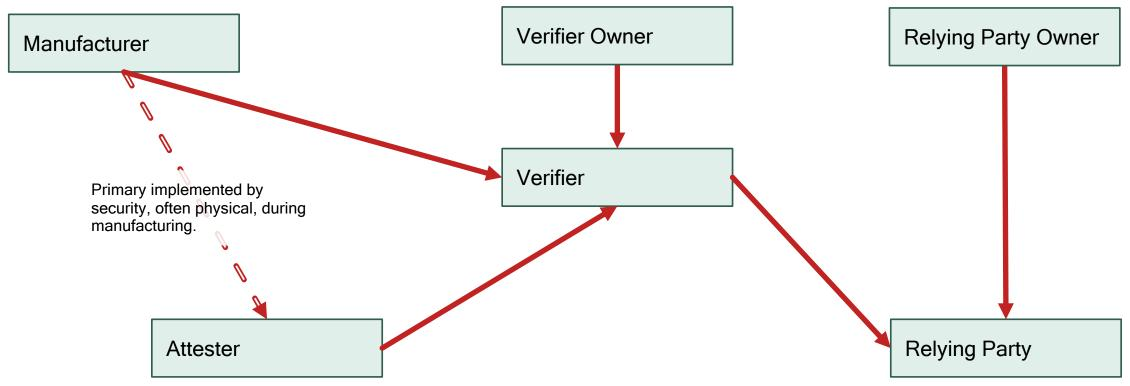
Secondary Trust Flow

Is about confidentiality and PII

If these links fail, the attacker gets PII about the user or information useful to attack the device

Authenticate target of the arrow and encrypting

In simple scenarios where there is no PII and no information useful for attack, this is optional



Trusted

Trusting

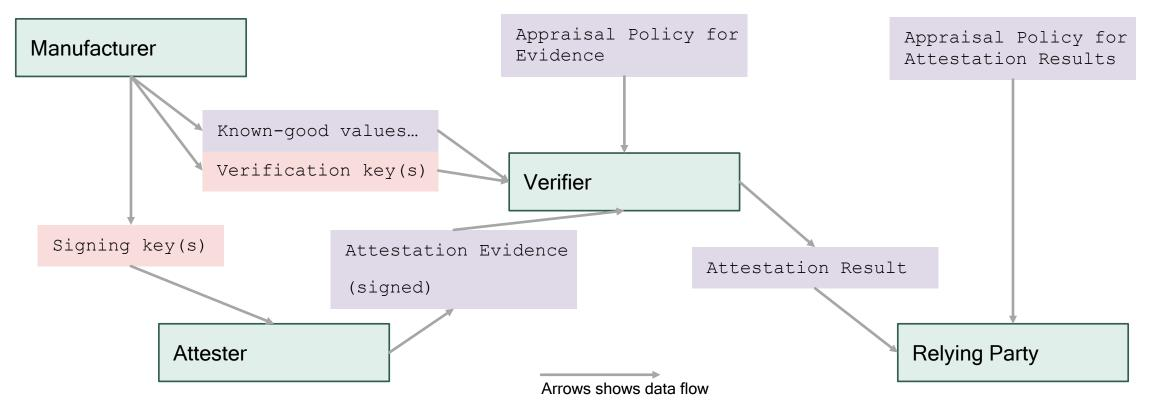
Verifier Trust in the Attester

Cryptography (signing) is the only way an Attester can prove itself trustworthy to a Verifier

Manufacturer must set up key material such that:

- The Attester signs a nonce, evidence and such
- The Verifier verifies it

Note: The Manufacturer could be the actual device maker, an OS vendor, a trusted 3rd party, other or any combination of these.



Taxonomy of Verifier/Manufacturer Use of Keys

